Technology Education Key Learning Area

Information and Communication Technology

Curriculum and Assessment Guide (Secondary 4-6)

Jointly prepared by the Curriculum Development Council and the Hong Kong Examinations and Assessment Authority

Published for use in schools by the Education Bureau HKSARG 2021
Effective from Secondary 4 in the 2022/23 school year

Contents

				Page
Preamble				i
Acronym				iii
Chapter 1	Intro	duction		1
	1.1	Backg	round	1
	1.2	Ration	ale	2
	1.3	Curric	ulum Aims	3
	1.4	Interfa	ce with the Junior Secondary Curriculum and	3
		Post-s	econdary Pathways	
	1.5	Cross-	Curricular Links	4
Chapter 2	Curr	iculum 1	Framework	5
	2.1	Design	n Principles	5
	2.2	Learni	ng Targets	5
	2.3	Curric	ulum Structure and Organisation	6
		2.3.1	The Compulsory Part	11
		2.3.2	The Elective Part	37
Chapter 3	Curr	iculum 1	Planning	53
	3.1	Guidin	ng Principles	53
	3.2	Progre	ssion	54
	3.3	Curric	ulum Planning Strategies	61
		3.3.1	For Students of Different Abilities and Inclinations	61
		3.3.2	Making Student Learning More Meaningful	62
	3.4	Curric	ulum Management	63
		3.4.1	Areas of Work	63
		3.4.2	Roles of Different School Personnel	64
Chapter 4	Lear	rning an	d Teaching	67
	4.1	Guidin	ng Principles	67
	4.2	Teache	er and Student Roles	68
	4.3	Appro	aches and Strategies	69
		4.3.1	Acquisition of Content Knowledge	70
		4.3.2	Development of Generic Skills	70
		4.3.3	Development of Positive Values and Attitudes	72
		4.3.4	Choosing Appropriate Strategies	72
		4.3.5	Teaching for Understanding	77

		4.3.6	Learning Outside Classroom	78
	4.4	Interac	_	78
	4.5	Cateri	ng for Learner Diversity	80
		4.5.1	Different Strategies	80
		4.5.2	Different Learning Styles	80
		4.5.3		80
	4.6	Buildi	ng a Learning Community	82
		4.6.1	Co-construction in a Learning Community	82
		4.6.2	Developing Student Potential in a Learning	82
			Community	
Chapter 5	Asse	essment		85
	5.1	The R	oles of Assessment	85
	5.2	Forma	tive and Summative Assessment	85
	5.3	Assess	sment Objectives	86
	5.4	Intern	al Assessment	87
		5.4.1	Guiding Principles	87
		5.4.2	Internal Assessment Practices	88
	5.5	Public	Assessment	90
		5.5.1	Guiding Principles	90
		5.5.2	Assessment Design	91
		5.5.3	Public Examinations	91
		5.5.4	School-based Assessment	91
		5.5.5	Standards and Reporting of Results	93
Chapter 6	Lear	rning ar	nd Teaching Resources	95
	6.1	Purpo	se and Function of Learning and Teaching Resources	95
	6.2	Guidii	ng Principles	95
	6.3	Types	of Resources	95
		6.3.1	Textbooks	96
		6.3.2	Reference Materials	96
		6.3.3	The Internet and Technology	96
		6.3.4	Community Resources	98
	6.4	Flexib	le Use of Learning and Teaching Resources	100
	6.5	Resou	rce Management	100
		6.5.1	Developing a School-based Resource Bank	100
		6.5.2	Sharing Resources	101
		6.5.3	Accessing Resources	101
		6.5.4	Inventories of Computer Equipment	101
	6.6	Fundi		101

Appendices			103
	1	An Elaborated Version of Example 3 in Chapter 4 -	103
		Integration of Generic Skills	
	2	An Elaborated Version of Example 7 in Chapter 4 -	104
		the Use of Multiple Teaching Strategies	
	3	Programming Languages Used in Public Examination	105
	4	References and Websites for Learning and Teaching	106
Glossary			109
References			113

Membership of the CDC-HKEAA Committee on Information and Communication Technology (Senior Secondary)

(Blank Page)

Preamble

The Education and Manpower Bureau (EMB, now renamed Education Bureau (EDB)) stated in its report¹ in 2005 that the implementation of a three-year senior secondary academic structure would commence at Secondary 4 in September 2009. The senior secondary academic structure is supported by a flexible, coherent and diversified senior secondary curriculum aimed at catering for students' varied interests, needs and abilities. This Curriculum and Assessment (C&A) Guide is one of the series of documents prepared for the senior secondary curriculum. It is based on the goals of senior secondary education and on other official documents related to the curriculum and assessment reform since 2000, including the Basic Education Curriculum Guide (Primary 1 - 6) (CDC, 2017) and the Secondary Education Curriculum Guide (CDC, 2017). To gain a full understanding of the connection between education at the senior secondary level and other key stages, and how effective learning, teaching and assessment can be achieved, it is strongly recommended that reference should be made to all related documents.

This C&A Guide is designed to provide the rationale and aims of the subject curriculum, followed by chapters on the curriculum framework, curriculum planning, pedagogy, assessment and use of learning and teaching resources. One key concept underlying the senior secondary curriculum is that curriculum, pedagogy and assessment should be well aligned. While learning and teaching strategies form an integral part of the curriculum and are conducive to promoting learning to learn and whole-person development, assessment should also be recognised not only as a means to gauge performance but also to improve learning. To understand the interplay between these three key components, all chapters in the C&A Guide should be read in a holistic manner.

The C&A Guide was jointly prepared by the Curriculum Development Council (CDC) and the Hong Kong Examinations and Assessment Authority (HKEAA) in 2007. The first updating was made in January 2014 to align with the short-term recommendations made on the senior secondary curriculum and assessment resulting from the New Academic Structure (NAS) review so that students and teachers could benefit at the earliest possible instance. This updating is made to align with the medium-term recommendations of the NAS review made on curriculum and assessment. The second updating was made in December 2019 in response to the trends of technology curriculum. The CDC is an advisory body that gives recommendations to the HKSAR Government on all matters relating to curriculum development for the school system from kindergarten to senior secondary level. Its membership includes heads of schools, practising teachers, parents, employers, academics from tertiary institutions, professionals from related fields/bodies, representatives from the HKEAA and the Vocational Training Council (VTC), as well as officers from the EDB. The HKEAA is an independent statutory body responsible for the conduct of public assessment, including the assessment for the Hong Kong Diploma of Secondary Education (HKDSE). Its governing council includes members drawn from the school sector, tertiary institutions and government bodies, as well as professionals and members of the business community.

¹ The report is The New Academic Structure for Senior Secondary Education and Higher Education – Action Plan for Investing in the Future of Hong Kong.

The C&A Guide is recommended by the EDB for use in secondary schools. The subject curriculum forms the basis of the assessment designed and administered by the HKEAA. In this connection, the HKEAA will issue a handbook to provide information on the rules and regulations of the HKDSE Examination as well as the structure and format of public assessment for each subject.

The CDC and HKEAA will keep the subject curriculum under constant review and evaluation in the light of classroom experiences, students' performance in the public assessment, and the changing needs of students and society. All comments and suggestions on this C&A Guide may be sent to:

Chief Curriculum Development Officer (Technology Education)
Curriculum Development Institute
Education Bureau
Room W101, 1/F, West Block
Education Bureau Kowloon Tong Education Services Centre
19 Suffolk Road
Kowloon Tong, Hong Kong

Fax: 2768 8664

E-mail: teched@edb.gov.hk

Acronym

C&A Curriculum and Assessment

CDC Curriculum Development Council

EDB Education Bureau

EMB Education and Manpower Bureau

HKDSE Hong Kong Diploma of Secondary Education

HKEAA Hong Kong Examinations and Assessment Authority

HKSAR Hong Kong Special Administrative Region

ICT Information and Communication Technology

IT Information Technology

KLA Key Learning Area

S1/2/3/4/5/6 Secondary 1/2/3/4/5/6

SBA School-based Assessment

SECG Secondary Education Curriculum Guide

(Blank Page)

Chapter 1 Introduction

This chapter provides the background, rationale and aims of Information and Communication Technology (ICT) as an elective subject in the three-year senior secondary curriculum, and highlights how it articulates with the junior secondary curriculum, post-secondary education, and future career pathways.

1.1 Background

Technology Education (TE) in the Hong Kong school curriculum focuses on how human beings solve their daily problems and how the processes involved can be replicated and transferred to solve new problems. It is an essential area of study for all students in Hong Kong.

In the 21st century, technology has become an integral part of our life. Citizens of today require much more than a basic ability to read, write, and do simple mathematics. To live in the modern world, we must understand how technology affects us. In this regard, we must be equipped to use technology effectively and flexibly to solve daily problems with positive attitude at home, in the community, and around the world; and to create new solutions, products, and services for the well-being of humankind.

By studying the related subjects developed in TE Key Learning Area (KLA), our students will be better prepared to meet the uncertainties and challenges of the future with regard to social, economic, ecological, scientific and technological changes, both locally and globally. Their studies in this area will help them to lead a healthy lifestyle in adulthood and to contribute to building a caring and harmonious society.

Building on the strengths of the existing TE curriculum and catering for social, economic and technological development, ICT is one of the five elective subjects developed under TE KLA in the senior secondary curriculum.

In order to promote the educational aims of lifelong learning and whole-person development, the Curriculum Development Council has published the final report on its Holistic Review of the School Curriculum Learning to Learn – The Way Forward in Curriculum Development in 2001 as well as the Senior Education Curriculum Guide and Technology Education Key Learning Area Curriculum Guide (Primary 1–Secondary 6) in 2017, which outlined the overall direction for both education and curriculum development in Hong Kong. The key recommendations made in the above documents have been incorporated in the Senior Secondary Information and Communication Technology Curriculum and Assessment Guide (CDC, 2007) (with updates in January 2021).

1.2 Rationale

ICT is the technology required for information processing, i.e. for the creation, manipulation, storage, retrieval and communication of information. They are of immense value in a world in which there is an "information explosion", and where knowledge is complex, ever-changing and cross-disciplinary in nature.

Many of the skills of ICT are important aspects of Information Literacy, which relates to the ability to select, organise, analyse and use information effectively. Quick and effective access to information is regarded as essential for everyone in contemporary society; and the ability to construct knowledge from the information gathered has become crucial in Hong Kong's knowledge-based society. Citizens in the 21st century need to understand and be able to use ICT in order to function efficiently in modern society. To maintain the competitiveness of Hong Kong in the world economy, we need to develop interest and nurture talent in our students in this area.

The importance of ICT does not lie in the technology as such, but in its enabling function for access to knowledge and for communication with others. Rapid advances in ICT have continued to drive economic change, restructure businesses, affect education and employment, and contribute significantly to growth and wealth creation.

The senior secondary ICT curriculum should prove especially relevant to students since it will equip them with the knowledge, skills and attitudes necessary to address rapid change. It should also be a means to develop students' intellectual capacity and lifelong learning skills.

The senior secondary ICT curriculum provides students with knowledge, practical skills and an understanding of the processes involved in problem-solving using technology. It encompasses problem identification, solution and design, and the applications of ICT knowledge and skills in these processes.

The senior secondary ICT curriculum relates to many aspects of modern life and to diverse fields of study within and beyond senior secondary education. Students will be exposed to a variety of intellectual challenges involving problem-solving, communication and a range of associated practical skills and concepts. Studying this course will contribute significantly to the education of students by providing pathways into the workforce or preparing them for further studies in ICT-related fields. The course also provides opportunities for the development of key generic skills such as critical thinking, communication, creativity and problem-solving, in contexts that derive naturally from the learning objectives, outcomes and experiences.

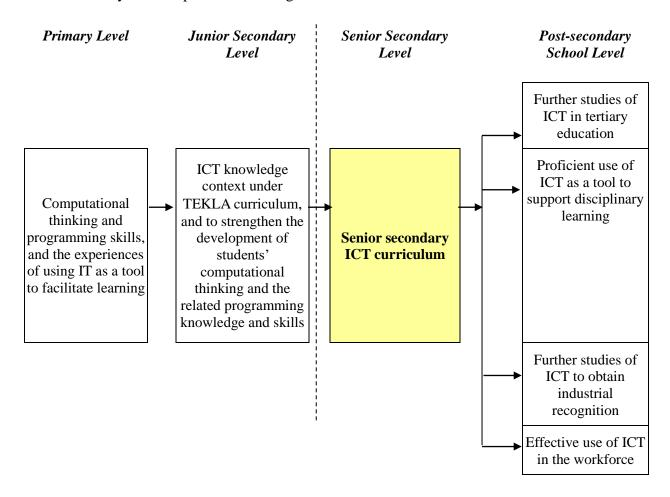
1.3 Curriculum Aims

The senior secondary ICT curriculum aims to

- provide students with a body of essential knowledge, concepts and applications of information, communication and computer systems;
- equip students with problem-solving and communication skills, and encourage them to think critically and creatively;
- develop students into competent, effective, discriminating, ethical and confident users of ICT, so as to support their lifelong learning; and
- provide students with opportunities to appreciate the impact of ICT on our knowledge-based society, so as to nurture in them positive values and attitudes towards this area.

1.4 Interface with the Junior Secondary Curriculum and Post-secondary Pathways

The linkage of the curriculum with students' various ICT learning experiences at school levels and beyond is depicted in the diagram below:



Information and Communication Technology (ICT) Knowledge Context under TEKLA curriculum at Key Stage 3

Figure 1.1 The continuum of learning for students in ICT

1.5 Cross-Curricular Links

One of the learning goals in the senior secondary curriculum is to ensure that students can apply IT skills to learning across all KLAs. In planning the senior secondary ICT curriculum, schools should ensure that they will provide students with rich learning experiences to enable them to learn to use ICT effectively, develop generic skills, and connect this curriculum with learning elements in other KLAs. The following examples illustrate some activities that may enhance students' learning in ICT and other KLAs:

Key Learning Area	Examples of Activities
Mathematics Education	• Use GeoGebra to learn geometric theories of circles.
Personal, Social and Humanities Education	• Use Geographic Information System to learn advanced map reading skills.
Science Education	Use data-loggers to carry out data-logging experiments on Neutralization of Acids and Alkalis, then use computers to analyse the experimental results.
Arts Education	• Produce music materials with consideration to intellectual property right of songs and music on the net.
Physical Education	 Propose appropriate physical exercises when using computers to reduce injuries arising from Repetitive Strain Injuries (RSI).

Chapter 2 Curriculum Framework

The curriculum framework for ICT embodies the key knowledge, skills, values and attitudes that students are to develop at senior secondary level. It forms the basis on which schools and teachers plan their school-based curriculum, and design appropriate learning, teaching and assessment activities.

2.1 Design Principles

The design of the senior secondary ICT curriculum is founded on the following principles, which are in line with those recommended in the *Technology Education Key Learning Area Curriculum Guide (Primary 1 - Secondary 6) (CDC, 2017).* The design:

- Builds on prior knowledge, experiences, skills and positive values and attitudes that students have acquired through the ICT knowledge context under TEKLA curriculum and/or school-based curricula related to computer and IT in basic education;
- Achieves a balance between breath and depth in ICT learning to facilitate students' further studies and career development;
- Emphasises the significance of both theoretical and applied learning through the use of common applications of ICT in daily life;
- Achieves a balance between essential learning and a diversified curriculum by introducing Compulsory and Elective Parts to cater for students' varied needs, interests and abilities;
- Promotes independent learning through developing students' skills in learning how to learn:
- Ensures a close alignment between curriculum, pedagogy and assessment;
- Provides suggestions for progression across the three years of the course;
- Provides articulation to a range of pathways leading to further studies and to work in different ICT-related fields;
- Fosters coherence between ICT and other KLAs through sample activities that encourage cross-curricular collaboration; and
- Takes into account the feasibility of curriculum implementation in the local education context.

2.2 Learning Objectives and Outcomes

During the three-year senior secondary ICT curriculum, students work towards the following learning targets in the categories of "Knowledge and Understanding", "Skills" and "Values and Attitudes".

Knowledge and Understanding

- Develop knowledge and understanding of the range and organisation of computer systems, and the interrelationships between hardware, software and data; and
- Realise the social, ethical and legal issues pertaining to the use of ICT.

Skills

- Use a range of applications software effectively, ethically and with discrimination to support information processing and problem-solving; and
- Demonstrate an understanding of methods for analysing problems, and planning and implementing solutions using ICT.

Values and Attitudes

- Appreciate how information literacy and the sharing of knowledge using ICT influence decision-making and shape our society; and
- Develop responsible and positive attitudes towards the use of ICT.

2.3 Curriculum Structure and Organisation

The senior secondary ICT curriculum is based on the S4–5 Computer and Information Technology curriculum introduced in 2003, and the revision of the two sixth form computer curricula – Advanced-level Computer Studies and Advanced Supplementary-level Computer Applications – in 2005. It is a three-year course targeted at students with IT skills at Level 3 stated in *Information Technology Learning Targets*, or S3 Computer Literacy level (Education Department, 2000).

The curriculum is organised into a Compulsory Part and an Elective Part, as shown in the diagram on page 7.

The Compulsory Part of the curriculum occupies 144 hours and spans approximately one and a half school years. It comprises a number of topics involving the fundamental principles in information and communication technologies and provides students with a solid foundation and broad area of study in ICT. The Compulsory Part consists of five modules, namely Information Processing, Computer System Fundamentals, Internet and Its Applications, Computational Thinking and Programming and Social Implications. The details of the topics and learning outcomes of the Compulsory Part are shown on pages 11–35.

The Elective Part takes up about 76 hours of curriculum time and spans about one school year. Three options, drawn from distinctive fields of computing and information science and their applications, are offered in the Elective Part. Based on their abilities, interests and needs, students are required to choose two specialised areas for in-depth study. The options in the Elective Part can be broadly categorised as those illustrating applications of computers in specific areas, and those intended for students who will pursue further studies in ICT as a discipline in tertiary education, but the two are not mutually exclusive. The options are *Databases*, *Web Application Development* and *Algorithm and Programming*. Details of the options are covered on pages 37–51.

Curriculum Framework of senior secondary ICT

The Compulsory Part (144 hours)						
A. Information Processing	(37 hours)	B. Computer System F	Gundamentals	(20 hours)		
C. Internet and its Applications	(31 hours)	D. Computational T. Programming	hinking and	(48 hours)		
E. Social Implications	(8 hours)				_	
		+			+	School-based Assessment (30 hours)
The Elective Part (76 hours) (Choose any two)						
A. Databases	Web Applic	B. ation Development	Algorithm a	C. nd Programming		

The recommended number of hours for each module and option are noted below:

Module / Option	No. of hours allocated
The Compulsory Part	144
A. Information Processing	37
a. Introduction to Information Processing	3
b. Data Organisation and Data Control	4
c. Data Representation	10
d. Data Manipulation and Analysis	20
3. Computer System Fundamentals	20
a. Basic Machine Organisation	14
b. System Software	6
C. Internet and its Applications	31
a. Networking and Internet Basics	9
b. Internet Services and Applications	5
c. Elementary Web Authoring	3
d. Threats and Security on the Internet	14
D. Computational Thinking and Programming	48
a. Problem-Formulation and Analysis	5
b. Algorithm Design	12
c. Program Development	20
d. Program Testing and Debugging	11
E. Social Implications	8
a. Technological Innovations	3
b. Health and Ethical Issues	3
c. Intellectual Property	2
с. тенесиин 1 төрөтү	2
The Elective Part (Choose any two only)	76
A. Databases	38
a. Relational Databases Concepts	6
b. SQL	18
c. Database Design Methodology	14
3. Web Application Development	38
a. Network Services and Implementation	14
b. Web Programming and Applications	24
o. Neo 1 rogramming and representations	2.
C. Algorithm and Programming	38
a. Programming	32
b. Applications of Programming in Real Life	6
o. Appaeations of Frogramming in New Life	Ü
School-based Assessment	30
Fotal Curriculum Time	250 hours ¹

_

¹ The lesson time for each elective subject is 250 hours (or 10% of the total allocation time) for planning purpose, and schools have the flexibility to allocate lesson time at their discretion in order to enhance learning and teaching effectiveness and cater for students' needs.

As always, the amount of time spent in learning and teaching is governed by a variety of factors, including whole-school curriculum planning, learners' abilities and needs, students' prior knowledge, teaching and assessment strategies, teaching styles and the number of subjects offered. Schools should exercise professional judgement and flexibility over time allocation to achieve specific curriculum aims and objectives as well as to suit students' specific needs and the school context.

Details of the curriculum are set out on pages 11–51. The order of the modules and options, however, is not fixed. The organisation of individual modules or options represents just one possible way of organising the curriculum content. Teachers may structure and design teaching schemes in their own way according to their school situation and student needs, interests and abilities.

The ICT curriculum presents the overall aims, major targets and content of the curriculum. For each module or option, the following information is also provided:

- The Introduction provides an overview of how the module or option is approached in the curriculum;
- Learning Objectives specify what students will learn in the module or option and to what extent/level they will be learnt;
- Topics are included within each module or option. They are numbered and sub-topics are included where necessary. A suggested time allocation for each topic is also given;
- Learning Outcomes embody the essential content of each learning topic in detail; and
- Remarks are written in small print, where appropriate, to serve three purposes. They
 - provide further information such as the depth and breadth of the learning elements;
 - alert teachers to the opportunities for fostering the most dominant generic skills associated with a particular topic/sub-topic; and
 - serve as teaching notes.

Each module or option is written with learning outcomes that use action verbs to indicate the thinking or practical skills that students should exhibit during the course of study:

Examples of action verbs	Students need to demonstrate
Be aware of, know, define, write, list, relate, recognise, state	The recall and understanding of specific terms or facts and simple concepts.
Discuss, describe, explain, identify, demonstrate, apply, convert	The application of declarative knowledge and practical skills in particular contexts.
Distinguish, analyse, compare, evaluate, organise, prepare, test	The analysis of materials or systems into their constituent parts and the recognition of relationships between parts.
Develop, plan, design, construct, process, integrate, implement	The synthesis of concepts and skills from different areas into a plan for solving a problem or reaching a conclusion, and the transfer of learnt concepts and skills to new scenarios / situations.

(Blank Page)

2.3.1 The Compulsory Part

The Compulsory Part comprises five modules:

A. Information Processing

Introduction

This module provides students with a fundamental understanding of what information systems and information processing entail, and how data are represented inside a computer. Students will learn that different software is used to process different types of data. They will be given practical tasks to process and present information. Built on the basic knowledge, understanding and skills of spreadsheet and database acquired by students in junior secondary. This will enhance students' personal productivity in their work or study, and enable them to apply their learning effectively to problem-solving and data analysis.

Learning Objectives

Students will learn about:

- information systems and processes in real-life contexts;
- the difference between information and data;
- how data are organised and represented inside a computer;
- manipulate and analyse data; and
- how advances in ICT foster the development of the Information Age and its impact on society.

The time allocation for the module is about 37 hours.

Details

This module comprises four topics: "Introduction to Information Processing", "Organisation and Data Control", "Data Representation" and "Data Manipulation and Analysis". Details of the four topics are summarised below:

	Торіс		Learning Outcomes	Remarks
a.	Introduction to Information Processing (3 hours)	•	Identify and examine the components of an information system.	The components include the purposes, data, processes, technologies and personnel.
		•	Distinguish between various information processes.	Information processes include data collection, organisation, analysis, storage, processing, transmission and presentation. Examples from daily life, both computer and non-computer-based processes, should be used to consolidate and enhance students' understanding of the activities involved.
		•	Realise the difference between data and information, and identify different types of data as text, number, image, audio and video. Define Information Age and discuss the importance of information literacy in a knowledge-based society.	How the development of technologies leads to the emergence of the Information Age, and how information can be flexibly and analytically converted into knowledge in modern society should be discussed.

	Торіс		Learning Outcomes	Remarks
b.	Data Organisation and Data Control (4 hours)	•	Identify data, records, fields, files and databases in the hierarchical organisation of data.	
		•	Explain how records can be organised, stored and retrieved. State the advantages, disadvantages and applications of the two types of file access: direct access and sequential access.	
		•	Discuss the needs of data control.	
		•	Describe how errors can be detected by using validation and parity checking, and prevented by verification and validation.	
c.	Data Representation (10 hours)	•	Distinguish between analog and digital data. State applications or situations where conversion of analog to digital data is required, or vice versa.	
		•	Explain why IT uses digital data	The relationship between the number of bits and number of patterns/combinations available should be mentioned (e.g. three bits can be used to represent eight colours).

Topic	Learning Outcomes	Remarks
	Convert integers from denary numbers to binary numbers or hexadecimal numbers, or vice versa.	Adopt two's complement for the representation of negative integers.
	Perform simple calculations (addition and subtraction only) on binary numbers and analyse overflow errors.	In understanding errors, minimum and maximum numbers an n-bit can hold (maximum 2 bytes) should be considered.
	• Know how characters are represented by using common international standards such as American Standard Code for Information Interchange (ASCII), the Big-5 code, the Guobiao (GB) code and the Unicode.	The relationship between the size of the character set and the representation should be explained. Recall of specific codes is not required.
	• Know briefly how different multimedia elements are digitised. Convert them into different file formats and compare them for storing the same data.	Common file formats such as bmp, png, jpg, wav, mp3, avi, mpeg4, txt, docx, odt and pdf.
d. Data Manipulation and Analysis (20 hours)	Describe and use basic features of spreadsheets to solve problems.	The use of cell references in formulas, and functions, together with mathematical, logical and relational operators should form part of the content.
	Demonstrate data manipulation techniques in spreadsheets.	This includes filtering, searching and sorting data using single or multiple criteria. The manipulation of data dynamically in multiple worksheets should also be introduced.

Торіс	Learning Outcomes	Remarks
	Apply spreadsheets as a data analysis tool by using a pivot table (and a pivot chart), and "what-if" scenarios.	Through task-based activities, apart from the basic features and functions (sum, sub-total and average) of a pivot table, students should be led to observe and analyse the interdependency of data by varying the fields in a pivot table. Together with charting, simulating real-life situations and "what-if" scenarios, students should learn to identify trends, to make informed judgments, and to produce meaningful predictions which are required as critical thinkers throughout their careers.
	 Apply the concepts of data organisation to create and maintain a simple database using a Database Management Systems (DBMS) tool. 	
	Create and use a form for data entry.	
	Practise data extraction and manipulation by querying a database and create reports.	This includes the selection, filtering and sorting of data using query in a single database table. Students should be able to trace and interpret simple Structured Query Language (SQL) statements. Though sophisticated reports are not required, they should create and format reports for intended users / audience.

(Blank Page)

B. Computer System Fundamentals

Introduction

This module provides students with a basic understanding of how the different components of a computer system work together to perform computational tasks. This includes the learning of the functional units of a computer, the system software, and the different modes of operation for different applications.

Learning Objectives

Students will learn about:

- the functions and properties of the major components of a computer system and how these components interact together to perform tasks;
- the functions and properties of major peripheral devices, and their uses in specific situations;
- the use of different utility programs in managing systems and files;
- the capabilities of different operating systems, and the basic concepts of a computer network and its applications; and
- different modes of operation.

The time allocation for the module is about 20 hours.

Details

This module comprises two topics: "Basic Machine Organisation" and "System Software". Details of the two topics are summarised below:

	Торіс		Learning Outcomes	Remarks
a.	Basic Machine Organisation (14 hours)	•	Explain the functions of hardware within a computer system, namely input and output devices, processing units, bus system and storage devices.	Processing units include central processing unit (CPU) and graphics processing unit (GPU).
		•	Explain the structure and functions of a CPU and its components.	Students should know how CPU is measured in terms of frequency. Units such as microsecond, nanosecond and picosecond should also be introduced.
		•	Outline the steps in the fetch-decode-execute cycle using a single processor, and describe the roles of and the interdependence among components, registers and buses in the machine cycle.	
		•	Describe the functions and characteristics of Random Access Memory (RAM), Read Only Memory (ROM) and memory cache. Realise the relationship among the size of the memory, the memory address, word length and the performance of the computer.	Students' understanding of main memory should be extended to the current technologies in RAM and ROM in terms of capacity and data access rate. The meanings of units such as terabytes, gigabytes, megabytes and kilobytes should be introduced. Also, the distinction between prefixes used in computer and the Système International (SI) notation should also be
				made (e.g. 1KB = 1024 Bytes, not 1000 Bytes).

Topic	Learning Outcomes	Remarks
	Describe the features, advantages, disadvantages and applications of the input and output devices. Select and justify the use of appropriate devices for collecting and displaying information in a given context.	Students should know the various hardware devices used for collecting and displaying different types of data such as image, audio, video and text. The technical details on how each device operates are not required.
	Describe the functional characteristics of storage devices in terms of random or sequential access, volatile or non-volatile, data transfer rate and storage capacity.	Examples of storage devices are magnetic disk, optical disk, flash memory, magnetic tape and network storage. In understanding the characteristics of storage devices, students should be made aware of the trend to faster and greater storage capacity but smaller physical size over time.
	 Outline the latest developments in computer systems including processor capabilities, primary memory technologies, secondary storage devices and data communications. 	Technical details are not required.
b. System Software (6 hours)	• Know the functions of system software and applications software, and the relationship between hardware, system software, applications software and users.	
	 Outline the basic functions of an operating system and describe some common operating systems, and their differences and applications. 	

Topic	Learning Outcomes	Remarks
	State the functions and needs of utility programs and driver programs.	Examples of the utilities are data compressors, virus checkers, file managers, defragmentation software and system monitoring software. Technical details of these programs are not required but demonstration or practice on their use should be given.
	 Distinguish the characteristics and applications of various modes of operation. 	Modes of operation to be considered are batch processing, real-time processing, parallel processing, distributed processing, and virtualisation.

C. Internet and its Applications

Introduction

This module is designed to acquaint students with Internet fundamentals. It encompasses the concepts of Internet access, services and applications of the Internet, and elementary web page design. Students will also be given the opportunity to critically analyse the reliability of the information retrieved from the Web and appreciate the impact of the Internet on various activities in society.

Learning Objectives

Students will learn about:

- how to connect to the Internet, and the hardware, software and Internet Service Provider (ISP) involved in accessing the Internet;
- the personal, social and commercial activities that are available on the Internet;
- how to participate in various Internet activities such as searching for information, sharing opinions, and exchanging messages and files;
- the technologies involved in transmitting and displaying multimedia elements on the Internet:
- the design and construction of simple web pages for an intended audience;
- the potential threats on the Internet and measures to reduce them; and
- the need to use ICT safely, sensibly, legally and ethically.

The time allocation for the module is about 31 hours.

Details

This module comprises four topics: "The Networking and Internet Basics", "Internet Services and Applications", "Elementary Web Authoring" and "Threats and Security on the Internet". Details of the four topics are summarised below:

	Торіс	Learning Outcomes	Remarks
a.	Networking and Internet Basics (9 hours)	Define and compare Local Area Network (LAN) and Wide Area Network (WAN).	
		• Know the formats and functions of IPv4 and IPv6.	Technical details are not required.
		Discuss the common services available in a networked environment.	Services include internal communications, conferencing and resources sharing.
		Explain the functions of the hardware required for a network.	This includes communication links (fibre optics, microwave, Unshielded Twisted Pair (UTP) cable, satellite, etc.), modem, network interface card, network connecting devices (switch and router, etc.).
			The common industry standards for wireless computer networks should be introduced to students. Relevant concepts including frequency, bandwidth, interference and roaming, etc. are required.
		Compare common methods for Internet access in terms of speed, cost, security and availability.	This includes connections in wireless and broadband etc.
		Understand the need for communications software and communication protocols.	This includes simple concepts of TCP/IP.

	Topic	Learning Outcomes	Remarks
		Describe how data is transmitted over the Internet and understand concepts of Uniform Resource Locator (URL), Domain Name System (DNS), Hypertext Transfer Protocol (HTTP) and Hypertext Transfer Protocol Secure (HTTPS).	
b.	Internet Services and Applications (5 hours)	Formulate an effective strategy for searching for specific information on the Web by using search-engines, and critically analyse the sources of information.	
		Identify various graphics, audio, video file formats suitable for web pages. Use plug-ins and players for the multimedia elements found on the Internet.	
		Apply various services such as file transfer, remote logon, online chat, discussion forum and email on the Internet.	
		Describe the concepts of streaming technology and its applications in voice mail, videoconferencing, and webcasting etc. on the Internet.	Technical details of streaming technology are not required.

	Торіс		Learning Outcomes	Remarks
		•	Value the significance of the development and expansion of the Internet for various activities in society.	Appreciation of the use of Internet applications for the improvement of human life should be fostered among students. For instance, smart city can be achieved with Internet of things (IoT) and cloud services.
c.	Elementary Web Authoring (3 hours)	•	Recognise the basic constructs of Hypertext Markup Language (HTML) which is a means to address cross-platform issues.	
		•	Discuss the organisation of web pages for an intended audience and upload them onto the World Wide Web.	The organisation of information in the web pages includes ease of navigation, appropriate placement of links, tables, frames and multimedia elements, colour combinations, background design, font size and style, for an intended audience.
				Students are not required to memorise HTML codes.
d.	Threats and Security on the Internet (14 hours)	•	Describe the potential risks caused by the common network security threats.	The threats include virus, worm and Trojan programs, spyware, ransomware, unauthorised access, interception, intrusion via dynamic web pages and Denial of Service (DoS) attack, etc.

Topic	Learning Outcomes	Remarks
	Propose effective measures to improve network security.	The measures include browser setting, anti-virus software, authentication, access and user right control, firewall, wireless security protocol such as WPA, and Virtual Private Network (VPN), etc.
	Discuss the possible privacy threats on the Internet, and suggest ways to maintain privacy.	Supported by crimes reported in the news, violation of the secrecy of data as a result of eavesdropping, hacking, phishing, spamming and junk mails etc. should all be considered and discussed with students.
		The ways to maintain privacy, such as anonymity and passwords, should be stressed.
		Teachers can quote some of the legal consequences related to unauthorised access to computers.
	Be aware of information encryption technologies so as to prevent eavesdropping and interception.	This includes the basic concepts of data encryption, public and private key encryption systems (e.g. Hong Kong Public Key Infrastructure (PKI)), and the relationship between the size of the key used and the degree of security.

Topic	Learning Outcomes	Remarks
	Explain authentication and authorisation as a means to control access of information on the Internet.	Basic concepts include the authentication methods for individuals, types of tokens used in authentication processes, and the procedures of authenticating a digitally signed document by obtaining a digital certificate of the signed body.
	Know about security used in electronic transactions.	The concepts of Secure Sockets Layer (SSL) in secured transmission in e-commerce should be introduced.
		Other security measures in online transaction such as smart cards, security tokens, digital certificates and mobile Short Message Service (SMS) should also be introduced.
	Be aware of the latest developments in security measures.	

D. Computational Thinking and Programming

Introduction

Computational Thinking (CT) is an approach to solving problems in a way that can be implemented with a computer. Students become tool builders instead of tool users through a set of concepts such as abstraction, algorithm and automation. This module is designed to teach students how to go through a systematic process of thinking when solving problem (abstraction), formulating steps for solutions (algorithmic thinking) and writing computer program (programming/coding) to produce the solution.

Learning Objectives

Students will learn about:

- the systematic approach to problem-solving;
- the application of concepts of systematic problem-solving to real-life problems;
- the use of pseudocode and/or a program flowchart to represent the algorithm;
- creative design and development of computer programs;
- how to identify the objectives of an algorithm, trace the logical flow and examine values of variables during execution; and
- various ways of solving the same problem, and the differences between them.

The time allocation for the module is about 48 hours.

Details

This module comprises four topics: "Problem-Formulation and Analysis", "Algorithm Design", "Program Development" and "Program Testing and Debugging". Details of the four topics are summarised below:

	Торіс		Learning Outcomes	Remarks
a.	Problem-Formulation and Analysis (5 hours)	•	Define a problem and its scope.	
		•	Analyse a problem by identifying required inputs and outputs as well as stating the processes required.	 Examples: Calculate interest on mortgages and list the instalments Find the Body Mass Index (BMI) to monitor healthy weight Program a robot to detect and trace lines
		•	Solve a problem by decomposing them into smaller and manageable sub-problem.	The sub-problems, for instance, may represent the input, process and output of the solution to the problem.
		•	Identify common elements across similar problems.	 Example: Identify the patterns of methods for sorting the height of a group of students in ascending order and then modify the methods to sort the weight of a group of students in descending order. Identify the patterns of methods for programming a robot to move in a square and then modify the programs to let the robot move in other polygons.

	Topic		Learning Outcomes	Remarks
b.	Algorithm Design (12 hours)	•	Perform a dry run of a set of steps to determine its purpose and/or output.	
		•	Define algorithm. Use pseudocode and program flowchart as methods for representing algorithms.	
		•	Outline and discuss the input and output requirements of a problem, and design an appropriate user interface.	
		•	Recognise the uses and nature of simple data types and data structures in solving a problem.	Simple data types are restricted to integer, real, character and Boolean while simple data structures are limited to string and one-dimensional array. Boolean logic (AND, OR, NOT) and truth tables should be introduced.
		•	Select appropriate data types for the solution to a particular problem and discuss the merit of the chosen types.	
		•	Design and construct standard algorithms involving basic control structures.	The control structures are sequence, selection (binary and multi-way) and iteration.

Topic	Learning Outcomes	Remarks
	 Create and examine algorithms such as to load and print an array, and to add or delete an item from an array. 	
	 Produce a trace table to show values of variables at each stage in a set of steps. 	
	 Locate logic error in an algorithm and correct it. 	
	 Modify an algorithm for changes in task specification. 	
	 Describe the advantages of modularity in designing computer solutions. 	When designing a solution to a complex problem, students should be encouraged habitually to use the modular approach to structure the algorithm.
c. Program Development (20 hours)	 Understand and use variables, constants, and simple lists (one-dimensional array) in different problem contexts. 	

Topic	Learning Outcomes	Remarks
	• Use operators, expressions, assignment statements, input and output statements.	Examples of arithmetic operators include addition, subtraction, multiplication, division, and modulus.
		Examples of relational operators include equal to, not equal to, greater than, greater than or equal to, less than and less than or equal to.
		Examples of Boolean expression include AND, OR and NOT.
	• Understand and use sequence, selection and iteration (nested loop is not required) constructs to create a program	
	Produce a programming solution for a given problem.	 Examples: Find the minimum, maximum and average values in a list Search for an item in a list and report the result of the search Find the length of a string of characters Extract required characters from a string of characters Count the number of items, which meet specified criteria in a list Check if the values in a list are in order Use of mathematical formulas

	Торіс		Learning Outcomes	Remarks
d.	Program Testing and Debugging (11 hours)	•	Apply data validation check to design appropriate test data.	Students need to identify boundary cases.
		•	Understand and describe types of program errors: syntax, logic and run-time; explain why they occur and debug them.	
		•	Compare different solutions to the same problem.	Comparison of the steps of operation and resource usage of different programs to solve the same problem should be encouraged.

E. Social Implications

Introduction

This module provides students with an understanding, and ethical analysis, of various issues arising from the use of ICT. These issues have economic, legal, social, ethical and security consequences. Students should be given experience in discussing and debating these issues to develop the analytical and interpretive skills required to construct their own normative practices in the use of ICT. This module encourages students to act in a socially responsible, ethical and legal way in using the technologies throughout their studies, careers and other areas of their lives.

Although these issues are introduced specifically in this module, they should also be re-considered and re-addressed in various other parts of the course as a means to strengthen students' awareness of them.

Learning Objectives

Students will learn about:

- basic concepts of technological innovations;
- equity issues relating to access to ICT;
- ethical considerations on the use of ICT;
- health hazards and preventive measures in using ICT; and
- major issues regarding intellectual property and privacy.

The time allocation for the module is about 8 hours.

Details

This module comprises three topics: "Technological Innovations", "Health and Ethical Issues" and "Intellectual Property". Details of the three topics are summarised below:

	Торіс		Learning Outcomes	Remarks
a.	Technological Innovations (3 hours)	•	Understand the basic concepts of technological innovations and its applications.	Examples include pattern recognition through artificial intelligence (AI) and data science, 3D printing technologies, augmented reality (AR) and virtual reality (VR). Students should have practical experience with these technologies.
b.	Health and Ethical Issues (3 hours)	•	Identify health hazards associated with the use of ICT, and propose good ergonomic practices when using them.	In ergonomics, consideration includes the reduction of injuries which arise from repetitive strain injury (RSI), the suitable design and placement of the furniture, the design of the software (with user-friendliness features such as ease of use and a consistent user interface) and work environment.
		•	Realise the importance of equity of access.	Students should state the pros and cons of freedom of information on the Internet. They should also know equity issues in terms of the digital divide, gender equity and access for the disabled from local and global perspectives.
		•	Discuss the ethical considerations on the use of ICT.	

	Торіс		Learning Outcomes	Remarks
c.	Intellectual Property (2 hours)	•	Understand the basic ideas of intellectual property and copyright.	
		•	Understand the benefits and risks of different licensing schemes such as freeware, shareware, open source software and copyrighted software from the perspectives of users and software developers.	
		•	Relate acts of possible infringement of copyright in software and Internet piracy.	Students should discuss the social, legal and economic implications of acts of infringement of copyright. They should also develop the habit of acknowledging the source of information and be aware of the appropriate use of multimedia materials, and the possible crimes and consequences of illegal uses and broadcasting of these materials.
		•	Be aware of ways to reduce intellectual property theft on digital property.	Examples of measures are the use of a digital watermark and digital signature.
		•	Know some of the legal consequences, especially in education, related to the infringement of copyright in Hong Kong.	Teachers can quote some of the legal consequences related to infringement of copyright.

(Blank Page)

2.3.2 The Elective Part

The Elective Part comprises three options. Students should take two of them.

A. Databases

Introduction

This option is designed to provide students with the fundamental concepts of databases and relational database design. Students will learn how to construct simple data models using Entity Relationship (ER) diagrams and to appreciate the importance of good database design. They will also learn to use SQL to construct, manipulate and retrieve information from a relational database. In addition, students will be exposed to database security, integrity, and data privacy issues. Through studying this option, students will acquire a basic understanding of the concepts, skills and applications of databases, and elementary data modelling concepts.

Students should have acquired the necessary knowledge and skills in the Compulsory Part – module A *Information Processing* before progressing to this option.

The sub-topics under topic (a) "Relational Databases Concepts" in the present option are designed as extensions of topic (b) "Data Organisation and Data Control" in the Compulsory Part – module A *Information Processing*.

Learning Objectives

Students will learn about:

- concepts and applications related to databases and the DBMS;
- the basic concepts of a relational database, and the construction, manipulation and extraction of information from a relational database using SOL;
- the construction of simple data models using the ER diagrams methodology;
- the importance of good database design as a blueprint for the development of a database management system; and
- the importance of data privacy and measures for its improvement.

The time allocation for the option is about 38 hours.

Details

The option *Databases* comprises three topics: "Relational Databases Concepts", "SQL", and "Database Design Methodology". Details of the three topics are summarised below:

	Topic		Learning Outcomes	Remarks
a.	Relational Databases Concepts (6 hours)	•	Describe the basic concepts of relational databases.	It includes entity, relationship, attribute, domain, index, key (such as primary key, foreign key and candidate key), and integrity (such as entity integrity, referential integrity and domain integrity). Students should be able to identify these basic elements in examples taken from everyday applications.
		•	Create a simple relational database.	Students should know how to organise data differently but sensibly in a relational database and be able to establish the required relationships among the tables.
		•	Describe the purposes of rollback.	

	Торіс		Learning Outcomes	Remarks
b.	SQL (18 hours)	•	Use SQL to maintain a simple relational database, and manipulate its data or retrieve the required information in at most three tables.	 Skills involved include: modify the structure of the tables add, delete and modify the data in the tables view, sort, and select contents by filtering, and create different views use appropriate operators and expressions such as arithmetic operators and expressions, comparison operators, logical operators and the in, between and like operators to perform specific operations use simple built-in functions such as aggregate and string functions perform queries on multiple tables, including the use of equi-join, natural join and outer join perform sub-queries (for one sub-level only)
c.	Database Design Methodology (14 hours)	•	Be aware of the different types of relationships among entities in a relational database. Analyse simple scenarios in business, education or other fields and create simple ER diagrams involving binary relationship only in designing databases.	The resolution of many-to-many relationship into multiple one-to-many relationships should also be introduced.

Торіс	Learning Outcomes	Remarks
	Explain the concepts of data redundancy and discuss the methods or measures used to reduce data redundancy.	Students should be able to reduce data redundancy through normalisation up to Third Normal Form (3NF).
	Describe the needs and procedures of denormalisation.	
	Transform the ER diagrams to tables in relational databases.	
	Use access rights to achieve data privacy.	

Symbols used in ER diagrams

Meaning	Symbol
Entity	Entity
Attribute	Attribute
Key Attribute	Attribute
Relationship	Relationship
One-to-One Relationship	1 Relationship 1
One-to-Many Relationship	1 Relationship M
Many-to-Many Relationship	M Relationship N
Participation constraints: - Use on Mandatory side - Use on Optional side	Relationship

(Blank Page)

B. Web Application Development

Introduction

This option is designed to provide students an understanding of the basic concepts of network services and client-server communications, and the knowledge and skills associated with the set up and implementation of a simple network with different services. It provides them with useful and practical knowledge related to web authoring and web application development. This includes the learning of writing scripts on client-side and server-side, and developing simple web applications.

Students should have acquired the necessary knowledge and skills in the Compulsory Part – module C *Internet and its Applications* before progressing to this option.

All the sub-topics under topics (a) "Network Services and Implementation" and (b) "Web Programming and Applications" in the present option are designed as extensions of topics (a) "Networking and Internet Basics" and (c) "Elementary Web Authoring" in the Compulsory Part – module C *Internet and its Applications*.

Learning Objectives

Students will learn about:

- the basic concepts of network services;
- the implementation of a simple computer network;
- web authoring and publishing;
- writing client-side and server-side scripts; and
- developing simple web applications.

The time allocation for the option is about 38 hours.

Details

The option Web Application Development comprises two topics: "Network Services and Implementation" and "Web Programming and Applications". Details of the two topics are summarised below:

	Торіс	Learning Outcomes	Remarks				
a.	Network Services and Implementation (14 hours)						
i.	Basic concepts of client-server communication	Know the basic concepts of client-server communication.	This comprises the concepts of request and response, including port numbers in TCP, and GET and POST requests in HTTP.				
		 Know the roles of client and server as two network programs in a network. 					
		Describe the services provided by common network servers.	The common network servers include the Dynamic Host Configuration Protocol (DHCP) server, domain controller, file server, proxy server, web server, database server, gateway, etc.				
ii.	Basic network implementation	Set up simple Ethernet and wireless networks.	Examples of simple networks include home networks and ad hoc networks in small exhibitions and special events.				
		 Share various resources among the networked computers/workstations. 	The resources include files, printers and Internet connection, etc.				
		 Set folder/ file-sharing permissions, including read, write and execute rights, etc. 					
		Set up simple network services.	Examples of network services include web service and database service.				

	Торіс		Learning Outcomes	Remarks		
b.	b. Web Programming and Applications (24 hours)					
i.	Web authoring and publishing	•	Edit web pages.	Students should be able to edit HTML code of web pages and apply a consistent look and style across a set of web pages through Cascading Style Sheets (CSS).		
		•	Publish content on web.	Students should know different ways for publishing content on the web. For example, building a website and posting content through a web-based content management system.		
ii.	Web programming and applications	•	Understand the difference between server-side and client-side technologies.			
		•	Create client interfaces.	Students should be able to create client interfaces in form of web page and application.		

Topic	Learning Outcomes	Remarks
	Demonstrate simple client-side and server-side scripts.	 Examples: Process input data from clients (e.g. calculation on quadratic equation) Simple data validation (e.g. check the range of numeric input) Retrieve and update data from a single database table Use of Cookies for storing of user information
	Develop a simple web application.	Students should be able to integrate client-side and server-side scripts to develop the application.
		 Examples: Search engine on restaurants in a shopping mall Homework checklist for a class Personal weight management system
	Be aware of the new trends in web application development.	

C. Algorithm and Programming

Introduction

This option is designed to provide students with further programming concepts, and to develop their problem-solving skills through a systematic approach to algorithm design and programming, as well as to improve their logical thinking and critical thinking skills. Students will be able to design and develop computer programs independently for solving problems and interacting with physical devices. They will also be exposed to various principles and techniques of algorithm design. This understanding will offer students a wider choice from which to think and select an appropriate approach to solve a specific problem in future.

Students should have acquired the necessary knowledge and skills in the Compulsory Part – module D *Computational Thinking and Programming* before progressing to this option.

The sub-topics "Design of solution and Implementation" and "Testing and debugging" under topic (a) "Programming" in the present option are designed as extensions of sub-topics "Problem Formulation and Problem-Solving", "Algorithm design", "Program Development" and "Program Testing and Debugging" in module D Computational Thinking and Programming.

Learning Objectives

Students will learn about:

- the importance of good programming skills and good programming styles;
- the importance of formulating appropriate algorithms in solving problems;
- creative design and development of computer programs; and
- how to write programs to solve real-life problems.

The time allocation for the option is about 38 hours.

Details

The option *Algorithm and Programming* comprises two topics: "Programming" and "Applications of Programming in Real Life". Details of the two topics are summarised below:

Торіс	Learning Outcomes	Remarks
a. Programming (32 hours)		
i. Design of solution and implementation (28 hours)	Select appropriate data types for a solution.	The data types include simple data types, structured data types and user-defined data types. Simple data types have been discussed in the Compulsory Part.
	 Review algorithms with flowcharts or pseudocode. 	
	 Apply algorithms of counting, accumulating, swapping, searching, sorting and merging in writing programs. 	The search algorithms include linear search and binary search. The sorting algorithms include bubble sort, insertion sort and selection sort. Students should realise that there are other faster sorting algorithms, say merge sort and quick sort. Merging involves only two arrays of data at one time.
	Choose an appropriate algorithm for a task.	Students should be aware that a problem may be solved by several different algorithms. The selection of algorithms sometimes depends on their complexities and data structures as well as their trade-off. Students should evaluate the algorithm with respect to efficiency, correctness and appropriateness for a task.

Торіс		Learning Outcomes	Remarks	
	•	Apply various basic constructs in a solution.	Students should be able to use global variables, local variables, constants, assignment statements, input statements, output statements, arithmetic operators, string operators, Boolean operators and Boolean logic, and operations of the operators including precedence and association.	
	•	Apply control structures in a solution.	Sequence, selection and iteration have been introduced in the Compulsory Part. Nested loop is required.	
	•	Construct lists, stacks and queues in terms of arrays.	Students should be able to create and manipulate linear linked lists, stacks and queues in terms of arrays.	
	•	Manipulate text files through file-handling statements.	The manipulation involves file updating statements to delete, insert, append and amend records.	
	•	Implement parameters passing in manipulating sub-programs.		
	•	Realise the importance of good programming styles.	Students should develop the habit of using meaningful variable names, comments, annotations, space and indentation.	

Topi	c	Learning Outcomes	Remarks
		Appraise the use of structured programming to design, implement, and debug errors.	
ii.	Testing and debugging (4 hours)	Interpret errors.	The numerical errors included are rounding errors, truncation errors, overflow errors and underflow errors. Other errors are syntax errors, logical errors and run-time errors.
		 Apply both manual methods and software debugging tools to program debugging. 	Use stubs, flags, break points and program traces with test data set for debugging.
b.	Applications of Programming in Real	Life (6 hours)	
		Use extended programming modules or libraries in writing programs to interact with physical devices.	Students should be able to use extended modules or libraries for capturing data from sensors (e.g. light sensor and accelerometer) and controlling specific devices (e.g. motor).
			Details of extended modules or libraries are not required.

Торіс	Learning Outcomes I	Remarks	
		Specific events include user actions (e.g. pressing a button) and sensor values (e.g. the reading from the light sensor is over a defined value). Details of event handlers are not required.	
	 Construct simple programs on physical devices by using features/components of physical devices like speech recognition and accelerometer. 	Examples include generating a text display by speech recognition, controlling the movement of motors and detecting motion by accelerometer.	

(Blank Page)

Chapter 3 Curriculum Planning

This chapter provides guidelines to help schools and teachers to develop a flexible and balanced curriculum that suits the needs, interests and abilities of their students, and the contexts of their school in accordance with the central framework provided in Chapter 2.

3.1 Guiding Principles

One aim of the senior secondary curriculum is to widen the knowledge base of every student while at the same time enabling learning in depth in some subjects to prepare for further study. Schools should develop and provide a broad and balanced school-based curriculum. Careful curriculum planning not only facilitates student learning, but also cultivates generic skills and positive values and attitudes. TE is one of the eight KLAs that each student is entitled to study in the senior secondary curriculum.

In the modern world, our personal and social values are shaped through interaction with technology, and the effects appear to be multiplying rapidly as new and more powerful technologies become part of our lives. Students who choose to study TE elective subjects in the senior secondary curriculum will acquire the ability to intervene creatively in the man-made world by designing and making artefacts (either tools, products or services) and by assessing their social impact. The study of TE KLA is an effective platform for nurturing students' skills in collaboration, communication, creativity, critical thinking, problem-solving, and IT.

Most TE KLA electives require equipment, software, storage, and material. In most schools, the existing facilities are considered adequate for offering the electives. Schools should focus on the interests, needs, and abilities of their students in planning their school-based curricula. Where schools anticipate problems associated with low enrolment, they may consider collaborating with other schools to form networked classes for the electives.

Careful curriculum planning not only facilitates student learning, but should also aim to cultivate generic skills and positive values and attitudes. In planning the senior secondary ICT curriculum, teachers need to understand students' prior knowledge in ICT, their needs and interests in addition to the requirements of the Compulsory Part, and the differences among the elective options. Noted below are some guiding principles that teachers should take into account in the curriculum planning process:

- Curriculum planning starts at the junior secondary level where teachers will have ample
 opportunities to know what students have achieved in the area of ICT and help them to
 identify their interests so that they choose the appropriate elective options to further their
 study in specific areas of ICT;
- Learning is made more meaningful by introducing authentic tasks and scenarios; and appropriate life-wide learning experiences;
- Topics are not to be taught in isolation. Appropriate integration of curriculum areas is encouraged;
- Learning is not confined to time-tabled lessons. Schools should make use of learning opportunities beyond the classroom to maximise learning effectiveness;
- Teachers are encouraged to work together as a team to plan the senior secondary ICT

- curriculum, to develop learning materials, activities and tasks, and to collaborate with teachers of other KLAs on cross-curricular projects;
- Teachers are encouraged to make flexible use of class time to facilitate learning (e.g. single periods for theoretical topics, and double or triple periods for practical tasks.); and
- Teachers are encouraged to make use of both formative assessment (e.g. portfolios and projects) and summative assessment to inform learning and teaching.

3.2 Progression

The senior secondary ICT curriculum is designed to enable students to explore their interests, potential and aspirations for further studies and careers. It is built upon students' prior knowledge and skills in their computer literacy studies from primary through junior secondary. By including a variety of different topics in the teaching of ICT in S4, students will have a "taster" year to make informed decisions on suitable combinations of elective subjects to be studied from S5 onwards.

To help students achieve the curriculum aims and objectives, schools should feel free to vary the organisation and teaching sequence of learning elements. In practice, most schools will teach the core modules prior to the options. However, some schools may start teaching the options immediately after the related core module is covered. Experience in handling students with very different ICT knowledge and skills in transition from Primary 6 to S1, and from S3 to S4, indicates that the transition does not cause any major problems where planning has allowed for different levels of achievement. Students who wish to start studying ICT in S5 will need to spend some extra time on the subject during the first few months of S5 to develop the fundamental knowledge and skills they missed in S4. In considering curriculum planning for ICT, the prior concern is to put in place something that will benefit students as much as possible.

The following examples give some suggestions as to how to organise the learning elements and teaching sequence of the ICT curriculum. The examples are for reference only. Schools should develop their own school-based curriculum plan.

Case 1 ICT Curriculum Planning in ABC Secondary School

Background

This school plans to offer four core subjects – Chinese, English, Mathematics and Citizenship and Social Development, and three elective subjects, including ICT, to their senior secondary students. The total curriculum time for ICT is 250 hours. For illustrative purposes, 97, 97 and 56 hours are allocated to the teaching of ICT in S4, S5 and S6 respectively.

Rationale

- 1) Learning spreadsheet, web authoring tools and Internet services in the *Information Processing* and *Internet and its Applications* modules at an early stage of the ICT curriculum can equip students with the necessary knowledge and skill sets to complete the project work. Also, these practical skills are essential enabling skills to facilitate students' self-directed learning. In addition, the *Computer System Fundamentals* module provides the foundation knowledge on computers necessary for students to study the more in-depth topics in the ICT curriculum.
- 2) Related modules in the Compulsory Part are taught in S4 to give students more understanding of the nature and contents of the options in the Elective Part. This will help students in choosing two options as they progress to S5 and S6.
- 3) Curriculum time for SBA should be allocated flexibly and appropriately in S5 and S6, to provide continuous feedback to students to enhance learning effectiveness.
- 4) Since the Elective Part is taught in the second half of S5, this arrangement has the shortcoming of giving students a shorter time span to focus on their project work.

Teaching Sequence and Time Allocation						
Curriculum Time	Level	Compulsory Part	Elective Part	SBA		
		IP (37 hours)				
97 hours	S4	CSF (20 hours)				
		I&A (31 hours)				
	S5	CTP (48 hours)		*		
97 hours		SI (8 hours)				
				SBA (30 hours)		
56 hours	S6		Two of the three options (76 hours)	•		
Notes:	IP CSF I&A CTP SI SBA	Information Proce Computer System Internet and its Ap Computational Th Social Implication School-based Asse	Fundamentals oplications inking and Progras	mming		

Case 2 ICT Curriculum Planning in DEF Secondary School

Background

As in ABC Secondary School in Case 1, DEF Secondary School plans to offer four core subjects – Chinese, English, Mathematics and Citizenship and Social Development, and three elective subjects, including ICT, to the senior secondary students. The total curriculum time for ICT is 250 hours. For illustrative purposes, 97, 97 and 56 hours are allocated to the teaching of ICT in S4, S5 and S6 respectively. However, this school introduces a variation in the teaching sequence. The options *Databases* and Algorithm and Programming are taught immediately after the related compulsory modules have been completed.

Rationale

1) The main advantage of this teaching sequence is that students learn related knowledge and skills in a sequential and structured manner instead of in separate parts. Mapping of related modules in the Compulsory Part and in the options in the Elective Part is shown below.

Compulsory Modules		Related Options
Information Processing	\rightarrow	Databases
Internet and its Applications	\rightarrow	Web Application Development
Computational Thinking and Programming	\rightarrow	Algorithm and Programming

- 2) Since the Elective Part is taught at an early stage of the curriculum, students will have a longer time span for their project work in S5 and S6.
- 3) Curriculum time for SBA should be allocated flexibly and appropriately in S5 and S6, to provide continuous feedback to students to enhance learning effectiveness.
- 4) Only a portion of the Compulsory Part of the curriculum is taught in S4. Students may not have a sufficient overview of the whole curriculum to enable them to choose appropriate options in the Elective Part.

Curriculum Time	Level	Compulsory Part	Elective Part	SBA
		IP (37 hours)		
97 hours	S4		Databases (38 hours)	
		CTP (48 hours)		A
97 hours	S5		Algorithm and Programming (38 hours)	SBA
		CSF (20 hours)		(30 hours)
56 hours	S6	I&A (31 hours)		
		SI (8 hours)		; ; •
	IP CSF I&A CTP SI SBA	Information Process Computer System F Internet and its Appl Computational Thin Social Implications School-based Assess	undamentals lications king and Programm	iing

Case 3 ICT Curriculum Planning in GHI Secondary School

Background

- 1) This school plans to offer four core subjects Chinese, English, Mathematics and Citizenship and Social Development, and four elective subjects, including ICT, to the senior secondary students to give them a taste of various subjects. Students may choose three elective subjects from S5 onwards.
- 2) The total curriculum time for ICT is 250 hours. For illustrative purposes, 74, 120 and 56 hours are allocated to the teaching of ICT in S4, S5 and S6 respectively.

Rationale

- 1) The topics taught in S4 should be interesting and practical enough to arouse students' interest. To this end, topics such as "Introduction to Information Processing" and "Data Manipulation and Analysis" from the *Information Processing* module are chosen. (The *Internet and its Applications* module is also a good choice for teaching in S4.)
- 2) The knowledge and skills of ICT taught in S4 are transferable to other subjects even if students opt not to study ICT from S5 onwards.
- 3) The related modules from the Compulsory Part are taught in S4 to give students more understanding of the nature and content of the options in the Elective Part. This will help students in choosing one of the options as they progress to S5 and S6.
- 4) Curriculum time for SBA should be allocated flexibly and appropriately in S5 and S6, to provide continuous feedback to students to enhance learning effectiveness.
- 5) As fewer topics are covered in S4, schools need to allocate more time to cover the whole curriculum in S5 and S6.

Teaching Sequence and Time Allocation						
Curriculum Time	Level	Compulsory Part	Elective Part	SBA		
		IP (37 hours)				
74 hours	S4	CSF (20 hours)				
		I&A (31 hours)		A		
120 hours	S5	CTP (48 hours) SI (8hours)		SBA (30 hours)		
56 hours	S6		Two of the three options (76 hours)			
Notes: IP Information Processing CSF Computer System Fundamentals I&A Internet and its Applications CTP Computational Thinking and Programming SI Social Implications SBA School-based Assessment				ming		

3.3 Curriculum Planning Strategies

3.3.1 For Students of Different Abilities and Inclinations

In junior secondary, the emphasis of TE is on "Exploration, Experiences and Familiarisation". After completing the Computer Literacy course, students should have a broad and balanced knowledge of computer technologies; and a basis on which to make informed decisions as to their choice of options in their senior secondary ICT studies.

In senior secondary, the emphasis of TE is on "Exploring Orientations for Lifelong Learning and Specialisation". To cater for the varied abilities and inclinations of students, the senior secondary ICT curriculum provides three options in the Elective Part:

- Databases
- Web Application Development
- Algorithm and Programming

The design of the Elective Part aims to provide students with a range of choices. Students are encouraged to choose the options that matches their interests, their intended post-secondary studies or career aspirations. Teachers should refer to Section 2.3 for more details on the structure and organisation of the senior secondary ICT curriculum.

Students have a variety of learning styles: some learn best by reading, or by watching others perform, while some prefer "learning by doing" The Elective Part in the senior secondary ICT curriculum provides students with a choice of more in-depth theoretical or more in-depth applied learning.

For instance, Web Application Development has a heavier emphasis on applied learning and is suited to students who learn better in a practical way.

Students who are interested in studying information retrieval in a systematic way, may find the option *Databases* interesting, as they can learn how to apply database theories in daily-life situations

Those who are problem-solvers and are keen on carrying out projects using computers may consider selecting *Algorithm and Programming* which focuses on solving problems and developing solutions.

Overall, students are advised to choose options in their areas of strength, so that they will be more motivated and confident learners. Schools can decide on the number of options to be offered, based on the needs of their students and consideration of practical constraints such as the teachers' capacities and time-tabling.

3.3.2 Making Student Learning More Meaningful

Technology is best learnt within a context that includes application. Activities, problems and projects that replicate real-life situations are effective in helping students to make sense of why they need to learn technology. To enhance students' learning of ICT, teachers and schools are encouraged to consider adopting the following strategies in curriculum planning:

(a) Designing Authentic Experiences

Knowledge is constructed through rich and authentic learning experiences. The use of authentic situations not only provides meaningful contexts for students to develop their potential for creativity and problem-solving, but also gives them opportunities to reflect on the values they hold, and to express their own views and have them challenged in real situations. Two examples to illustrate how authentic situations can be integrated into learning and teaching are provided below.

Example 1: Community service project

To make students' ICT learning more meaningful, schools can involve them in community service, such as repairing computers for the elderly and disadvantaged groups. In addition to being authentic tasks in which they can practise the IT skills they have learnt, serving others helps to develop personal values. In the process, students engage in learning how to see the needs of others, experience empathy and sympathy, and take appropriate action to help to improve the quality of life. Students also develop a sense of responsibility, commitment, and sometimes perseverance or resilience, when there are barriers to be overcome. On completing a community service project, students gain satisfaction from what they have achieved, and develop confidence for further service and more challenging tasks in the future. In this way, authentic tasks foster values education.

Other authentic tasks may include designing class web pages and setting up a database for the alumni association.

Example 2: Reading authentic materials

Everyday authentic materials outside the classroom, such as newspapers, magazines and websites, can be used to make the learning of relevant topics more meaningful. For example, students may be asked to take turns in posting news / journal articles about current network security issues on bulletin boards or display booths; and they may also post their views about the articles and propose improvements. To promote discussion, teachers may also host forums for students, e.g. at the end of a school term, students might debate and then vote for the top three network security threats. "Reading to learn" activities can make students more aware of recent trends and developments. Also, in the process of evaluating various network security risks and their solutions, students' critical thinking skills will be nurtured.

(b) Engaging in Life-wide Learning

Life-wide learning refers to student learning in settings outside the classroom. As a subject that emphasises both theoretical and applied learning, the study of ICT should not be confined to the classroom. There are many possible ways in which students can "learn by doing" in real contexts and through interactions with people from different sectors.

Example 1: Visits to different IT organisations

When teaching the multimedia-related elements, schools can arrange for their students to visit different ICT organisations, such as Cyberport. This kind of activity can help students to understand the application of technology in their daily lives. Professionals and experts from ICT fields can also be invited to give talks and conduct activities in schools.

Example 2: Participation in IT-oriented competitions

Schools can encourage students to participate in ICT-oriented competitions, such as the Hong Kong Olympiad in Informatics (HKOI). These competitions offer opportunities for students to apply the knowledge and skills they have acquired from learning programming and software development-related topics.

3.4 Curriculum Management

3.4.1 Areas of Work

In managing the school-based ICT curriculum, teachers should:

(a) Understand the Curriculum and Learning Context

- Understand the Technology Education Key Learning Area Curriculum Guide (CDC, 2017) and the Senior Secondary Information and Communication Technology Curriculum and Assessment Guide (CDC, 2007) (with updates in January 2021) with a view to adapting the central curriculum in school-based curriculum development;
- Understand the school's vision and mission, strengths and policies, as well as students' abilities and interests; and
- · Understand the community culture and the changing needs of society.

(b) Plan and Implement the Curriculum

- Design and implement schemes of work to help students achieve the curriculum aims and learning targets of the senior secondary ICT curriculum; and
- Design modes of assessment and tasks to promote assessment for learning.

(c) Evaluate the Curriculum

 Review the senior secondary ICT curriculum and teaching and learning on a regular basis through collecting data from different sources, analysing student learning, and making adjustments whenever necessary.

(d) Develop Resources

- Develop, collect and organise learning and teaching resources and allow students to access them whenever needed;
- Make effective use of schools and community resources to facilitate student learning of ICT; and
- Expand and share learning and teaching resources by exploiting the use of an e-learning platform.

(For more ideas on learning and teaching resources, please refer to Chapter 6 "Learning and Teaching Resources".)

(e) Build Capacity

- Keep abreast of the latest curriculum development, teaching strategies, subject knowledge and advances in technology; and
- Build face to face and electronic networks with other schools, and conduct peer lesson observations to foster mutual support and share the best practices in delivering the ICT curriculum.

3.4.2 Roles of Different School Personnel

Managing the ICT curriculum efficiently to promote effective learning and teaching requires a clear division of duties and collaboration among ICT teachers, TE KLA co-ordinator / ICT panel chairperson and the school head, who have different roles in the planning, development and implementation of the school-based ICT curriculum.

(a) ICT Teachers

To help in implementing the school-based ICT curriculum, ICT teachers are encouraged to:

- acquaint themselves fully with the structure, organisation and learning targets of the curriculum;
- help students to identify their specific area(s) of interest in ICT;
- explain clearly to students the overall aims, learning targets, and expectations of the school-based ICT curriculum;
- foster an active learning environment for students, strengthen their skills in learning how to learn, and help to develop their full potential in learning ICT;
- initiate the sharing of teaching ideas, knowledge and experiences to foster peer collaboration, support and professional exchange to improve the learning and teaching of ICT;
- keep abreast of the latest developments in ICT curricula and innovations in ICT; and
- participate actively in professional development courses, workshops, seminars, etc. to enhance professionalism.

(b) TE KLA Co-ordinator / ICT Panel Chairperson

TE KLA co-ordinator / ICT panel chairperson steers and co-ordinates the development and management of the school-based ICT curriculum, and monitors its implementation. He/she also serves as a "bridge" between the school administration and ICT panel members. TE KLA co-ordinator / ICT panel chairperson should lead the panel to:

- set a clear direction and plan for its own school-based ICT curriculum;
- decide on which modules to offer in the Elective Part, taking into account students' needs, interests and prior knowledge in ICT, as well as teachers' strengths and practical constraints;
- collect and analyse evidence of students' learning to make informed decisions in curriculum planning and instruction;
- monitor the implementation of the curriculum, and make appropriate adjustments in strategies for learning and teaching; and
- manage and use the learning and teaching resources, including hardware, software and computer rooms, systematically and effectively.

To facilitate coordination and collaboration among panel members, TE KLA co-ordinator / ICT panel chairperson is encouraged to:

- appoint level co-ordinators and work closely with them to ensure coherence in planning, instruction and collaboration among teachers;
- hold regular meetings (both formal and informal) to discuss matters such as schemes
 of work and choice of textbooks, and to explore curriculum strategies to enhance the
 quality of learning and teaching;
- promote professional exchange on subject knowledge, learning and teaching strategies by means of peer coaching and lesson observation, collaborative lesson preparation and team teaching;
- encourage panel members to participate in professional development courses, workshops, seminars, etc.; and
- · make the best use of the resources available in school.

(c) School Head

School head takes the leading role in planning, directing and supporting school-based curriculum development. With regard to ICT, he/she must understand the needs of the students, the strength of the ICT panel and the organisational culture of the school. School head is encouraged to work closely with deputy head(s)/academic master(s) to carry out the following functions:

- Understand students' needs, strengths and interests, as well as the significance of learning ICT in their whole-person development;
- Understand the strengths of teachers, and assist the TE KLA co-ordinator / ICT panel chairperson to deploy teachers flexibly to teach the Compulsory and Elective Parts of the curriculum;
- Co-ordinate the work of KLA leaders and subject panels, and set clear targets in curriculum development and management;
- Provide support for trying out new initiatives in the learning and teaching of the ICT curriculum (e.g. flexible time-tabling to facilitate collaborative teaching and peer lesson observation among teachers; and flexible grouping of students for topics of different kinds);
- · Convey a clear message to parents regarding the significance of ICT education; and
- Network with other schools to facilitate professional exchange of information and sharing of good practices.

Chapter 4 Learning and Teaching

This chapter provides guidelines and suggestions for effective learning and teaching of the ICT curriculum. It is to be read in conjunction with Booklet 3 in the *Secondary Education Curriculum Guide* (CDC, 2017), which provides the basis for the suggestions about learning and teaching set out below.

4.1 Guiding Principles

The following section outlines the rationale and guiding principles for effective learning and teaching in ICT.

- **Knowledge**: Knowledge exists in different forms and contexts. Some knowledge is established while some is dynamically changing and contextualised. In order to be useful, all knowledge has to be constructed by the learners;
- Learning: Learning takes place in different ways. Knowledge can be acquired from instruction and reading the literature. Knowledge can also be learnt through experience followed by reflection. Finally it can be learnt through collaborative interaction with others:
- **Understanding the learning targets**: Each learning activity should be designed with learning targets which are clear to both teachers and students;
- **Teaching for understanding**: The pedagogies chosen should aim at enabling students to understand what they are learning rather than just to memorise it;
- **Building on prior knowledge and experience**: The learning activities should be planned with the prior knowledge and experience of students in mind;
- Using a wide range of pedagogies: A range of learning and teaching approaches and activities should be designed to suit different purposes and students' various learning styles, so that effective learning can be achieved by all;
- **Promoting interaction**: Teachers need to bring about interaction in which students can explore what they know and don't know, and try out ideas. Teachers should use open-ended questions that get students thinking and offering views, so that students can learn from each other;
- **Promoting independent learning**: Generic skills and reflection can be nurtured through learning activities in appropriate contexts of the curriculum. Students should be encouraged to take responsibility for their own learning;
- Using formative assessment: Assessment activities should be designed to collect and provide information to improve learning and teaching;
- **Effective use of resources**: Various types of teaching resources should be employed as tools for learning;

- Enhancing motivation: Learning takes place best when students are motivated to learn. Appropriate motivation strategies should be used to arouse the interest of students;
- **Maximising engagement**: In conducting learning activities, it is important for all students to be mentally engaged in each activity; and
- Catering for learner diversity: Learners have different characteristics and strengths. Teachers should employ various strategies to cater for such learner diversity, for example by establishing a learning community in which learners of varied ability support each other's learning.

The learning and teaching of the senior secondary ICT curriculum should aim to: enhance students' capacity for learning to learn; develop their potential to the full by using a variety of pedagogical approaches; and enhance their motivation through appropriate target-setting which enables them to improve their level of performance. Effective learning requires constructive feedback and makes assessment an integral part of learning and teaching.

4.2 Teacher and Student Roles

In learning and teaching activities, teachers and students take on a variety of roles to make learning more effective. Some of these roles are elaborated below.

Teachers are the consultants/instructors on computer knowledge; and both teachers and students are learners

Teachers need to have an in-depth understanding of the theories, principles and concepts of computer technology so that they can help students to create useful cognitive maps, construct knowledge, apply it to real-world settings, relate ideas to each other and address misconceptions. They can serve as role models by demonstrating (i) computer knowledge and insights, (ii) flexible and critical thinking, and problem-solving skills and (iii) standards to be pursued and upheld.

By acting as role models for lifelong learning through continuous self-updating and self-improvement in both computer and pedagogical knowledge and skills, they can inspire students to learn and create knowledge and become lifelong learners. However, teachers also learn if they become partners in the process of constructing knowledge.

Teachers are knowledge facilitators and students are knowledge seekers

Teachers should act as facilitators of students' learning, not just dispensers of facts and information in a student-centred teaching approach. They can provide appropriate guidance and assistance in helping students to solve problems, or carry out projects in which students seek solutions, learn how to find relevant information, and make connections among concepts, skill elements and experiences.

Teachers are resource consultants and students are resource collectors

Teachers lead students to develop the capacity for self-directed learning by locating and securing tools and resources to support students' learning; Students engage in searching and collecting resource actively, discriminating information and understanding the materials through self-directed learning, anywhere and at any time.

Teachers are assessors; students are assessed, but at times are also peer and self-assessors

Teachers should assess students individually, as well as the class as a whole, by using a variety of assessments of different aspects of learning, both formative and summative. They need to judge each student's stage in learning and evaluate their practice systematically and critically. Students should receive constructive feedback and encouragement, and they can also assess themselves. In addition, students can assess other students (peer assessment) to help improve their learning.

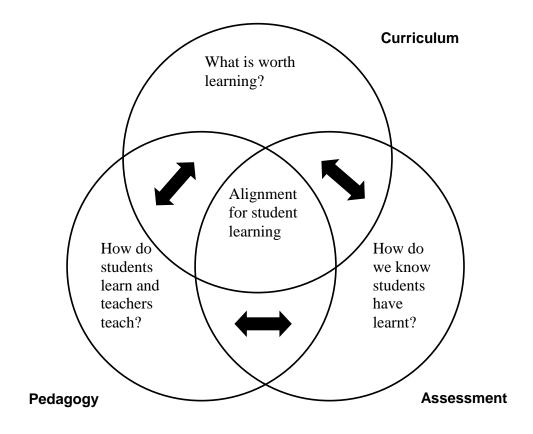


Figure 4.1 "Trinity" of student learning in schools

4.3 Approaches and Strategies

During the three-year senior secondary ICT curriculum, students work towards the learning targets of "knowledge and understanding", "skills" and "values and attitudes" mentioned in Chapter 2. To help teachers and to enhance the effectiveness of learning and teaching in the

context of ICT, examples of learning activities for a number of topics in the curriculum are introduced in this chapter. Teachers should note, however, that:

- the suggestions are by no means the only approaches/activities which can be used to teach the topics specified in the examples to facilitate learning, teachers can employ a wide range of teaching strategies to suit the different needs of their students; and
- the examples in this chapter aim to illustrate the more significant learning outcomes that can be achieved in lessons but, in fact, students can achieve a number of learning targets during the same learning process.

4.3.1 Acquisition of Content Knowledge

The curriculum provides students with access to vast networks of information. During their studies, students should: develop knowledge and understanding of the range and organisation of computer systems; understand the inter-relationships between hardware, software and data; and realise the social, ethical and legal issues related to the use of ICT.

Example 1

Compulsory Part

Module: A Information Processing

Topic: a Introduction to Information Processing

Theme: The input-process-output cycle of a vending machine

Students are asked to describe the working cycle of a vending machine in terms of input, process and output. Students may come to a conclusion that a stored program which follows the input–process–output cycle governs a vending machine.

In the process of getting to this conclusion, students need to identify and examine the components of an information system (the vending machine). In doing so, they may discover that many daily-life incidents – both computer-based and non-computer-based processes – are examples of information processing.

4.3.2 Development of Generic Skills

The senior secondary ICT curriculum involves a variety of classroom activities, such as reading reference materials, collecting data/information, designing and processing. Generic skills, especially creativity, critical thinking and problem-solving skills, are integrated into the learning and teaching of the subject.

Creativity

Students can develop their creative abilities by, for example, generating ideas of their own, making new combinations of old elements, using different strategies to solve a programming problem and working out different database designs.

Example 2

Elective Part

Option: B Web Application Development

Topic: a Network Services and Implementation **Theme**: Network services for an exhibition booth

A teacher gives the class the task of designing a network with services for an exhibition booth. The proposal does not have to be a working prototype but should convey the key features of the intended design ideas. In this activity, students have to use their imagination to functional features to the exhibition booth. They can experiment with setting network devices and related services.

From the conceptualisation of initial ideas to the realisation of the final design, students are encouraged to generate different solutions and then critically appraise the aesthetic value and functional characteristics of each design.

Critical thinking skills

Students have to reflect regularly on their ideas, designs, choices of materials and tools in relation to the task set. Students develop their critical thinking skills through such processes.

Example 3

Elective Part

Option: A Databases

Topic: a Relational Databases Concepts

Theme: A database for a library book reservation system

(Note: This example focuses on the development of students' critical thinking skills. An elaborated version to illustrate the integration of generic skills is given in Appendix 1.)

Students are asked to create a simple relational database for a computerised library book reservation system for their schools. In this task, they investigate the needs of their schoolmates and provide solutions for developing such a system.

The process of developing the solutions nurtures students' critical thinking skills through the following activities: (1) analysing the requirements of a computerised book reservation system; (2) creating a simple relational database; and (3) appraising various aspects of the solutions against the design specifications.

Problem-solving skills

In studying ICT, students are provided with many activities to develop their problem-solving skills.

Example 4

Elective Part

Option: B Web Application Development

Topic: b Web Programming and Applications

Theme: Web-based Management System for an event in Sports Day

Students are requested to create a simple web-based management system for an event in their school's Sports Day. They need to analyse the data needed to be stored and processed by the system as well as the corresponding output.

In this activity, students develop their problem-solving skills by identifying the problems, designing and implementing their own solutions.

4.3.3 Development of Values and Attitudes

In the senior secondary ICT curriculum, students are expected to appreciate how information literacy and the sharing of knowledge using ICT influence decision-making and shape our society. They should develop responsible and positive attitudes towards the use of ICT.

Example 5

Compulsory Part

Module: *E Social Implications* **Topic**: c Intellectual Property

Theme: A debate on the benefits and risks of different software licensing schemes

Students have to debate the benefits and risks of different licensing schemes such as freeware, shareware, open source software and copyrighted software from the perspectives of users and software developers.

In this activity, students develop positive values and attitudes towards the idea of intellectual property and copyright, and then are more aware of the ways to reduce intellectual property theft on digital property.

4.3.4 Choosing Appropriate Strategies

Learning ICT is a complex, multi-faceted, active and interactive process. Apart from the traditional lecturing approach, active learning elements should be infused into classroom activities for effective learning and teaching. Teachers should employ a repertoire of strategies to provide students with multiple ways to acquire the knowledge, concepts and skills that this curriculum encompasses; and they should help students to gain a deep understanding of content knowledge, as well as generic skills, such as problem-solving, critical thinking, creativity, communication, meta-cognition, and the capacity to learn how to learn.

Teachers must, therefore, not only be knowledgeable about ICT, but also have the pedagogical skills and knowledge to deliver the curriculum.

Teachers should also strive to develop the potential of every student to the full. For this

purpose, they should adopt enquiry and problem-based learning, provide prompt support to students, interact with them as a facilitator of learning, and provide timely and useful feedback.

Direct instruction

Direct instruction involves transmitting knowledge from teacher to student, often in small steps, after which the teacher checks on student understanding through questions. In general, direct instruction has four teaching functions: presenting new material, guiding practice, correcting and providing feedback, and encouraging independent practice. This method has been shown to be particularly effective in areas which involve well-structured, straightforward tasks where teachers can provide general guidelines and students can practise independently. An example of the use of a direct instruction approach is given below.

Example 6

Compulsory Part

Module: A Information Processing

Topic: d Data Manipulation and Analysis

Theme: Formatting the content in a spreadsheet and generating different charts

This class is conducted in the computer room. The teacher demonstrates how to perform various formatting features on a spreadsheet, such as cell formats and text orientation, as well as generating charts, using a computer and projector. After the demonstration, the students practise on their computers, the teacher observes them and gives feedback. Through individual practice, students learn various formatting methods and note the effects of the formatting features. This knowledge and skill gives them the background for performing more meaningful tasks such as presenting statistical information from surveys.

Enquiry

In an enquiry approach the students find out information by themselves. They engage in complex cognitive processes which require thoughtful discourse, and are often involved in self-directed learning. They are invited to make assumptions and predictions and debate alternatives in a meaningful context and so develop their critical thinking skills. Students are also encouraged to provide explanations/elaborations of their answers. The concept of teaching as enquiry is illustrated in the following activities which may take place inside or outside the classroom.

Example 7

Elective Part

Option: A Databases

Topic: c Database Design Methodology

Theme: Analysing simple scenarios in business, education or other fields and creating

simple ER diagrams involving binary relationships only in designing a database.

(Note: This example focuses on using an enquiry-based strategy. An elaborated version using multiple teaching strategies is given in Appendix 2.)

One or two weeks before the lesson, the teacher asks students to form pairs and start to investigate the data required for a school library system. Students are encouraged to go through the procedures for borrowing and returning books in a public library if the school library system has not yet computerised. They are also asked to search for related information from the Internet, and discuss the relevant issues with their classmates/a librarian/friends/parents. Students need to think critically about the data involved in such a system. They have to write down the static data (e.g. about users of the system, such as student_number, student_class, and about books (such as ISBN, title, author, publisher) and the dynamic data to be recorded when a book is borrowed or returned, and then design and construct the database tables for a school library system.

In the classroom, the teacher asks three to four groups of students to present their findings during lesson time. The students need to state the assumptions they have made about the functions of a school library system, and provide explanation for their designs of the table structures. Various creative designs may arise from the knowledge they have gained from self-directed learning in the previous stage. The teacher should offer hints to the students if they are unable to identify the critical data required during this stage. (e.g. that the book return/borrowing process requires data such as student_number, ISBN, date_borrow/date_return). Students can compare different designs and examine critically how the information/functions (say books on loan, books not returned after the due date, the most popular books during a period of time, etc.) can be derived/performed from the suggested table structures of a database. By asking students to present their designs with explanations and allowing them to observe their peers doing the same, students learn how to make important and rational decisions about the information to convey and how to convey it. Besides learning the content of the topic, students learn to work collaboratively, and respect each other's contributions in completing the task successfully.

Scaffolding

Scaffolding provides temporary task-oriented support which allows students to perform tasks or solve problems which they cannot accomplish on their own. It is an interactive process in which the student is assisted by others (teachers or peers) to acquire knowledge or skill. For learning to take place, a learner must have sufficient background knowledge to be able to start to process new information into personal knowledge. Scaffolding helps learners to make connections between what they already know and the new information being presented; and in this way, it develops mental schemas, into which the new information is integrated and becomes personal knowledge that is meaningful to them. For example, at the start, the teacher might explain what is to be learnt, to assist the learners in knowing where they are going; and in the scaffolding activities, he/she needs to pay particular attention to inconsistencies in learners' responses as they may lead to students' misconceptions later on.

Example 8

Elective Part

Option: A Databases

Topic: c Database Design Methodology

Theme: Creating simple ER diagrams.

In creating ER diagrams, the teacher may want to see if students can identify entities and the attributes in a simple scenario (e.g. a simplified public library system); or he/she may suggest that students start by identifying entities only. If this fails, the teacher needs to point out the entities (e.g. BOOK, READER) and ask students to name the attributes for the entities in turn (e.g. Title, Author, Publisher and ISBN for BOOK; ID-number, Name, Address for READER). After entities and their attributes are identified, the teacher may ask students to discuss the possible relationships between entities; and the students will produce various designs based on the knowledge they have gained from previous experience. The teacher should prompt students that different function requirements of a system may need different database designs (e.g. keeping the current loan status of a book may require fewer tables in the database compared with keeping the book's entire loan history).

For successful scaffolding, teachers should give just enough support to enable students to carry out the task.

Feedback

During the learning and teaching process, teachers can give informal feedback to help students to see what they need to do to achieve the learning objectives or enhance their learning further. Teachers should also encourage students to express themselves openly and share their work in class. The feedback provided should be constructive and supportive and avoid lowering students' self-esteem. Also, students should be encouraged to develop the skill of giving useful feedback to their peers. With the increased use of project learning, timely feedback from teachers, peers or even experts from outside the school helps students to reflect on their thinking and build up their personal knowledge.

Example 9

Elective Part

Option: A Databases

Topic: c Database Design Methodology

Theme: Understanding the concepts of data redundancy

The teacher presents samples of "Examination Results" in a table format and helps students to identify "data, records, fields and file" in the hierarchical organisation of data. He/she then asks students to present "BOOK" information in a similar format. Students can present this information in a three-column table with title, author and publisher as column headings. If students are asked to give more examples of book data using the school's textbook list, it is likely that the same publisher will appear in the table a number of times — and the teacher should point out the possibility that the same publisher may appear differently in the table (e.g. due to typing errors). The teacher can then ask students to discuss the possible consequences of duplicated data in the table if the data are to be updated in future — and also suggest how to prevent storing duplicated data. This helps to build up students' knowledge on database concepts and thus improves their learning of database design.

Timely feedback from teachers helps students to reflect on their thinking and enhances their understanding and retention of new content knowledge.

Co-construction

Teachers can be students' partners in the co-construction of knowledge. During the co-construction process, both teacher and students contribute ideas regarding a topic. Teachers facilitate discussion by asking open-ended questions and require students to compare and defend their own arguments. Sometimes teachers might set some constraints or counter arguments to students in order to lead them to the expected direction. By doing so students will have to generate, review and modify their ideas along with their peer and teachers. This iterative process allows teachers and students working together as facilitators and learners with changing roles which leads to knowledge creation through co-construction.

Example 10

Compulsory Part

Module:ESocial ImplicationsTopic:cIntellectual Property

Theme: e-forum on acts of infringement of copyright

Teachers can make use of the school intranet to allow discussion between themselves and students, and among students. They can start an e-forum on the topic "Social, legal and economic implications of acts of infringement of copyright". Each student is required to post an item of news, a court case, a URL etc. related to the issue, and then give his/her views on the material posted by other students. The teacher should participate on a regular basis, encourage critical thinking, and prompt students to think logically and provide evidence to support their opinions. By sharing his/her thoughts through this electronic platform, each participant also gains deeper understanding of the topic being discussed.

Discussion/debate can be carried out outside the classroom. Feedback and reflection may lead to new questions and the cycle of learning moves forward. Students discuss and answer each other's questions at any time they like. Sometimes they may include topics beyond the curriculum.

4.3.5 Teaching for Understanding

Knowledge and skills learnt at the level of rote memorisation rarely transfer to other contexts. The transfer of learning occurs best when students understand the underlying principles that can be applied to problems in new situations.

To promote understanding, teachers need to know clearly what it is they want to teach. For instance, in Example 6, the teacher introduced how to format spreadsheets and generate charts and asking students to do meaningful tasks related to the real world.

Secondly, teachers should identify what is worth understanding. Faced with the rapid advances in computer technology, students should be encouraged to read computer journals and magazines, update their computer knowledge and skills through various means such as educational newsgroups and websites available on the Internet, and attend workshops or participate in contests in order to enrich their learning experiences. All these activities help to develop students' potential in the computer industry and nurture their capacity for being lifelong learners.

Thirdly, teachers should decide how to teach for understanding. For instance, in Example 7, the teacher should help students to understand the design methodology using ER diagrams. In pairs, students analyse simple scenarios in the school library; and by the time they present their designs with explanations, they should have developed their understanding of the content, and learnt to work collaboratively, respecting each other's contributions in completing the task successfully.

4.3.6 Learning Outside Classroom

Teachers should explore opportunities for students to learn in authentic settings. Such experiential learning enables students to achieve certain learning goals that are more difficult to attain through classroom learning alone.

Libraries, government departments, public institutions and non-government organisations are all potential sources of information for studying different issues in the senior secondary ICT curriculum. In fact, opportunities for learning exist everywhere in the community. Schools can also make use of their connections to arrange cross-border exchange programmes or visits to broaden students' horizons on ICT.

There are also organisations which are willing to support student learning of the curriculum in various ways, such as providing updated information, producing curriculum resources, and organising competitions and talks. One of these competitions – the HKOI, which is co-organised by the government and a non-government organisation – requires students to learn computer programming at a level they do not usually reach in class.

4.4 Interaction

Interaction between the student and the teacher can motivate learning and provides support and encouragement; and interaction among peers helps students to consolidate ideas, test hypotheses and affirm opinions.

Interaction is supported when, for example:

- teachers facilitate the exchange of ideas, attitudes, and opinions;
- both students and teachers cultivate an accepting atmosphere which helps to develop creativity, open-mindedness, objectivity and respect for the views of others;
- teachers provide insightful and timely input and feedback to students;
- teachers make good use of open-ended questions to stimulate students' critical thinking;
- teachers enrich discussion without dictating its direction, and keep distractions and interruptions to a minimum;
- teachers shift from interactions which are brief and random to those which are longer and more sustained;
- teachers are sensitive to the way their expression, gesture, body language, physical stance and location in the learning environment can affect the type and quality of interaction;
- both students and teachers recognise that they are influential models during interaction; and
- students work in groups to develop their ability to communicate effectively.

The purpose for interaction must be meaningful to the students. Opportunities should be provided for students to exchange ideas and opinions; and the teacher should not dominate the discussion and conversation during such exchanges, but should encourage risk-taking and creativity.

The following example helps to illustrate how interaction can be included in a learning task.

Example 11

Elective Part

Option: B Web Application DevelopmentTopic: b Web Programming and Applications

Theme: Designing a web application

In this task, interaction can take place between teachers and students, and among students themselves to provide valuable learning opportunities.

At the beginning of the lesson, students study a networking project prepared by the teacher, which may involve building a web application. Students are organised into small groups. Role-playing interviews are arranged in which some students play the part of application users and others of technical personnel. In the process of gathering information for the proposed application, students have to negotiate with other classmates. Through actively involvement in peer-to-peer interaction in a meaningful context, students improve their communication skills: they become aware that appropriate protocols, manners and tone have to be used in verbal (e.g. face-to-face or by telephone), written (e.g. reports and letters) as well as visual communication (e.g. using graphical image models), and learn how to phrase their messages to obtain the desired responses.

In the next stage, students conduct a needs analysis, and have to translate the needs identified into specifications for the proposed application, based on the requirements gathered from the interviews. They then design a network to meet the requirements and represent it in different forms (e.g. user interface design). At this stage, the teacher plays a variety of roles – as a knowledge facilitator and resource consultant. He/she monitors students' progress and provides constructive feedback to students' enquiries to cultivate their problem-solving skills and creativity. Students act as both knowledge-seekers and resource collectors during the process.

At the end of the activity, each group gives a presentation of its work in front of the whole class, in which they have to justify their designs based on technical concerns, cost-effectiveness and other considerations. Each group also has to respond to oral questioning on its design from the teacher, as well as other groups. At this point, both the teachers and students take on the role of assessors.

During the process, students face challenges as well as receiving qualitative feedback from different parties, which offers opportunities for self-reflection and further learning.

4.5 Catering for Learner Diversity

4.5.1 Different Strategies

Catering for learner diversity should involve the use of appropriate strategies to ensure that all learners learn and perform to the best of their abilities. A multi-dimensional approach involving a variety of different strategies, such as those set out below, may be helpful:

- Enhance students' intrinsic motivation through arousing their curiosity by using contents and contexts that appeal to the relevant age-group, encouraging them to value their achievements, and controlling the level of challenge and the risk of frustration in problem-solving;
- Give recognition to students' performance, which is the most immediate means of raising their self-esteem. There is no need to try to force students to be successful at everything, every time;
- Provide encouragement whenever appropriate by giving constructive responses to students' creative work and/or by involving parents to assist student learning;
- Get students to work on different topics or units of varying levels of difficulty;
- Modify the pace of instruction according to the abilities of students, and structure activities so that students explore, explain, extend and evaluate their progress;
- Make use of a variety of resources (e.g. the Internet, newspapers, friends, parents) instead of just using textbooks;
- Encourage cooperative and collaborative learning to enrich the perspectives and experiences of students; and
- Encourage more able students to do more challenging tasks or even take part in worldwide competitions.

4.5.2 Different Learning Styles

Students have a variety of learning styles: some learn best by reading, or by watching others perform, while some prefer "learning by doing". Teachers therefore need to find out how individual students in their class learn best. Teachers should not be seen as the only source of support in helping students with different learning styles: they should be trained to learn by themselves and encouraged to see their fellow schoolmates as learning partners. By providing four options in the Elective Part, the senior secondary ICT curriculum aims to cater for students with different interests and post-secondary aspirations.

4.5.3 Learners with Special Education Needs

Based on the principle of "one curriculum framework for all", students with Special Educational Needs (SEN) follow the same school curriculum as other students.

Students with learning difficulties

Equal opportunities should be provided for students with learning difficulties to gain essential learning experiences from activities inside and beyond the classroom. However, some adaptations to the learning materials and the teaching approaches have to be made to meet their needs. The curriculum should be balanced, with due consideration given to their intellectual, personal, emotional and social development. Teachers also need to refine the objectives and expected learning outcomes to align them more closely with the abilities of such students, and monitor their progress closely and regularly. Teachers should use a variety of means to cater for their special needs – for example by presenting the subject content through different means, e.g. multimedia and other technologies, and allowing the students to express their ideas in their preferred form (e.g. drawings, videos, oral reports).

Example 12 – Visually impaired children

Teachers should choose appropriate learning materials to meet the needs of visually impaired students. For example, printed materials and diagrams may have to be adapted by using contrasting colours, tactile marks, enlarged size, and increased boldness and spacing. Also, training in operating computer access devices needs to be given, including the following skills: screen review skills in braille or in visual enlargement, printing skills with a braille printer, and the use of optical character recognition techniques for transformation. Also, depending on the degree of impairment, they have to be trained to use one, or more, of the following special adaptive devices before they can manipulate the different processes of a computer system:

- (a) screen enlargement devices or software;
- (b) voice synthesisers;
- (c) braille displays on computers.

Gifted students

Gifted students have educational needs that differ in nature from those of other students, and schools need to respond to these and develop their potential. The senior secondary ICT curriculum provides effective ways of nurturing giftedness. For example, writing more demanding programs can enhance gifted students' problem-solving skills, and promote their reasoning and creative abilities; and the use of a database and spreadsheet can enable them to carry out powerful data analysis. In addition, teachers may consider adopting the following strategies:

- Use an enquiry-based learning approach, with open-ended questions that have multiple solutions or multiple paths to solutions. Also, encourage them to formulate their own ways of finding the answers to complex questions;
- Use higher-level questions involving "why" and "what-if" in discussing problems;
- Use a problem-based learning approach that encourages them to define the problem and work out how best to solve it;
- Provide opportunities for them to move beyond the curriculum to study topics which are
 of particular interest to them and/or design activities related to current lessons that
 challenge them; and
- Encourage them to take part in ICT-related competitions such as the HKOI to widen their exposure and help them to fulfil their potential in specific areas of ICT.

4.6 Building a Learning Community

The Internet has proved to be a very effective platform for building learning communities among teachers and students. Internet technologies and services such as newsgroups, discussion forums and blogs are readily accessible, and can be easily customised to build a virtual community to serve a common learning goal. However, the technology itself does not guarantee the success of a learning community – both teachers and students need to participate actively and share their knowledge, experience and expertise in building and maintaining a successful learning community.

4.6.1 Co-construction in a Learning Community

As members of the learning community, teachers take the lead in fostering a sharing culture, learning with their students, encouraging peer learning and group work, and taking part in the co-construction of knowledge. Students come to treat their teachers and classmates as partners in learning, share views with them, interact with one another and learn to appreciate and value the views of others.

4.6.2 Developing Student Potential in a Learning Community

Many learning and teaching activities can be designed to provide students with ways of participating in a learning community. By taking on different responsibilities, students have a wide variety of experiences and develop different kinds of expertise. Learning and teaching activities should be organised in such a way that students are encouraged to go beyond the common knowledge base and seek to approach issues in their own ways so as to generate new ideas and perspectives.

With the help of the latest technologies such as social network services and various communication and collaboration platforms, student-student and student-teacher interaction may be extended anywhere and anytime outside the classroom. By responding to teachers' open-ended questions, students have to compare, discriminate, critique, appreciate, and defend their own or other students' argument. In this way, a learning community is created. Students are encouraged to learn independently and think carefully before responding to others.

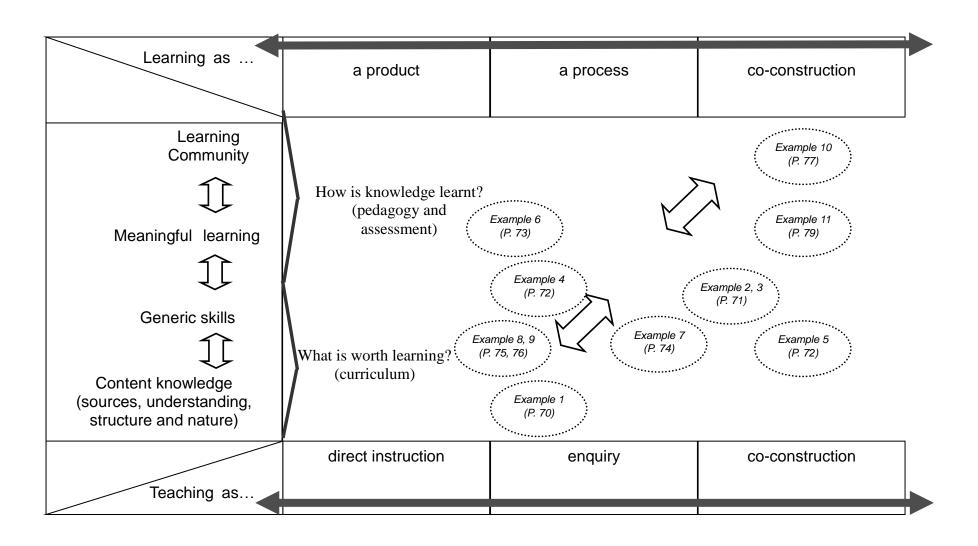


Figure 4.2 Approaches to Learning and Teaching

(Blank Page)

Chapter 5 Assessment

This chapter discusses the role of assessment in learning and teaching the senior secondary ICT curriculum, the principles that should guide assessment of the subject and the need for both formative and summative assessment. It also provides guidance on internal assessment and details of the public assessment of ICT. Finally, information is given on how standards are established and maintained and how results are reported with reference to these standards. General guidance on assessment can be found in the *Secondary Education Curriculum Guide* (SECG) (CDC, 2017).

5.1 The Roles of Assessment

Assessment is the practice of collecting evidence of student learning. It is a vital and integral part of classroom instruction, and serves several purposes and audiences.

First and foremost, it gives feedback to students, teachers, schools and parents on the effectiveness of teaching and on student strengths and weaknesses in learning.

Secondly, it provides information to schools, school systems, government, tertiary institutions and employers to enable them to monitor standards and to facilitate selection decisions.

The most important role of assessment is in promoting learning and monitoring students' progress. However, in the senior secondary years, the more public roles of assessment for certification and selection come to the fore. Inevitably, these imply high stake uses of assessment since the results are typically used to make critical decisions about individuals.

The Hong Kong Diploma of Secondary Education (HKDSE) provides a common end-of-school credential that gives access to university study, work, and further education and training. It summarises student performance in the four core subjects and in various elective subjects, including both discipline-oriented subjects (including ICT) and the new Applied Learning courses. It needs to be interpreted in conjunction with other information about students as shown in the Student Learning Profile.

5.2 Formative and Summative Assessment

It is useful to distinguish between the two main purposes of assessment, namely "assessment for learning" and "assessment of learning".

"Assessment for learning" is concerned with obtaining feedback on learning and teaching, and utilising this to make learning more effective and to introduce any necessary changes to teaching strategies. We refer to this kind of assessment as "formative assessment" because it is all about forming or shaping learning and teaching. Formative assessment should take place on a daily basis and typically involves close attention to small "chunks" of learning.

"Assessment of learning" is concerned with determining progress in learning, and is referred to as "summative" assessment, because it is all about summarising how much learning has taken place. Summative assessment is normally undertaken at the conclusion of a significant

period of instruction (e.g. at the end of the year, or of a key stage of schooling) and reviews much larger "chunks" of learning.

In practice, a sharp distinction cannot always be made between formative and summative assessment, because the same assessment can in some circumstances serve both formative and summative purposes. Teachers can refer to the SECG (CDC, 2017) for further discussion of formative and summative assessment.

Formative assessment should be distinguished from continuous assessment. The former refers to the provision of feedback to improve learning and teaching based on formal or informal assessment of student performance, while the latter refers to the assessment of students' ongoing work and may involve no provision of feedback that helps to promote better learning and teaching. For example, accumulating results in class tests carried out on a weekly basis, without giving students constructive feedback, may neither be effective formative assessment nor meaningful summative assessment.

There are good educational reasons why formative assessment should be given more attention and accorded a higher status than summative assessment, on which schools tended to place a greater emphasis in the past. There is research evidence on the beneficial effects of formative assessment when used for refining instructional decision-making in teaching and generating feedback to improve learning. For this reason, the CDC report *Learning to Learn – The Way Forward in Curriculum Development* (CDC, 2001) recommended that there should be a change in assessment practices, with schools placing due emphasis on formative assessment to make assessment *for* learning an integral part of classroom teaching.

Another distinction to be made is between internal assessment and public assessment. Internal assessment refers to the assessment practices that teachers and schools employ as part of the ongoing learning and teaching process during the three years of senior secondary studies. In contrast, public assessment refers to the assessment conducted as part of the assessment process in place for all schools. Within the context of the HKDSE, this means the public examinations conducted by the HKEAA. On balance, internal assessment should be more formative, whereas public assessment tends to be more summative. Nevertheless, this need not be seen as a simple dichotomy.

5.3 Assessment Objectives

The assessment objectives are closely aligned with the curriculum framework and the broad learning outcomes presented in earlier chapters.

The learning objectives to be assessed in ICT are listed below:

- 1. develop knowledge and understanding of the range and organisation of computer systems, and the interrelationships between hardware, software and data;
- 2. realise the social, ethical and legal issues pertaining to the use of ICT;
- 3. use a range of applications software effectively, ethically and with discrimination to support information processing and problem-solving;
- 4. demonstrate an understanding of methods for analysing problems, and planning and implementing solutions using ICT;

- 5. appreciate how information literacy and the sharing of knowledge using ICT influence decision-making and shape our society; and
- 6. develop responsible and positive attitudes towards the use of ICT.

The majority of the above assessment objectives are applicable to both internal and public assessment, while some may not be applicable to public assessment. Those objectives applicable to public assessment are listed in the Regulations and Assessment Frameworks published by the HKEAA.

5.4 Internal Assessment

This section presents the guiding principles that can be used as the basis for designing internal assessment and some common assessment practices for ICT for use in schools. Some of these principles are common to both internal and public assessment.

5.4.1 Guiding Principles

Internal assessment practices should be aligned with curriculum planning, teaching progression, student abilities and local school contexts. The information collected will help to motivate, promote and monitor student learning, and will also help teachers to find ways of promoting more effective learning and teaching.

(a) Alignment with the learning objectives

A range of assessment practices should be used to assess the achievement of different learning objectives for whole-person development. These include practical tasks, written tests, projects and oral questioning. The weighting given to different areas in assessment should be discussed and agreed among teachers. The assessment purposes and criteria should also be made known to students so that they have a full understanding of what is expected of them.

(b) Catering for the range of student ability

Assessment practices incorporating different levels of difficulty and diverse modes should be used to cater for students with different aptitudes and abilities. This helps to ensure that the more able students are challenged to develop their full potential and the less-able ones are encouraged to sustain their interest and succeed in learning.

(c) Tracking progress over time

As internal assessment should not be a one-off exercise, schools are encouraged to use practices that can track learning progress over time (e.g. portfolios). Assessment practices of this kind allow students to set their own incremental targets and manage their own pace of learning, which will have a positive impact on their commitment to learning.

(d) Timely and encouraging feedback

Teachers should provide timely and encouraging feedback through a variety of means, such as constructive verbal comments during classroom activities and written remarks on assignments. Such feedback helps students sustain their momentum in learning, and to identify their strengths and weaknesses.

(e) Making reference to the school's context

As learning is more meaningful when the content or process is linked to a setting which is familiar to students, schools are encouraged to design assessment tasks that make reference to the school's own context (e.g. its location, relationship with the community, and mission).

(f) Making reference to current progress in student learning

Internal assessment tasks should be designed with reference to students' current progress, as this helps to overcome obstacles that may have a cumulative negative impact on learning. Teachers should be mindful in particular of concepts and skills which form the basis for further development in learning.

(g) Feedback from peers and from the students themselves

In addition to giving feedback, teachers should also provide opportunities for peer assessment and self-assessment in student learning. The former enables students to learn among themselves, and the latter promotes reflective thinking which is vital for students' lifelong learning.

(h) Appropriate use of assessment information to provide feedback

Internal assessment provides a rich source of data for providing evidence-based feedback on learning in a formative manner.

5.4.2 Internal Assessment Practices

A range of assessment practices, such as practical tasks, written tests, projects and oral questioning, suited to ICT should be used to promote the attainment of the various learning outcomes. However, teachers should note that these practices should be an integral part of learning and teaching, not "add-on" activities.

Practical tasks

The acquisition of fundamental practical skills is essential for student understanding of some of the curriculum content. These tasks are standards-referenced (i.e. students' performance is matched against pre-set standards), and teachers can assess students' performance on them, and give feedback, as often as necessary.

Written tests

As in other subjects, written tests are the most common mode of assessment in ICT. To reflect the curriculum aims and learning targets, such tests should be geared towards assessing students' understanding of concepts, creativity and higher-order thinking skills rather than just factual recall – and the inclusion of open-ended questions can help in evaluating such higher-order skills. ICT teachers can easily find ready-to-use online written tests/quizzes in various web-based learning platforms, which have a large databank of question items and can give instant feedback to students. More sophisticated systems even have test items graded in level to cater for learners' differences in ability.

Projects

A project is any piece of extended work from which the constraints of lesson time have been largely removed. Asking students to carry out project work provides an opportunity for them to study a topic of interest in depth, and teachers may wish to draw the following steps in the process to students' attention:

- Clarifying the areas of interest
- Interpretation of the question
- Analysis of the case
- Designing a solution
- Implementation of the solution
- Testing and evaluation
- Documentation
- Presenting the product

Throughout the cycle, teachers should help students to acquire the essential practical ICT skills for completing the project. To enhance the validity and reliability of internal assessment, teachers may consider offering a range of project options to accommodate the full spectrum of students' aptitudes and abilities.

Oral questioning

Oral questioning need not be seen as a form of test to be used in the language subjects only. It can be helpful in other subjects also. It allows teachers to discuss matters in depth with able students, tease out the meaning of obscure statements, and find out the reasons for students' conclusions. Teachers are encouraged to try using oral assessment, as it can be a valuable supplement to conventional assessment methods.

Regardless of the assessment activities adopted, at the heart of effective formative assessment is *feedback* since this provides constructive advice to students on how they can improve their learning.

5.5 Public Assessment

5.5.1 Guiding Principles

Some principles guiding public assessment are outlined below for teachers' reference.

(a) Alignment with the curriculum

The outcomes that are assessed and examined through the HKDSE should be aligned with the aims, objectives and intended learning outcomes of the new senior secondary curriculum. To enhance the validity of public assessment, the assessment procedures should address the range of valued learning outcomes, and not just those that are assessable through external written examinations.

(b) Fairness, objectivity and reliability

Students should be assessed in ways that are fair and are not biased against particular groups of students. A characteristic of fair assessment is that it is objective and under the control of an independent examining authority that is impartial and open to public scrutiny. Fairness also implies that assessments provide a reliable measure of each student's performance in a given subject so that, if they were to be repeated, very similar results would be obtained.

(c) Inclusiveness

The assessments and examinations in the HKDSE need to accommodate the full spectrum of student aptitude and ability. In the Elective Part of ICT, there are three options, from which students choose two depending on their abilities, interests and needs.

(d) Standards-referencing

The reporting system is 'standard-referenced', i.e. student performance is matched against standards, which indicate what students have to know and be able to do to merit a certain level of performance.

(e) Informativeness

The HKDSE qualification and the associated assessment and examinations system provide useful information to all parties. Firstly, it provides feedback to students on their performance and to teachers and schools on the quality of the teaching provided. Secondly, it communicates to parents, tertiary institutions, employers and the public at large what it is that students know and are able to do, in terms of how their performance matches the standards. Thirdly, it facilitates selection decisions that are fair and defensible.

5.5.2 Assessment Design

The table below shows the assessment design of the subject with effect from the 2025 HKDSE Examination. The assessment design is subject to continual refinement in the light of feedback from live examinations. Full details are provided in the Regulations and Assessment Frameworks for the year of the examination and other supplementary documents, which are available on the HKEAA website (www.hkeaa.edu.hk/en/hkdse/assessment/assessment_framework/).

Component			Weighting	Duration
Public examination	Paper 1	Compulsory Part	55%	2 hours
	Paper 2	Elective Part (choose two options only) 2A Databases	25%	1 hour 30 minutes
		2B Web Application Development2C Algorithm and Programming		
School-based Assessment (SBA)			20%	

5.5.3 Public Examinations

In the public examination for the ICT curriculum, a standards-referenced approach will be adopted for grading and reporting student performance.

Different types of items are used to assess students' performance in a broad range of skills and abilities. The types of items include multiple-choice questions and structured data-response questions. Schools may refer to the live examination papers regarding the format of the examination and the standards at which the questions are pitched.

5.5.4 School-based Assessment (SBA)

In the context of public assessment, SBA refers to assessments administered in schools and marked by the student's own teachers. The primary rationale for SBA in ICT is to enhance the validity of the assessment by including the whole range of dimensions of learning in the curriculum: knowledge and understanding, generic skills and practical skills.

There are, however, some additional reasons for SBA in ICT. For example, it reduces dependence on the results of public examinations, which may not always provide the most reliable indication of the actual abilities of candidates. Assessments based on student performance over an extended period of time and developed by those who know the students best – their subject teachers – provides a more *reliable* assessment of each student.

Another reason for including SBA is to promote a *positive "backwash effect"* on students, teachers and school staff. Within ICT, SBA can serve to motivate students by requiring them to engage in meaningful activities; and for teachers, it can reinforce curriculum aims and good teaching practice, and provide structure and significance to an activity they are in any case involved in on a daily basis, namely assessing their own students.

With effect from the 2018 HKDSE Examination, in the SBA, students are required to complete two guided tasks focusing on 'Design and Implementation' and 'Testing and Evaluation' in the development of an information system. The context of the guided tasks is related to both the Compulsory Part and the Elective Part chosen by individual students. Teachers are encouraged to inform students of the assessment criteria/guidelines before they start the guided tasks, and to provide regular feedback to them on ways to improve their learning.

Thirty hours of curriculum time have been allocated for SBA. While teachers should give students advice and guidance on their work, it is essential that each piece of work is clearly that of individual students. Very often, skills for completing SBA can be integrated into daily learning and teaching activities without imposing much extra workload on students and teachers. The following example is intended to illustrate this point.

Example 1 - Project skills incorporated into lessons

Module: Computational Thinking and Programming

Topic: Algorithm Design

Knowledge/generic skills to be assessed:

- i) Outline the input and output requirements of a problem
- ii) Design and construct standard algorithms involving basic control structures

Activity description:

In a timed learning task, students are required to design an examination score calculator program to fulfil the following requirements.

It should:

- let students input their examination scores by subject
- assign a grade based on the score of each subject
- calculate the average examination score
- output the above results on screen.

Note

Upon completion of the task, students should document the solution for presentation to the class later. In solving the problem, students will go through the following steps, with teacher guidance:

- Problem identification
- Problem analysis
- Algorithm design
- Implementation
- Testing and debugging
- Documentation.

During the process, students are actually acquiring the essential project skills for completing their ICT coursework assessment, which include:

- Problem-solving skills
- Time-management skills
- Documentation skills
- Presentation skills.

It should be noted that SBA is not an "add-on" element in the curriculum. The modes of SBA above are normal in-class and out-of-class activities suggested in the curriculum. The requirement to implement the SBA has taken into consideration the wide range of student ability, and efforts have been made to avoid unduly increasing the workload of both teachers and students. Detailed information on the requirements and implementation of the SBA and samples of assessment tasks are provided to teachers by the HKEAA.

5.5.5 Standards and Reporting of Results

Standards-referenced reporting is adopted for the HKDSE. What this means is that candidates' levels of performance are reported with reference to a set of standards as defined by cut scores on the mark scale for a given subject. Standards referencing relates to the way in which results are reported and does not involve any changes in how teachers or examiners mark student work. The set of standards for a given subject can be represented diagrammatically as shown in Figure 5.1.

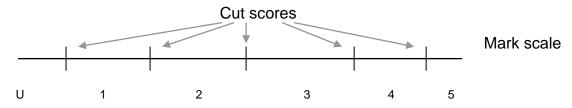


Figure 5.1 Defining levels of performance via cut scores on the mark scale for a given subject

Within the context of the HKDSE there are five cut scores, which are used to distinguish five levels of performance (1–5), with 5 being the highest. A performance below the cut score for Level 1 is labelled as 'Unclassified' (U).

For each of the five levels, a set of written descriptors has been developed to describe what the typical candidate performing at this level is able to do. The principle behind these descriptors is that they describe what typical candidates *can* do, not what they *cannot* do. In other words, they describe performance in positive rather than negative terms. These descriptors represent 'on-average' statements and may not apply precisely to individuals, whose performance within a subject may be variable and span two or more levels. Samples of students' work at various levels of attainment are provided to illustrate the standards expected of them. These samples, when used together with the level descriptors, will clarify the standards expected at the various levels of attainment.

In setting standards for the HKDSE, Levels 4 and 5 are set with reference to the standards achieved by students awarded grades A–D in the HKALE. It needs to be stressed, however, that the intention is that the standards will remain constant over time – not the percentages awarded different levels, as these are free to vary in line with variations in overall student performance. Referencing Levels 4 and 5 to the standards associated with the old grades A–D is important for ensuring a degree of continuity with past practice, for facilitating tertiary selection and for maintaining international recognition.

The overall level awarded to each candidate is made up of results in both the public examination and the SBA. SBA results for ICT are statistically moderated to adjust for differences among schools in marking standards, while preserving the rank ordering of

students as determined by the school.

To provide finer discrimination for selection purposes, the Level 5 candidates with the best performance have their results annotated with the symbols ** and the next top group with the symbol *. The HKDSE certificate itself records the Level awarded to each candidate.

Chapter 6 Learning and Teaching Resources

This chapter discusses the importance of flexible and effective use of learning and teaching resources, including textbooks, to enhance student learning. Schools need to select, adapt and, where appropriate, develop relevant resources to support student learning.

6.1 Purpose and Function of Learning and Teaching Resources

The purpose of learning and teaching resources is to provide a basis for students' learning experiences. They include not only textbooks, workbooks and audio-visual teaching aids produced by the EDB or other organisations but also web-based learning materials, computer software, the Internet, the media, libraries, resources in the natural environment, and people. All of these should be drawn upon to broaden students' learning experiences and meet their different learning needs. If used effectively, they will help them to: consolidate what they have learnt; extend and construct knowledge for themselves; and develop the learning strategies, generic skills, values and attitudes they need – and thus lay a solid foundation for lifelong learning.

School-based learning and teaching materials are also effective and need to cater for students' needs. Used with appropriate teaching strategies, textbooks and school-based materials can complement each other well to support the teaching and learning of ICT.

6.2 Guiding Principles

The basic considerations in the selection of learning and teaching resources, including textbooks, for ICT are as follows. They should:

- be in line with the curriculum aims and contain core elements of the curriculum;
- arouse students' interest and engage them actively in learning tasks;
- provide access to knowledge, as well as scaffolding, to help students progress in their learning;
- cater for students' individual differences by providing a variety of learning activities at different levels of difficulty;
- be well expressed, and present information and ideas accurately and effectively;
- support independent learning by complementing and extending what students have learnt in class; and
- support a variety of approaches and strategies such as inquiry, discussion, co-construction and reflection.

6.3 Types of Resources

This section considers how teachers can make use of textbooks, reference materials, the Internet and technology, and the community to bring about effective student learning of ICT.

6.3.1 Textbooks

Teachers still rely on textbooks as an important source of information to support their teaching. Textbooks will be recommended only for the Compulsory Part of the ICT curriculum. The recommended list will be available in early April 2022 for schools' information.

Despite the fast-changing nature of technologies, much of the knowledge and many of the fundamental principles of ICT can be suitably presented in textbooks. Teachers can advise students to adopt the following practices to use textbooks effectively. First, go through the required parts of the textbooks quickly to get an overview of the material, without making notes (as students are likely to take down too much information and simply copy without understanding); after the first reading, review the material and locate the main ideas and important points; then try to paraphrase the ideas and points in note form. By using this approach, students will become actively involved with the material and can arrange the information from textbooks in ways which aid their understanding and allow them to compare it with information from other sources. It will also help them to develop their skills in "Reading to Learn".

Teachers should not assume that the sequence of content presented in textbooks is necessarily the teaching sequence required for the ICT curriculum. They should structure and design teaching schemes according to their school situation, and their students' needs, interests and abilities

6.3.2 Reference Materials

As there will be no textbooks for the Elective Part of the ICT curriculum, and some of the information in textbooks may be too academic, lacking in real-life learning experiences, students will need to use other sources. Printed materials such as reference books, newspapers, journals, periodicals and magazines can provide a rich source of relevant information to supplement textbooks. By reading such materials, students can develop their reading and self-directed learning skills, and become more sensitive to recent trends and developments in the ICT field.

In today's information age, news comes from a wide range of sources that may conflict with each other. Students should therefore be reminded to examine these sources critically and evaluate them from various perspectives. Teachers should encourage their students to discuss issues related to ICT, so that they can gain experience in presenting their own views and responding to others, and in the process develop their communication skills.

Lists of useful reference books and websites for ICT can be found in the EDB TE KLA website.

6.3.3 The Internet and Technology

The massive increase in the quantity of information available today has led to new approaches to teaching and learning. Teachers can act as facilitators of learning by helping students to search for information and to work on it to turn it into personal knowledge.

The Internet and technology help learning by:

- providing audio-visual aids for understanding difficult concepts;
- providing access to information from a wide range of sources;
- allowing students to work at their own pace, including the use of specially designed software;
- promoting interaction between the students, resources and teachers;
- promoting collaboration between students and teachers; and
- facilitating the acquisition of information, the development of critical thinking, and knowledge-building.

The Internet serves as a good context for teachers to nurture in students proper attitudes and values related to various topics in the curriculum, including the ethical use of ICT, and copyright and privacy issues. The key to effective use of the Internet and technology in teaching is to maximise students' engagement, enhance the quality of interaction by providing timely feedback, and cater for learners' differences by allowing self-directed and self-paced learning. However, teachers should always caution their students to assess the accuracy of information obtained from the Internet.

Given the multi-faceted nature of the curriculum and the ever-advancing technologies, materials in print form cannot fully support the learning and teaching of the curriculum. Some Internet and technology resources which the EDB plans to develop for use by ICT teachers, or which are already available, are outlined below.

Web-based e-learning platform

Individuals with similar needs and interests are increasingly forming virtual communities through, for example, discussion forums, newsgroups and blogs. These communities are sources of a vast amount of information and knowledge, and provide participants with opportunities for real collaboration in learning. With the aim of promoting collaboration and co-construction of knowledge among ICT teachers, the EDB developed an e-learning platform to support the revised Advanced Supplementary Level Computer Applications and Advanced Level Computer Studies in 2005. The platform, which will be maintained to provide continuous support for the ICT curriculum, can provide very effective support to teachers and schools. With teachers' active participation, a resources database can be set up for different learning topics in the curriculum for convenient retrieval, and teachers can make use of the materials on the e-learning platform for teaching ICT. However, they are encouraged to modify them to suit their students' needs, upload them on the schools' Intranet, and make hard copies or allow students to download the materials for self-directed learning. Teachers are encouraged to share not just learning and teaching materials, but also their teaching experience, teaching sequences and any difficulties they have faced in teaching particular topics.

E-learning and teaching resources packages

As there will be no textbooks for the Elective Part of the ICT curriculum, a series of learning and teaching resources packages for specific topics in this Part (e.g. Web Programming and Applications in the *Web Application Development* option) will be developed by the EDB for use in schools before 2023. Teachers may like to use these packages with their students.

Glossary of computer terms

As discrepancies exist in some Chinese ICT terminology used in Hong Kong, China and nearby areas such as Taiwan and Singapore, the CDC has prepared a glossary of computer terms which can be downloaded from the EDB website. It provides Chinese translations of English terms and English translations of Chinese terms commonly used in teaching computer subjects in secondary schools. The glossary is particularly valuable for teachers since many useful references and resources for ICT on the Internet are in English. Teachers can use it to aid the translation process in schools where Chinese is the medium of instruction. The glossary will be reviewed periodically and updated as necessary.

6.3.4 Community Resources

A spirit of partnership is necessary among the many parties in the community who can contribute in different ways to helping our students learn effectively. Some examples of the specific roles they can play in relation to ICT are given below, but the list is by no means exhaustive.

Professional organisations

The Hong Kong Association for Computer Education (HKACE) (http://www.hkace.org.hk/) was founded in 1981, in response to the planning of a pilot scheme to introduce S4–5 Computer Studies as a subject in secondary schools by the then Education Department. The formation of the HKACE aimed to promote computer education in schools through collaboration. Its core members were actively involved in the design and revision of various ICT-related curricula. The HKACE has mounted various sharing activities to support ICT teachers, and has organised student competitions such as the HKOI to raise interest in learning the subject. The HKACE has established a professional membership system, with members classified according to their academic qualifications, professional development, experience and contributions to IT education in Hong Kong.

The Association of IT Leaders in Education (AiTLE) (http://www.aitle.org.hk/) is a local non-profitable educational association organised by a group of enthusiastic voluntary IT co-ordinators and IT-related people who are working mainly in primary or secondary schools. Its overall aim is to improve the quality of ICT education, and it does so by, for example: holding lectures, exhibitions, meetings, classes and conferences; sharing experience and resources in education; and supporting studies and development programmes. Guest speakers/consultants are frequently invited to conduct free seminars/workshops for ICT teachers. All IT-related teachers in local primary or secondary schools are eligible to apply for free Associate membership of AiTLE, and members can use the resources on its website freely.

Parents

Parental involvement in schools is important for the community and students. When parents are involved in their sons'/daughters' schools (e.g. in helping to choose curriculum materials), they feel more committed to their education, more responsible for encouraging them, and more supportive of the teaching staff. Parents should be encouraged to play a support or advisory role in curriculum development to provide a community perspective. In the context of ICT, schools can invite parents with a relevant background to, for instance: help and monitor students using IT facilities during and outside normal school hours; be consultants for school computer/ICT clubs; share their working experience of using ICT; and be a speaker at computer/ICT club activities.

Alumni

Schools should establish close links with alumni to draw on their resources and professional knowledge for improving schools' "hardware" and "software" and strengthen their sense of belonging to the school. Many alumni are likely to be involved in ICT-related fields, including education and ICT professions, and their knowledge and practical experience can be a valuable source of authentic daily-life examples for students.

Government bureaux and departments

Various government bureaux and departments, including the Hong Kong Police Force (HKPF) and the Television and Entertainment Licensing Authority (TELA), have been involved in public education on information security and the prevention of computer-related crime. The InfoSec website (http://www.infosec.gov.hk/) — co-developed by the HKPF, TELA and the Office of the Government Chief Information Officer — serves as a portal for the general public on these issues. The materials in this website are particularly useful for teaching the topic "Threats and Security on the Internet" in the compulsory module *Social Implications*.

The Intellectual Property Department website (http://www.ipd.gov.hk/) consists of materials to educate students to respect intellectual property rights and the proper use of works protected by copyright. There are interesting, interactive materials that are useful for students' independent study, and they are particularly relevant for the Intellectual Property topic in the compulsory module *Social Implications*.

Government-funded organisations

Hong Kong Education City (HKEdCity) is a large-scale project launched by the EDB, and funded by the government's Quality Education Fund (QEF). The website has been built collaboratively by the government and the education, social services, and business sectors to provide high-quality information. It collates education resources and provides them online for use by schools, teachers, students, parents and the general public, the resources can be found at the EDB One-stop Portal for Learning & Teaching Resources (http://www.hkedcity.net/edbosp/).

6.4 Flexible Use of Learning and Teaching Resources

Schools are encouraged to develop their own school-based learning and teaching resources according to the needs, interests and abilities of their students whenever appropriate and feasible. In developing school-based learning and teaching resources, members of the ICT panel should hold collaborative lesson-planning meetings. For example, teachers working at the same level can meet, say, once a term to plan/design a unit in the scheme of work and subsequently use the materials and activities developed with their classes. Also, peer observation of lessons, followed by discussion among the teachers, can improve the quality of learning and teaching materials.

School-based learning and teaching resources should be specially prepared for students who have difficulty in understanding particular topics, even after reading their textbooks. Also, as there will be no textbooks for the Elective Part of the ICT curriculum, teachers need to develop resources for the options they offer to students. They can refer to the resources developed by the EDB and customise them to provide suitable learning tasks for less able students. Also, to fulfil the potential of students gifted in ICT, extension activities should be provided in which they investigate topics of interest in depth outside the classroom (e.g. by compiling a different resource/reference list, or providing more Internet websites to promote a global perspective on topics in ICT).

6.5 Resource Management

Effective management of resources, including the use of computer rooms and other IT resources, is important for successful implementation of this curriculum. Schools should co-ordinate and maximise the use of computer rooms and/or the multi-media learning centres within and across all subjects. Also, IT resources such as hardware, software and network resources need to be managed and maintained systematically.

6.5.1 Developing a School-based Resource Bank

Good use should be made of schools' Intranets as teaching, learning and management tools. Teachers should be encouraged to upload materials there and classify them in a systematic way for effective retrieval by ICT teachers and students – for example, teachers may structure the hierarchy of resources with reference to the curriculum framework. By refining it regularly, the resource bank can become a comprehensive platform to support a variety of learning and teaching activities, including homework submission, discussion forums and collaborative project work.

6.5.2 Sharing Resources

A culture of sharing is the key to the success of knowledge management. Schools should make arrangements for:

- teachers and students to share learning and teaching resources through the Intranet or other means within the school; and
- ICT teachers to form professional development groups for the exchange of experience.

6.5.3 Accessing Resources

It is important for teachers to be fully aware of where to access relevant resources to support their teaching; and they must foster in themselves and in their students the habit of looking for relevant new resources, and update the school website/Intranet regularly. Students should be encouraged to read ICT-related news and magazines and share their findings with their peers in class.

6.5.4 Inventories of Computer Equipment

Teachers need to know what computer equipment is available for use in school. For this purpose, ICT panel chairpersons should maintain the following three inventory records:

- a hardware inventory of the number and location of the major items, such as personal computers, monitors, notebook computers, printers and other external peripherals;
- a software inventory of the software installed in each computer/server; and
- a license inventory, including the number of licenses for each piece of software the school possesses, together with the relevant license documents (such as the storage boxes of Microsoft full pack products and the whole-school license agreement).

Schools are advised to verify fully or randomly check the stocks of computer equipment at least once a year.

6.6 Funding

To assist schools in the implementation of senior secondary curriculum, the EDB will continue to provide them with additional funding and to allow greater flexibility in the use of resources to cater for their diverse needs. Schools are advised to refer to the relevant and latest circulars issued by the EDB from time to time.

(Blank Page)

An Elaborated Version of Example 3 in Chapter 4 - Integration of Generic Skills

Elective Part

Option: A Databases

Topic: b Relational Databases Concepts

Theme: Integration of generic skills

(Note: This example is an elaboration of Example 3 in Chapter 4, with the integration of creativity, critical thinking skills and problem-solving skills discussed here.)

Students are asked to create a simple relational database for a computerised library book reservation system for their schools. In this task, students investigate their schoolmates' needs and provide solutions for the relational database.

In the process of developing the solutions, students may interview their schoolmates, the library helpers and the librarian to collect information. After that, they filter the information and identify the attributes; and they also have to use their intuition/imagination to create some relevant attributes. Creativity is cultivated when students design a prototype of the database.

Students then analyse critically the relationship among all the attributes, and have to formulate the relational database to serve this purpose. They appraise the various aspects of the relational database against the design specifications. Students' critical thinking skills are nurtured through the whole process – from the conceptualising of initial ideas to the realisation of the final design.

Finally, students create a relational database for the book reservation system. In doing so, they have developed their problem-solving skills by gathering the necessary information, identifying the attributes and formulating the database.

An Elaborated Version of Example 7 in Chapter 4 - the Use of Multiple Teaching Strategies

Elective Part

Option: A Databases

Topic: c Database Design Methodology

Theme: Analyse simple scenarios in business, education or other fields and create

simple ER diagrams involving binary relationship only in designing a

database.

(Note: This example is an elaboration of Example 7 in Chapter 4, with the integrated use of enquiry, scaffolding and feedback discussed here.)

One or two weeks before the lesson, the teacher asks students to form pairs and start self-directed learning to investigate the data required in a school library system. Students need to think critically about the data involved in such a system. The teacher asks them to write down static data and dynamic data to be recorded when a book is borrowed or returned, then design and construct the database tables for a school library system.

The teacher asks three or four groups of students to present their findings, in which they need to state the assumptions they have made about the functions of a school library system, and explain the designs of their table structures. The teacher should offer hints to students if they are not able to identify the critical data required during this stage. By asking students to present their designs with explanation and allowing them to observe their peers doing the same, students learn how to make important and rational decisions on what information to convey and how to convey it. At this point, the teacher should give formal and timely feedback to students during lesson time, as this will help students to reflect on their thinking and build up their understanding of content knowledge.

In creating an ER diagram, the teacher may want to see if students can identify entities and their attributes; and, if not, he/she may suggest that they start by identifying entities only. If this fails, teacher needs to point out the entities (e.g. BOOK, READER) and ask students to name the attributes for the respective entities in turn (e.g. Title, Author, Publisher and ISBN for BOOK). After they have done so, the teacher may ask students to discuss the possible relationships between entities. The teacher should prompt students to the fact that different function requirements of a system may require a different database design. To make scaffolding successful, students should be given just enough support to enable them to carry out the task.

Programming Languages Used in Public Examination

The programming languages used in the public examination are shown as follows.

Cohort	2021/22 –	2022/23 -	2023/24 -	2024/25 -	2025/26 -
	2023/24	2024/25	2025/26	2026/27	2027/28 and
	or before				onward
Compulsory Part	Pascal	Pascal	Pascal	Pascal	Python
	Visual	Python	Python	Python	C++
Elective Option	Basic	C++	C++	C++	
C: Algorithm &	Java				
Programming	C				
Elective Option	SQL	SQL	SQL	SQL	SQL
A: Database					
Elective Option		Javascript	Javascript	Javascript	Javascript
B: Web		PHP	PHP	PHP	PHP
Application					
Development					
HKDSE Year	2024 or	2025	2026	2027	2028 and
	before				onward

We recommend students to use programming language to implement the learning elements of programming instead of learning Python, Pascal or C++. Schools should provide opportunities to foster students' programming learning, so that they can apply their knowledge and concept of algorithm when using a new programming language upon completion of the curriculum and become lifelong learners. Please refer to the topics and learning outcomes on pages 27-32 and 47-51 for reference. Teachers should aware the differences of the programming languages and make adaption when implementing the learning elements.

The programming languages used will be reviewed from time to time on a need basis.

References and Websites for Learning and Teaching

I. Curriculum Planning

- 1. Board of Studies N.S.W. (2009). *Information processes and technology, stage 6 syllabus*. Australia: New South Wales Government.
- 2. Ministry of Education. (2008). *The Ontario curriculum, grade 10 to 12, computer studies*. Canada: Ministry of Education.
- 3. Queensland Studies Authority. (2010). *Information processing & technology (IPT) senior syllabus (2010)*. Australia: Queensland Studies Authority.

II. Learning and Teaching

Reference Books

1. Kirkwood, M. (2000). Infusing higher-order thinking and learning to learn into content instruction: A case study of secondary computing studies in Scotland. Journal of Curriculum Studies, 32(4), 509 – 535.

Websites

- 1. Facione, P. (2013). *Critical thinking: What it is and why it counts*. Retrieved 12 August, 2015 from http://www.insightassessment.com/content/download/1176/7580/file/What%26why 2013.pdf.
- 2. Wegerif, R. (2002). *Literature review in thinking skills, technology and learning*. FutureLab. Retrieved 12 August, 2015 from http://archive.futurelab.org.uk/resources/publications-reports-articles/literature-reviews/Literature-Review394/.

III. Curriculum Content

A. The Compulsory Part

Reference Books

- 1. Bryant, R., and O'Hallaron, D. (2015). *Computer systems: a programmer's perspective (Third edition)*. USA: Prentice Hall.
- 2. Comer, D. (2014). *Computer networks and internets (Sixth edition)*. USA: Prentice Hall.

3. Gralla, P. (2006). How the internet works (Eighth edition). USA: Que.

Websites

- 1. Bynum, T. (2008). *Computer and Information Ethics*. Retrieved 12 August, 2015 from http://plato.stanford.edu/entries/ethics-computer/.
- 2. Moceyunas, A. (2002). *On-line privacy: the push and pull of self-regulation and law*. Retrieved 12 August, 2015 from http://www.moceyunas.com/html/privacy.html.

B. The Elective Option - Databases

Reference Books

- 1. Auer, D. and Kroenke, D. (2013). *Database processing (Thirteenth edition)*. USA: Prentice Hall.
- 2. Coronel, C, Morris, S. and Rob, P. (2012). *Database systems: Design, implementation and management (Tenth edition)*. USA: Course Technology.

Websites

- 1. Art Branch, Inc. (2004). *SQL tutorial Learn SQL*. Retrieved 12 August, 2015 from http://www.sql-tutorial.net.
- 2. Chapple, M. (2015). *Database normalization basics*. Retrieved 12 August, 2015 from http://databases.about.com/od/specificproducts/a/normalization.htm.

C. The Elective Option - Web Application Development

Reference Books

- 1. Nixon, R. (2018). Learning PHP, MySQL & JavaScript: With jQuery, CSS & HTML5 (Fifth edition). USA: O'Reilly Media.
- 2. Pascarello, E. (2004). *JavaScript: Your visual blueprint for building dynamic web pages (Second edition)*. USA: Wiley Publishing, Inc.
- 3. Robbins, J. (2018). Learning web design: A beginner's guide to HTML, CSS, JavaScript, and web graphics (Fifth edition). USA: O'Reilly Media.

Websites

- 1. Refsnes Data. (2015). *HTML tutorial*. w3schools. Retrieved 12 August, 2015 from http://www.w3schools.com/html/default.asp.
- 2. Reiter. R. (no date). *learn-php.org*. Retrieved 26 September, 2019 from

- https://www.learn-php.org/.
- 3. Reiter, R. (no date). *learn-js.org*. Retrieved 26 September, 2019 from https://www.learn-js.org/.

D. The Elective Option - Algorithm and Programming

Reference Books

- 1. Shaw, Z. (2014). Learn Python the Hard Way: A Very Simple Introduction to the Terrifyingly Beautiful World of Computers and Code (Third edition). USA: Addison-Wesley Professional.
- 2. Zak, D. (2015). *An Introduction to Programming with C++ (Eighth edition)*. USA: Cengage Learning.

Websites

- 1. Larson, Q. (no date). *freeCodeCamp*. Retrieved 26 September, 2019 from https://guide.freecodecamp.org/.
- 2. Reiter, R. (no date). *learnpython.org*. Retrieved 26 September, 2019 from https://www.learnpython.org/.
- 3. Saliba, V. J. (no date). *Pascal-Programming.info*. Retrieved 26 September, 2019 from http://www.pascal-programming.info/index.php.

Glossary

Term

Description

Applied Learning (ApL)

ApL is an integral part of the senior secondary curriculum. Students at all ability levels could take ApL courses as elective subjects. The design principles of ApL courses are the same as those of other school subjects, focusing on the development of knowledge, generic skills, values and attitudes. Through application and practice, ApL aims to provide learning experiences in professional and vocational contexts for students to understand fundamental theories and concepts, develop beginners' skill set and generic skills, and explore career aspirations and orientation for lifelong learning. A flexible combination of ApL courses with core subjects, elective subjects and Other Learning Experiences broadens students' learning experience and enhances diversification within the senior secondary curriculum for holistic learning.

Assessment Objectives

The outcomes of the curriculum to be assessed in the public assessment.

Co-construction

The approach of "learning and teaching as co-construction" is different from direct instruction and enquiry learning. Co-construction emphasises the learning community formed by both teachers and students in the learning process and the joint participation of both parties. This process contributes to the general building up of knowledge.

Core Subjects

Subjects recommended to all students to take at senior secondary level: Chinese Language, English Language, Mathematics and Citizenship and Social Development.

Curriculum and

A guide prepared by the CDC-HKEAA Committee. It comprises Assessment (C&A) Guide curriculum aims/objectives/contents and learning outcomes, and assessment guidelines.

Elective Subjects

They include a total of 20 senior secondary subjects, a wide range of Applied Learning courses and six Other Languages in the senior secondary curriculum from which students may choose to develop their interests and abilities. They open up a number of pathways for further study and careers.

Generic Skills

Introduced in 2001, the nine generic skills are refined in 2017. The refined generic skills include Communication Skills, IT Skills. Mathematical Skills. Self-management Skills. Self-learning Skills, Collaboration Skills, Critical Thinking Skills, Creativity and Problem Solving Skills. According to their nature, the generic skills are grouped under three categories: "basic skills", "thinking skills" and "personal and social skills",

Term

Description

and are refined to promote their integrative use, such as collaborative problem solving and holistic thinking.

Hong Kong Diploma of Secondary Education (HKDSE)

The HKDSE is the qualification awarded to students after completing the three-year senior secondary curriculum (implemented since 2009) and taking the public assessment.

Internal Assessment

This refers to the assessment activities that are conducted regularly in school to assess students' performance in learning. Internal assessment is an inseparable part of the learning and teaching process, and it aims to make learning more effective. With the information that internal assessment provides, teachers will be able to understand students' progress in learning, provide them with appropriate feedback and make any adjustments to the learning objectives and teaching strategies they deem necessary.

Key Learning Areas (KLA)

It is a way of organising the school curriculum around fundamental concepts of major knowledge domains. It aims at providing a broad, balanced and coherent curriculum for all students through engaging them in a variety of essential learning experiences. The Hong Kong school curriculum encompasses eight KLAs, i.e. Chinese Language Education (CLE), English Language Education (ELE), Mathematics Education (ME), Personal, Social and Humanities Education (PSHE), Science Education (SE), Technology Education (TE), Arts Education (AE) and Physical Education (PE).

Learner Diversity (LD)

It refers to the variations in learning ability and outcomes among students receiving the same instruction. Their differences may be due to divergence in abilities, motivation, interests, socio-economic backgrounds, etc. Teachers may differentiate their instruction and flexibly group the students to turn LD into new learning opportunities in the classroom.

Learning Community

It refers to a group of people who have shared values and goals, and work closely together to generate knowledge and create new ways of learning through active participation, collaboration and reflection. In the school context, a learning community may involve not only students and teachers, but also parents and other parties.

Learning Outcomes

Learning outcomes refer to what students are expected to master by the end of a particular stage of learning. They are developed based on the learning targets and objectives of the curriculum for the purpose of evaluating learning effectiveness. Learning outcomes also describe the levels of performance that students should attain after completing a particular key stage of learning.

Learning Targets and

Learning targets set out broadly the knowledge/concepts, skills,

Term Description

Learning Objectives values and attitudes that students need to learn and develop.

Learning objectives define specifically what students should know, value and be able to do in each strand of the KLA/subject in accordance with the broad targets at each key stage. They are to be used by teachers as a checklist for curriculum, lesson and

activity planning.

Level Descriptors A set of written descriptions that describes what the typical

candidates performing a certain level is able to do in public

assessments.

Public Assessment The associated assessment and examination system for the

HKDSE.

SBA Moderation The mechanism adopted by HKEAA to adjust SBA marks

submitted by schools to iron out possible differences across schools in marking standards and without affecting the rank order

determined by the school.

School-based Assessment SBA is administered in schools as part of the learning and (SBA) teaching process, with students being assessed by their subject

Mechanism

teaching process, with students being assessed by their subject teachers. Marks awarded will be counted towards students' results in the local public examinations conducted by the

HKEAA.

School-based curriculum Schools and teachers are encouraged to adapt the central

curriculum to develop their school-based curriculum to help their students achieve the subject targets and overall aims of education. Measures may include readjusting the learning targets, varying the organisation of contents, adding optional studies and adapting learning, teaching and assessment strategies. A school-based curriculum is therefore the outcome of a balance between official

recommendations and the autonomy of the schools and teachers.

Standards-referenced SRR is a reporting system adopted in the HKDSE Examination. Candidates' performance is reported in terms of levels of

performance matched against a set of standards.

Term

Description

(SLP)

Student Learning Profile SLP is the supplementary information built up by senior secondary students to reflect their learning experiences in life-wide learning and achievements, in addition to their academic performance in the HKDSE Examination. SLP includes the following:

- Academic performance in school
- Other Learning Experiences
- Awards/achievements gained outside school
- Student's self-account (e.g. learning experiences, career goal setting)

Information in SLP could be considered in students' application for further study and recruitment.

Values and Attitudes

Values and attitudes are generally referred to as one but carry different meanings.

Values indicate how one assigns different values to and affect his/her understanding and judgment of thing. Nurturing positive values in students enables them to understand and judge right from wrong, analyse and evaluate an event or an issue with positive values as the foundation, and have the courage to act according to the values for the well-being of the community, the nation and the world.

Attitudes are one's perception and position on things, which have a critical influence on his/her behaviour. Developing students' positive attitudes towards life helps them face the challenges and adversities of life with an optimistic and positive attitude, and treat people and things around with an appreciative and receptive mind.

References

- Alexander, R. (2006). *Towards dialogic teaching: Rethinking classroom talk (Third edition)*. York: Dislogos.
- Black, P., and William, D. (1998a). Assessment and classroom learning. *Assessment in Education*, 5 (1), 7-74.
- Black, P., and William, D. (1998b). Inside the black box: Raising standards through classroom assessment. *Phi Delta Kappan*, October, 139-148.
- Curriculum Development Council. (2001). Learning to learn The way forward in curriculum development. Hong Kong: The Printing Department, HKSAR Government.
- Curriculum Development Council. (2002). *Basic education curriculum guide (Primary 1 to Secondary 3)*. Hong Kong: The Printing Department, HKSAR Government.
- Curriculum Development Council. (2017). Secondary Education Curriculum Guide. Hong Kong.
- Curriculum Development Council. (2017). Technology education key learning area curriculum guide (Primary 1 to Secondary 6). Hong Kong.
- Education Department. (2000). *Information technology learning target: A guideline for schools to organize teaching and learning activities to develop our students' capability in using IT*. Hong Kong: The Printing Department, HKSAR Government.
- Education and Manpower Bureau. (2005). The new academic structure for senior secondary education and higher education Action plan for investing in the future of Hong Kong. Hong Kong: The Government Logistics Department, HKSAR Government.
- Hong Kong Examinations and Assessment Authority. (2001). *Hong Kong Advanced Supplementary Level Computer Applications examination paper*. Hong Kong: The Printing Department, HKSAR Government.
- Hong Kong Examinations and Assessment Authority. (2004). *Hong Kong Advanced Supplementary Level Computer Applications examination paper*. Hong Kong: The Government Logistics Department, HKSAR Government.
- Hong Kong Examinations and Assessment Authority. (2005). Hong Kong certificate of education Computer and Information Technology examination paper. Hong Kong: The Government Logistics Department, HKSAR Government.
- Stiggins, R. (2004). New assessment beliefs for a new school mission. *Phi Delta Kappan*, 86 (1), 22-27.
- Watkins, C. (2005). *Classrooms as learning communities. What is it for schools?* London and New York: Routledge.

(Blank Page)

(From December 2003 to September 2013)

Chairperson: Mr NG Hok-ling

Members: Dr CHAN Fun-ting

Mr CHEUNG Kin-sun, Jackson

Mr CHEUNG Wah-sang, Watson

Dr FU Wai-chee, Ada (until June 2007)

Dr LEE Kar-tin (until February 2006)

Ms LEE Man-yee, Anna (until May 2006)

Dr NG To-yee, Vincent Mr TANG King-chi

Mr WONG Kin-wai, Albert

Mr WONG Kwong-wai, Raymond

Mr WONG Wing-hong, Robert

Ms YING Evon

Dr YU Yuen-tak

Ex-officio Members: Mr LUI Kam-ming, Michael (EDB) (from March 2009)

Ms CHUNG Po-yuk, Ada (EDB) (from June 2008 to

February 2009)

Mr WU Man-wai David (EDB) (from December 2004

to May 2008)

Mr TANG Kin-hung (EDB) (until October 2004)

Mr NG Ka-ming, Jonathan (HKEAA)

Secretary: Mr LO Wing-kin, Jeff (EDB) (from July 2010)

Ms CHEUNG Wing-sze, Tammy (EDB) (from March 2010 to

June 2010)

Mr SO Koon-keung, Teddy (EDB) (from January 2006 to

February 2010)

Ms CHUNG Po-yuk, Ada (EDB) (from September to

December 2005)

Ms CHUNG Sau-sim, Jessica (EDB) (until August 2005)

(From September 2013 to August 2015)

Chairperson: Mr NG Hok-ling

Members: Mr CHEUNG Ka-chun

Mr CHUNG Wai-tung

Prof KONG Siu-cheung

Mr LEUNG Ming-kam

Dr NG To-yee, Vincent

Mr TANG Chin-to

Mr WONG Pak-yick

Dr YU Yuen-tak

Ex-officio Members: Mr LUI Kam-ming, Michael (EDB)

Mr NG Ka-ming, Jonathan (HKEAA)

Secretary: Mr POON Gong (EDB) (from April 2014)

Mr LO Wing-kin, Jeff (EDB) (until March 2014)

(From September 2015 to August 2017)

Chairperson: Mr CHEUNG Ka-chun

Members: Mr CHAN Siu-keung

Dr CHUI Chun-kit

Dr CHUNG Fu-lai

Mr CHUNG Wai-tung

Prof KONG Siu-cheung

Mr LEUNG Ming-kam

Mr TANG Chin-to

Mr WONG Pak-yick

Dr WONG Tsz-yeung

Ex-officio Members: Mr LUI Kam-ming, Michael (EDB)

Mr NG Ka-ming, Jonathan (HKEAA)

Secretary: Mr LIU Ying-shun (EDB) (from May 2016)

Mr POON Gong (EDB) (until April 2016)

(From September 2017 to August 2019)

Chairperson: Mr CHEUNG Ka-chun

Members: Mr CHAN Siu-keung

Dr CHUI Chun-kit

Dr CHUNG Fu-lai

Mr CHUNG Wai-tung

Mr HSIA Ming-wai

Mr KAM Wai-ming

Prof KONG Siu-cheung

Mr LEUNG Yiu-tong

Ex-officio Members: Mr LUI Kam-ming, Michael (EDB)

Mr NG Ka-ming, Jonathan (HKEAA)

Secretary: Mr HO Shing-fat, Wilfred (EDB) (from October 2018)

Mr LIU Ying-shun (EDB) (until September 2018)

(From September 2019 to August 2021)

Chairperson: Mr KAM Wai-ming

Members: Mr CHAN Siu-keung

Mr CHU Ka-tim

Dr CHUI Chun-kit

Mr HSIA Ming-wai

Mr LAW Hing-man, Hudson

Mr LEUNG Pak-cheong

Mr LEUNG King-yuen, Eric

Mr NG Sum-sum, Sam

Dr POON Kin-man

Ex-officio Members: Mr LUI Kam-ming, Michael (EDB)

Mr NG Ka-ming, Jonathan (HKEAA)

Secretary: Ms NGAN Wing-ki, Vesta (EDB) (from September 2020)

Mr HO Shing-fat, Wilfred (EDB) (until August 2020)

(Blank Page)