Grant Schools

Provident Fund

Annual Report

2021

OTHER INFORMATION

Funds Section Education Bureau

Mr HEUNG Chi-yan, Bryan Senior Accounting Officer Room 1517, 15/F Wu Chung House 213 Queen's Road East Wanchai Hong Kong

Secretary

Ms CHENG Kit-yee, Ivy Education Officer School Administration Division Education Bureau 5/F, East Wing, Central Government Offices 2 Tim Mei Avenue Tamar Hong Kong

Treasurer

Ms LEE Kwan, Vivian Assistant Director of Accounting Services The Treasury Room 2701, 27/F, Immigration Tower 7 Gloucester Road Wanchai Hong Kong

Auditor

Mr John CHU, JP Director of Audit 6th Floor, High Block Queensway Government Offices 66 Queensway Hong Kong

CONTENTS	PAGE
Foreword	1
Board of Control	4
Investment Sub-committee	7
Chairman's Report	9
Treasurer's Report	11
Number of Contributors (2012 – 2021)	17
Dividend Declared and Investment Return (2012 – 2021)	18
Net Assets (2012 – 2021)	19
Spread of Net Assets	20
Report of the Director of Audit	21
Balance Sheet	24
Income and Expenditure Account	25
Reserve Fund	26
Statement of Changes in Net Assets Available for Benefits	27
Statement of Cash Flows	28
Notes to the Financial Statements	29

FOREWORD

The Fund

The Grant Schools Provident Fund (The Fund) is governed by the Grant Schools Provident Fund Rules made under section 85 of the Education Ordinance (Cap. 279). The Fund is a defined contribution retirement scheme established to provide for payments upon retirement, resignation, dismissal, termination of contract or death of contributors. Contributors refer to teachers in grant schools and also, with effect from 19 May 2000, teachers in Direct Subsidy Scheme (DSS) schools who contribute to the Fund.

Board of Control

The complete administration and control of the Fund, subject to the Fund Rules, is vested in the Board of Control, the composition of which is as follows:

Chairman :	nominated by the Grant Schools Council
Vice-chairman :	nominated by the Grant Schools Council out of the 8 additional members

Permanent Secretary for Education or his representative

Director of Accounting Services or his representative

Eight additional members :

- (a) 2 nominated jointly by contributors who are members of the staff of Roman Catholic boys schools in Hong Kong,
- (b) 2 nominated jointly by contributors who are members of the staff of Roman Catholic girls schools in Hong Kong,
- (c) 2 nominated jointly by contributors who are members of the staff of the Diocesan Boys' School, the Diocesan Girls' School, St. Paul's Co-educational College, St. Paul's College and St. Mark's School,
- (d) 1 nominated jointly by contributors who are members of the staff of Ying Wa College, Ying Wa Girls' School and the Methodist College, and
- (e) 1 nominated jointly by contributors who are members of the staff of St. Stephen's Girls' College and Heep Yunn School.

Meetings of the Board of Control

The Board of Control holds an annual general meeting to receive and consider the annual financial statements of the Fund and to declare the annual dividend for contributors. It also holds other meetings during the year as and when required. Five members form a quorum. All matters arising before any meeting of the Board of Control are determined by a majority of the members present and voting thereon.

Contributions and donations

Contributors' contributions and the matching donations from the Government and DSS schools are made monthly to the Fund according to the following scale as a percentage of a contributor's basic salary, including any approved allowance:

No. of years of continuous <u>contributory service</u>	Teacher's <u>contribution</u> %	Donations from the Government and <u>DSS schools</u> %
Less than 10	5	5
10 to less than 15 15 or more	5	10
	3	13

Benefits

Contributors are entitled to a lump sum payment when they cease to be contributors to the Fund. Subject to certain exceptions laid down in the Fund Rules, the amount of payment is determined as follows :

Length of contributory service	<u>Benefits</u>
10 years or more	All accumulated contributions and donations from the Government and DSS schools and dividends thereon.
5 years to less than 10 years	All accumulated contributions and dividends thereon and 10% of the donations from the Government and DSS schools and dividends thereon for each complete year of contributory service.
Less than 5 years	All accumulated contributions and dividends thereon.

Statement of provident fund account balance

Each contributor is provided by the Treasurer of the Fund with a statement of provident fund account in September and March each year. These statements show the balance standing to the credit of each contributor's account at the previous 31 August and 28 February (or 29 February as appropriate) respectively. The March statement

incorporates the latest annual dividend declared by the Board of Control for the year ended the previous 31 August. The supervisor of each school also maintains a provident fund account for each contributor in his school and these accounts are available for inspection by contributors.

Payments to outgoing contributors

Except for the peak months of August and September, payments of benefits to the outgoing contributors are made by the Fund within 23 working days from the date of receipt of the outgoing contributor's application by the Permanent Secretary for Education or the effective date of ceasing to be a teacher, whichever is later. Payments are made by the Fund within 28 working days for the two peak months. Both pledges are subject to the condition that the withdrawal application is correctly completed by the outgoing contributor.

Investment Management

The day-to-day management of the Fund is the responsibility of the Treasurer who is appointed by the Director of Accounting Services under rule 6(1) of the Grant Schools Provident Fund Rules. The investment functions are the responsibility of the Board of Control which formulates the investment strategies of the Fund within the investment framework approved by the Financial Secretary. All sum considered by the Board of Control to be surplus to the normal cash requirements of the Fund may at the direction of the Board of Control be invested by the Treasurer as well as external investment managers who are appointed by the Board of Control with the approval of the Financial Secretary.

An Investment Sub-committee is formed by the Board of Control and meets on a quarterly basis to:

- (a) review the investments made and to verify that they were made within the approved framework and strategy of the Fund;
- (b) interview investment managers regarding their performance and obtain their views on various financial markets; and
- (c) discuss and formulate investment strategies for recommendations to the Board of Control.

Accounts and audit

Apart from other duties described in the Fund Rules, the Treasurer maintains proper accounts and records of all transactions of the Fund and prepares the annual financial statements for audit by the Director of Audit. The audited financial statements together with the auditor's report are placed before the Board of Control at the annual general meeting.

GRANT SCHOOLS PROVIDENT FUND BOARD OF CONTROL



Back Row

(From Left to Right)

- 1. Ms CHOW Tze-sze, Cecilia
- 2. Ms WONG Yuen-fan
- 3. Mr NG Siu-wah, Jack
- 4. Mr LAW Kan-chung, Kenneth
- 5. Ms LEE Kam-ha, Melaine
- 6. Ms CHENG Kit-yee, Ivy

Front Row

- (From Left to Right)
- 1. Ms WONG Pui-yi, Emily
- 2. Mr TONG Wun-sing
- 3. Ms CHEUNG Susanna Sau-lan, JP
- 4. Ms LEE Kwan, Vivian (Treasurer)

Not in the picture

- 1. Ms LAM Yuen-fan, Fanny
- 2. Mr LEUNG Wai-kit, Ricky

GRANT SCHOOLS PROVIDENT FUND BOARD OF CONTROL

1.9.2020 - 31.8.2021

Chairman

Mr CHENG Kwun-kit, Allan	
--------------------------	--

Ying Wa College

Vice-Chairman

Mr TONG Wun-sing

La Salle College

Members

Mr AU Man-hin	Diocesan Girls' School
Ms LAM Yuen-fan, Fanny	Heep Yunn School
Ms LEE Kam-ha, Melaine	Maryknoll Convent School
Mr LEUNG Wai-kit, Ricky	St. Mark's School
Mr TSO Yan-chung, Mikel	St. Mary's Canossian College
Mr WAI Wing-yin, Eric	Wah Yan College, Kowloon
Ms WONG Pui-yi, Emily	Methodist College
Ms CHENG Kit-yee, Ivy	Representative of Permanent Secretary for Education and Secretary to the Board
Mr WONG Shing-hei, Charlix, JP	Director of Accounting Services

GRANT SCHOOLS PROVIDENT FUND BOARD OF CONTROL

From 1.9.2021

Chairman

Mr TONG Wun-sing

La Salle College

Vice-Chairman

Ms WONG Pui-yi, Emily

Methodist College

Members

Ms CHOW Tze-sze, Cecilia

Ms LAM Yuen-fan, Fanny

Mr LAW Kan-chung, Kenneth

Ms LEE Kam-ha, Melaine

Mr LEUNG Wai-kit, Ricky

Mr NG Siu-wah, Jack (From 23.9.2021)

Ms WONG Yuen-fan

Ms CHENG Kit-yee, Ivy

Mr WONG Shing-hei, Charlix, JP (Up to 13.10.2021)

Ms CHEUNG Susanna Sau-lan, JP (From 14.10.2021) Wah Yan College, Kowloon

Heep Yunn School

St. Francis' Canossian College

Maryknoll Convent School

St. Mark's School

Diocesan Girls' School

St. Joseph's College

Representative of Permanent Secretary for Education and Secretary to the Board

Director of Accounting Services

Director of Accounting Services

GRANT SCHOOLS PROVIDENT FUND INVESTMENT SUB-COMMITTEE

1.9.2020 - 31.8.2021

Chairman

Mr CHENG Kwun-kit, Allan

Ying Wa College

Members

Mr TONG Wun-sing	La Salle College
Mr TSO Yan-chung, Mikel	St. Mary's Canossian College
Ms WONG Pui-yi, Emily	Methodist College
Mr WONG Shing-hei, Charlix, JP	Director of Accounting Services

Treasurer

Mr NG Wai-man, Raymond

Assistant Director of Accounting Services

Secretary

Mr WONG Wilson Chun-ming

Treasury Accountant

GRANT SCHOOLS PROVIDENT FUND INVESTMENT SUB-COMMITTEE

From 1.9.2021

Chairman

Mr TONG Wun-sing

La Salle College

Members

Mr LAW Kan-chung, Kenneth

Ms WONG Pui-yi, Emily

Ms WONG Yuen-fan

Mr WONG Shing-hei, Charlix, JP (Up to 13.10.2021)

Ms CHEUNG Susanna Sau-lan, JP (From 14.10.2021)

St. Francis' Canossian College

Methodist College

St. Joseph's College

Director of Accounting Services

Director of Accounting Services

Treasurer

Mr NG Wai-man, Raymond (Up to 14.10.2021)

Ms LEE Kwan, Vivian (From 15.10.2021)

Secretary

Mr WONG Wilson Chun-ming

Assistant Director of Accounting Services

Assistant Director of Accounting Services

Treasury Accountant

CHAIRMAN'S REPORT

(Amounts expressed in millions of Hong Kong dollars, unless otherwise stated.)

Dividend

I am pleased to report that at the annual general meeting held on 10 February 2022, the Board of Control declared a guaranteed dividend of 5% for contributors for the year ended 31 August 2021.

Contributors' Account

During the year, 53 new contributors joined the Fund and 75 withdrew from it. These figures include 17 transfers in from and 11 transfers out to the Subsidized Schools Provident Fund. The total number of contributors decreased by 22 or 1.89% to 1,141. The balance of the contributors' account increased by HK\$34.2 million or 1.01% to HK\$3,404.2 million. The service profile of contributors who withdrew from the Fund during the year was as follows:

	<u>2021</u>	<u>2020</u>
Below 10 years	14%	24%
10 to 15 years	8%	6%
Above 15 years	78%	70%

Net Assets and Management Cost

As at 31 August 2021, the net assets of the Fund amounted to HK\$4,460.0 million. The cost of managing the Fund by way of supervision fee paid to Government, fees of investment managers, fees of custodians, investment transaction costs and other operating expenses was HK\$11.5 million – equivalent to 0.26% of the Fund's net assets.

Major Activities of the Board of Control

At the annual general meeting held on 20 January 2021, the Board of Control adopted the annual statement of accounts of the Fund and declared a dividend of 5% for the year ended 31 August 2020.

The Board of Control also approved the following matters during the year ended 31 August 2021:

- (a) the Fund's investment plan for the year; and
- (b) the Fund's supervision fee budget for the year.

Vote of Thanks

Mr CHENG Kwun-kit, Allan, Mr AU Man-hin, Mr TSO Yan-chung, Mikel and Mr WAI Wing-yin, Eric ceased to be members of the Board of Control at the end of the year. On behalf of the Board of Control, I thank them for their invaluable contributions to the work of the Board of Control in the past year.

Financial Highlights for the year ended 31 August 2021

		<u>2021</u>	<u>2020</u>	<u>Changes</u>
Contributors' Account	(a)	3,404.2	3,370.0	+1.01%
Net Assets	(b)	4,460.0	4,138.2	+7.78%
Management Cost (as a percentage of net assets)		11.5 (0.26%)	9.7 (0.23%)	
Reserve Level at year end (%)				
 before the year's dividend [(b)-(a)]/(a) above 		31.01 24.76	22.80	
 after the year's dividend 		24.70	16.94	
Investment Return for the year (%)		11.50	8.48	
Total Dividend Declared (%)		5.00	5.00	
Number of Contributors		1,141	1,163	-1.89%
Performance Indicator		<u>2021</u>	<u>2020</u>	
Proportion of cases of withdrawa paid within 23 working days fo October to July or 28 working days	r	100.00%	100.00%	

TONG Wun-sing Chairman Board of Control Grant Schools Provident Fund

10 February 2022

September

for peak months of August and

GRANT SCHOOLS PROVIDENT FUND

TREASURER'S REPORT FOR THE YEAR ENDED 31 AUGUST 2021

(Amounts expressed in millions of Hong Kong dollars, unless otherwise stated.)

1. FINANCIAL STATEMENTS

The financial statements of the Fund have been drawn up in accordance with accounting treatments stipulated in the Fund Rules and accounting principles generally accepted in Hong Kong.

2. FINANCIAL RESULTS

(i) Overall Surplus

The Fund recorded an overall surplus of HK\$455.9 million for the year as follows:

Operating surplus	57.1
Net realised and revaluation gains	398.8
Overall surplus	455.9

(ii) Investment Return

The overall surplus represented an investment return of 11.50% (2020: overall surplus of 8.48%) of the Fund for the year.

(iii) Asset Cover/Reserve Level - Before the year's dividend

The financial strength of a defined-contribution scheme is measured in terms of its asset cover (or reserve level), i.e. the adequacy of its assets to meet the benefits payable to scheme members.

The Fund's net assets covered its liability (represented by the year-end balance of the contributors' account before provision for the year's dividend) by 1.31 times, providing a reserve level of 31.01% as follows:

Net Assets	(a)	4,460.0	
Less: Contributors' Account (before the year's dividend)	(b)	3,404.2	
Reserve	(c)	1,055.8	
Asset Cover	(a)/(b)	1.31 times	(2020 : 1.23 times)
Reserve Level	(c)/(b)	31.01%	(2020:22.80%)

3. DIVIDEND CALCULATION FOR THE YEAR

The Board of Control has agreed to determine each year's annual dividend on the basis of the level of reserve held by the Fund at year end and the investment return actually achieved on the Fund's assets during the year by way of a dividend formula.

The dividend formula comprises two components:

 $\langle ------ (a) ------ \rangle \langle ------ (b) ------ \rangle$ (Reserve Level - 40%) ÷ (1 + 40%) + (Fund Return × Adjusted Reserve Level)

where Reserve Level refers to Pre-dividend Reserve Level and the total dividend is subject to a minimum of 5%.

- (a) provides for releasing the excess over the target Pre-dividend Reserve Level of 40%. This component will be zero if the Reserve Level is 40% or less.
- (b) provides for releasing a portion of investment return based on the Reserve Level. If the Reserve Level is 40% or less, then the Adjusted Reserve Level is simply the Reserve Level. If the Reserve Level is above 40%, then the Adjusted Reserve Level is 40%.

The dividend formula comes up with a dividend rate of 3.57%. Since the calculated annual dividend is below 5%, the dividend for this year shall be the guaranteed 5%. The dividend calculation has been audited by the Director of Audit.

4. DECLARATION OF THE GUARANTEED DIVIDEND AND TRANSFER FROM THE RESERVE FUND

I recommend that the Board of Control:

- (a) transfer a sum of HK\$113.6 million from the Reserve Fund to the Income and Expenditure Account in accordance with rule 11(3) of the Grant Schools Provident Fund Rules, and
- (b) declare a guaranteed dividend of HK\$170.8 million out of the Income and Expenditure Account which will be distributed as follows:
 - (i) a credit of 5% in respect of each contributor's account which is open for the entire financial year commencing 1 September 2020 as the guaranteed dividend in accordance with rule 12(1), and
 - (ii) a credit of pro rata dividend in respect of each contributor's account which is not open for the entire financial year commencing 1 September 2020 in accordance with rule 14.

The above appropriations have been incorporated in the financial statements.

5. ASSET COVER / RESERVE LEVEL - After the year's dividend

After provision for the total dividend of 5% for the year, the asset cover of the Fund stood at 1.25 times and the level of reserve at 24.76% as follows:

Net A	ssets	(a)	4,460.0	
Less:	Contributors' Account (after the year's dividend):	F		
	Contributors' Account		3,404.2	
	Provision for the year's dividend		170.8	
		(b)	3,575.0	
Reserv	ve	(c)	885.0	
Asset	Cover	(a)/(b)	1.25 times	(2020: 1.17 times)
Reserv	ve Level	(c)/(b)	24.76%	(2020: 16.94%)

6. INVESTMENT OBJECTIVE AND CRITERIA

The Fund's investment objective is to maximise the recurrent and capital returns on the Fund assets and at the same time observe the principle of prudence.

The Fund is governed by an investment framework approved by the Financial Secretary. The framework sets down broad limits for various classes of investment and defines the quality or credit rating of individual types of securities permitted for investment. All investment decisions of the Fund are made within this framework.

7. INVESTMENT RESPONSIBILITIES

Each year the Board of Control approves an annual investment plan consistent with the Fund's investment objective. The investment performance of the Fund is then monitored through the Investment Sub-committee which meets on a quarterly basis to review investment reports prepared by the Treasurer and to interview the Fund's external investment managers.

Investment of funds is the responsibilities of the Treasurer and the Fund's external investment managers. The Treasurer has the additional responsibility of providing investment guidelines to the investment managers and, with the assistance of the custodians, ensuring that their activities are in compliance with these guidelines.

8. INVESTMENTS

As at 31 August 2021, the Fund's investment portfolios amounted to HK\$4,446.4 million of which HK\$3,536.5 million or 79.54% was placed under the management of external investment managers. The distribution of the investments in proportion terms was as follows:

Investments	Managed by <u>Treasurer</u>	Managed by Investment <u>Managers</u>	Overall
<u>Invesiments</u>	<u>11eusurer</u> %	<u>managers</u> %	<u>0veran</u> %
Equity securities listed in Hong Kong	_	16.58	16.58
Debt securities denominated in Hong Kong dollar	_	10.66	10.66
Hong Kong dollar fixed deposits	18.90	_	18.90
Equity securities listed outside Hong Kong	_	35.96	35.96
Debt securities denominated in currencies other than Hong Kong dollar	_	15.27	15.27
Fixed deposits denominated in currencies other than Hong Kong dollar	1.56	_	1.56
Call deposits and balances with custodians denominated in currencies other than Hong Kong dollar	_	1.05	1.05
Derivative financial instruments			
- assets	_	0.03	0.03
- liabilities		(0.01)	(0.01)
	20.46	79.54	100.00

The Fund's external investment managers were as follows:

First Sentier Investors (Hong Kong) Limited

Schroder Investment Management (Hong Kong) Limited

State Street Global Advisors Asia Limited

Wellington Management Company LLP

The ten single largest securities holdings in the Fund's investment portfolios were:


<u>Equities</u>			
Alibaba Group Holding Limited			66.5
Tencent Holdings Limited			64.5
Apple Inc.			46.3
AIA Group Limited			46.1
Microsoft Corporation			44.3
HSBC Holdings plc			42.1
Meituan			31.7
Amazon.com, Inc.			29.9
Hong Kong Exchanges and Clearing Limited			29.7
Debt Securities			
United States Treasury	2.500%	15/05/2024	24.2

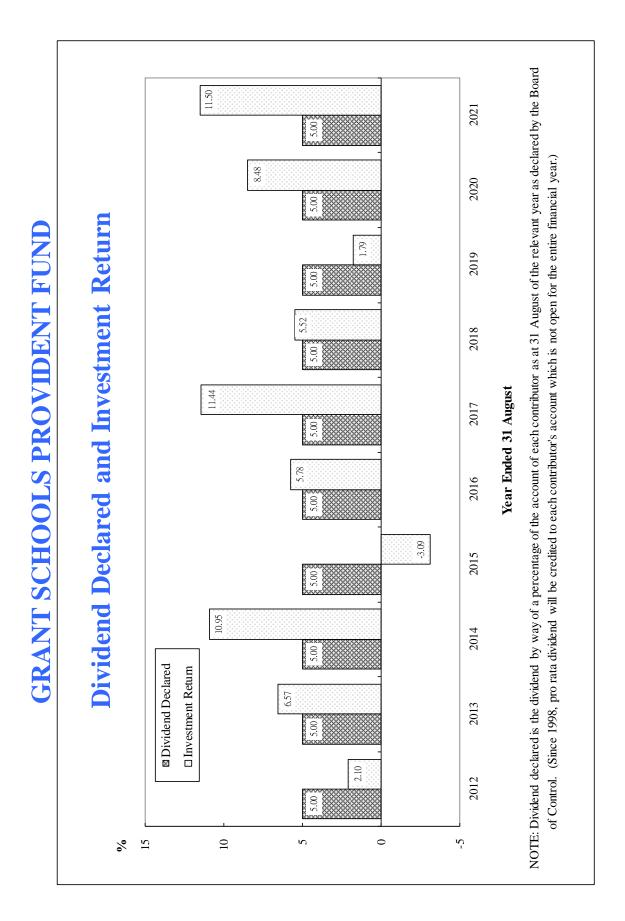
9. AUDITED FINANCIAL STATEMENTS

The financial statements of the Fund for the year ended 31 August 2021 have been audited by the Director of Audit. The audited financial statements together with the auditor's report will be placed before the Board of Control at the annual general meeting to be held on 10 February 2022.

> LEE Kwan, Vivian Treasurer Grant Schools Provident Fund

13 January 2022

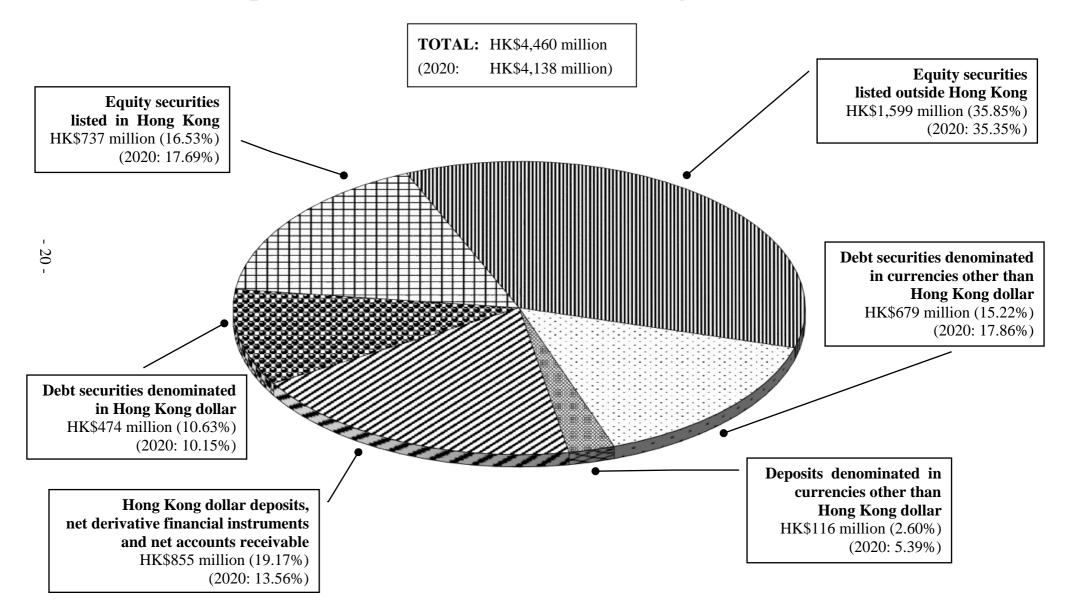






GRANT SCHOOLS PROVIDENT FUND

GRANT SCHOOLS PROVIDENT FUND Spread of Net Assets as at 31 August 2021



Report of the Director of Audit



Independent Auditor's Report To the Board of Control, Grant Schools Provident Fund

Opinion

I certify that I have audited the financial statements of the Grant Schools Provident Fund set out on pages 24 to 48, which comprise the balance sheet as at 31 August 2021, and the income and expenditure account, reserve fund, statement of changes in net assets available for benefits and statement of cash flows for the year then ended, and notes to the financial statements, including a summary of significant accounting policies.

In my opinion, the financial statements of the Grant Schools Provident Fund are prepared, in all material respects, in accordance with rule 15(1) of the Grant Schools Provident Fund Rules made under section 85 of the Education Ordinance (Cap. 279) and the accounting policies set out in note 2 to the financial statements.

Basis for opinion

I conducted my audit in accordance with rule 15(2) of the Grant Schools Provident Fund Rules and the Audit Commission auditing standards. My responsibilities under those standards are further described in the *Auditor's responsibilities for the audit of the financial statements* section of my report. I am independent of the Grant Schools Provident Fund in accordance with those standards, and I have fulfilled my other ethical responsibilities in accordance with those standards. I believe that the audit evidence I have obtained is sufficient and appropriate to provide a basis for my opinion.

Responsibilities of the Treasurer, Grant Schools Provident Fund for the financial statements

The Treasurer, Grant Schools Provident Fund is responsible for the preparation of the financial statements in accordance with rule 15(1) of the Grant Schools Provident Fund Rules and the accounting policies set out in note 2 to the financial statements, and for such internal control as the Treasurer, Grant Schools Provident Fund determines is necessary to enable the preparation of financial statements that are free from material misstatement, whether due to fraud or error.

In preparing the financial statements, the Treasurer, Grant Schools Provident Fund is responsible for assessing in conjunction with the Board of Control, Grant Schools Provident Fund the ability of the Grant Schools Provident Fund to continue as a going concern, disclosing, as applicable, matters related to going concern and using the going concern basis of accounting.

Auditor's responsibilities for the audit of the financial statements

My objectives are to obtain reasonable assurance about whether the financial statements as a whole are free from material misstatement, whether due to fraud or error, and to issue an auditor's report that includes my opinion. Reasonable assurance is a high level of assurance, but is not a guarantee that an audit conducted in accordance with the Audit Commission auditing standards will always detect a material misstatement when it exists. Misstatements can arise from fraud or error and are considered material if, individually or in the aggregate, they could reasonably be expected to influence the economic decisions of users taken on the basis of these financial statements.

As part of an audit in accordance with the Audit Commission auditing standards, I exercise professional judgment and maintain professional skepticism throughout the audit. I also:

- identify and assess the risks of material misstatement of the financial statements, whether due to fraud or error, design and perform audit procedures responsive to those risks, and obtain audit evidence that is sufficient and appropriate to provide a basis for my opinion. The risk of not detecting a material misstatement resulting from fraud is higher than for one resulting from error, as fraud may involve collusion, forgery, intentional omissions, misrepresentations, or the override of internal control;
- obtain an understanding of internal control relevant to the audit in order to design audit procedures that are appropriate in the circumstances, but not for the purpose of expressing an opinion on the effectiveness of the Grant Schools Provident Fund's internal control;
- evaluate the appropriateness of accounting policies used and the reasonableness of accounting estimates and related disclosures made by the Treasurer, Grant Schools Provident Fund; and

— conclude on the appropriateness of the Treasurer, Grant Schools Provident Fund's use of the going concern basis of accounting and, based on the audit evidence obtained, whether a material uncertainty exists related to events or conditions that may cast significant doubt on the Grant Schools Provident Fund's ability to continue as a going concern. If I conclude that a material uncertainty exists, I am required to draw attention in my auditor's report to the related disclosures in the financial statements or, if such disclosures are inadequate, to modify my opinion. My conclusions are based on the audit evidence obtained up to the date of my auditor's report. However, future events or conditions may cause the Grant Schools Provident Fund to cease to continue as a going concern.

John Chu Director of Audit

13 January 2022

Audit Commission 6th Floor, High Block Queensway Government Offices 66 Queensway Hong Kong

GRANT SCHOOLS PROVIDENT FUND

BALANCE SHEET

AS AT 31 AUGUST 2021

(Expressed in thousands of Hong Kong dollars)

	Note	2021	2020
ASSETS			
Cash at banks		14,117	10,838
Investments:			
Deposits with banks and other			
financial institutions	3	956,560	775,250
Securities	4	3,489,295	3,354,355
Derivative financial instruments	5	1,185	958
Receivables and other assets	6	20,541	19,595
LIABILITIES			
Derivative financial instruments	5	(636)	(4,087)
Payables and other liabilities	7	(21,055)	(18,677)
NET ASSETS AVAILABLE FOR BENEFITS		4,460,007	4,138,232
Representing:			
Contributors' account	8	3,404,173	3,370,046
Reserve fund	9	885,070	599,494
Provision for guaranteed dividend	10	170,764	168,692
		4,460,007	4,138,232

The notes on pages 29 to 48 form part of these financial statements.

LEE Kwan, Vivian Treasurer TONG Wun-sing Chairman Board of Control

Grant Schools Provident Fund 13 January 2022

GRANT SCHOOLS PROVIDENT FUND INCOME AND EXPENDITURE ACCOUNT FOR THE YEAR ENDED 31 AUGUST 2021

(Expressed in thousands of Hong Kong dollars)

	Note	2021	2020
INCOME			
Interest income	11	24,023	37,645
Dividend income	12	44,603	45,628
		68,626	83,273
EXPENDITURE			
Supervision fee	13	(1,300)	(1,413)
Fees for investment managers		(5,299)	(4,553)
Fees for custodians		(3,416)	(2,931)
Investment transaction costs		(1,196)	(611)
Other operating expenses		(272)	(226)
		(11,483)	(9,734)
OPERATING SURPLUS FOR THE YEAR		57,143	73,539
PROPOSED APPROPRIATION FROM			
RESERVE FUND	15	113,621	95,153
PROVISION FOR GUARANTEED DIVIDEND	10	(170,764)	(168,692)
BALANCE AT THE END OF THE YEAR			

GRANT SCHOOLS PROVIDENT FUND RESERVE FUND

FOR THE YEAR ENDED 31 AUGUST 2021

(Expressed in thousands of Hong Kong dollars)

	Note	2021	2020
Donations and dividends transferred from contributors' account	14	415	654
Net realised and revaluation gains/(losses) on:			
- securities		395,933	250,596
- derivative financial instruments		3,009	(2,884)
 cash and deposits with banks and other financial institutions 		(167)	(2,530)
		398,775	245,182
Proposed appropriation to income and expenditure account	15	(113,621)	(95,153)
Dividends over-provided in previous year		7	
		285,576	150,683
Balance brought forward from previous year		599,494	448,811
BALANCE CARRIED FORWARD		885,070	599,494

GRANT SCHOOLS PROVIDENT FUND STATEMENT OF CHANGES IN NET ASSETS AVAILABLE FOR BENEFITS FOR THE YEAR ENDED 31 AUGUST 2021

(Expressed in thousands of Hong Kong dollars)

	Note	2021	2020
OPERATING SURPLUS FOR THE YEAR		57,143	73,539
Net realised and revaluation gains		398,775	245,182
Contributions from contributors	8	49,303	50,777
Donations from the Government and			
Direct Subsidy Scheme schools	8	121,598	126,495
Net transfers from			
Subsidized Schools Provident Fund	8	15,351	2,361
Withdrawals by ex-contributors	8	(320,395)	(196,818)
CHANGES IN NET ASSETS AVAILABLE			
FOR BENEFITS		321,775	301,536
NET ASSETS AVAILABLE FOR BENEFITS			
AT THE BEGINNING OF THE YEAR		4,138,232	3,836,696
NET ASSETS AVAILABLE FOR BENEFITS			
AT THE END OF THE YEAR		4,460,007	4,138,232

GRANT SCHOOLS PROVIDENT FUND STATEMENT OF CASH FLOWS FOR THE YEAR ENDED 31 AUGUST 2021

(Expressed in thousands of Hong Kong dollars)

	Note	2021	2020
Cash flows from operating activities			
Operating surplus for the year		57,143	73,539
Interest income	11	(24,023)	(37,645)
Dividend income	12	(44,603)	(45,628)
Net realised and revaluation gains		398,775	245,182
Increase in investments in securities		(134,940)	(265,110)
Decrease/(Increase) in investments in fixed deposits			
with original maturities beyond three months		47,034	(32,219)
Change in derivative financial instruments		(3,678)	2,790
Increase in receivables and other assets		(6,297)	(1,283)
Increase in payables and other liabilities		1,859	9,030
Elimination of foreign exchange differences in			
revaluation of cash and cash equivalents		(158)	29
Interest received		29,993	40,115
Dividends received		43,984	47,004
Net cash from operating activities		365,089	35,804
Cash flows from financing activities			
Contributions from contributors		49,303	50,777
Donations from the Government and			
Direct Subsidy Scheme schools		121,598	126,495
Net transfers from Subsidized Schools Provident Fund		15,351	2,361
Withdrawals by ex-contributors		(319,876)	(197,044)
Net cash used in financing activities		(133,624)	(17,411)
Net increase in cash and cash equivalents		231,465	18,393
Cash and cash equivalents at the beginning of the year		51,162	32,798
Effects of exchange rate changes on cash and cash			
equivalents		158	(29)
•			
Cash and cash equivalents at the end of the year	16	282,785	51,162

GRANT SCHOOLS PROVIDENT FUND NOTES TO THE FINANCIAL STATEMENTS (Amounts expressed in thousands of Hong Kong dollars, unless otherwise stated.)

1. LEGISLATION

The Grant Schools Provident Fund (the Fund) is a retirement scheme governed by the Grant Schools Provident Fund Rules (Fund Rules) made under section 85 of the Education Ordinance (Cap. 279).

2. SIGNIFICANT ACCOUNTING POLICIES

(a) Financial reporting framework

The Fund has adopted a financial reporting framework incorporating the requirements of the Fund Rules and applicable requirements of Hong Kong Financial Reporting Standards (HKFRSs), which is a collective term that includes all applicable individual HKFRSs, Hong Kong Accounting Standards and Interpretations issued by the Hong Kong Institute of Certified Public Accountants (HKICPA). A summary of the significant accounting policies adopted by the Fund is set out below.

The HKICPA has issued certain new or revised HKFRSs that are first effective or available for early adoption for the current accounting period of the Fund. Note 2(c) provides information on the changes, if any, in accounting policies resulting from initial application of these developments to the extent that they are relevant to the Fund for the current and prior accounting periods reflected in these financial statements.

(b) Basis of preparation of the financial statements

The measurement basis used in the preparation of the financial statements is historical cost except that equity and debt securities managed by the Fund's external investment managers (note 17(a)) and derivative financial instruments are measured at fair value as explained in the accounting policies set out in note 2(d).

The preparation of financial statements in conformity with the financial reporting framework (note 2(a)) requires management to make judgements, estimates and assumptions that affect the application of policies and the reported amounts of assets and liabilities, income and expenditure. The estimates and associated assumptions are based on experience and various other factors that are believed to be reasonable under the circumstances, the results of which form the basis for making judgements about the carrying values of assets and liabilities that are not readily apparent from other sources. Actual results may differ from these estimates.

The estimates and underlying assumptions are reviewed on an ongoing basis. Revisions to accounting estimates are recognised in the period in which the estimate is revised if the revision affects only that period, or in the period of the revision and future periods if the revision affects both current and future periods.

There are no critical accounting judgements involved in the application of the Fund's accounting policies. There are also no key assumptions concerning the future, and other key sources of estimation uncertainty at the reporting date, that have a significant risk of causing a material adjustment to the carrying amounts of assets and liabilities in the next year.

(c) Changes in accounting policies

The HKICPA has issued certain new or revised HKFRSs that are first effective for the current accounting period of the Fund. There have been no changes to the accounting policies applied in these financial statements for the years presented as a result of these developments.

The Fund has not applied any new standard or interpretation that is not yet effective for the current accounting period (note 19).

(d) Financial assets and financial liabilities

(i) Initial recognition and measurement

The Fund recognises financial assets and financial liabilities on the date it becomes a party to the contractual provisions of the instrument. Regular way purchases and sales of financial instruments are recognised on trade date, the date on which the Fund commits to purchase or sell the instruments.

At initial recognition, financial assets and financial liabilities are measured at fair value plus or minus, in the case of a financial asset or financial liability not subsequently measured at fair value, transaction costs that are directly attributable to the acquisition of the financial assets or the issue of the financial liabilities. Transaction costs of financial instruments subsequently measured at fair value are expensed immediately at initial recognition.

(ii) Basis of recognition of gains or losses

The Fund has adopted the requirements of Fund Rule 11 to recognise revaluation gains or losses arising from changes in fair value and realised gains or losses on derecognition of financial instruments in the reserve fund (see note 2(d)(iii) and (v)). This is different from the accounting treatment required under HKFRS 9 where such gains or losses are recognised in the income and expenditure account.

(iii) Classification and subsequent measurement

Financial instruments measured at fair value

These comprise equity and debt securities managed by the Fund's external investment managers (note 17(a)), and derivative financial instruments. They are subsequently measured at fair value. In accordance with Fund Rules 11(1)(a)(iv) and 11(1)(b)(iii), changes in the fair value are recognised as revaluation gains or losses in the reserve fund in the period in which they arise.

Derivative financial instruments used by the Fund to manage its risks associated with foreign currency fluctuations do not qualify for hedge accounting. They are presented as assets when the fair value is positive and as liabilities when the fair value is negative.

Financial assets measured at amortised cost

These comprise cash at banks, deposits with banks and other financial institutions, debt securities measured at amortised cost, and receivables and other assets. They are held for the collection of contractual cash flows which represent solely payments of principal and interest. They are subsequently measured at amortised cost using the effective interest method. The measurement of loss allowances for these financial assets is based on the expected credit loss model as described in note 2(d)(vii).

The effective interest method is a method of calculating the amortised cost of a financial asset or a financial liability and of allocating and recognising the interest income or interest expense over the relevant period. The effective interest rate is the rate that exactly discounts estimated future cash receipts or payments through the expected life of the financial asset or financial liability to the gross carrying amount of the financial asset or to the amortised cost of the financial liability. When calculating the effective interest rate, the Fund estimates cash flows by considering all contractual terms of the financial instrument but does not consider the expected credit losses. The calculation includes all fees received or paid between parties to the contract that are an integral part of the effective interest rate, transaction costs and all other premiums or discounts.

Financial liabilities measured at amortised cost

These comprise payables and other liabilities. They are subsequently measured at amortised cost using the effective interest method.

The Fund reclassifies a financial asset when and only when it changes its business model for managing the assets. A financial liability is not reclassified.

(iv) Fair value measurement principles

The Fund measures equity and debt securities managed by the Fund's external investment managers (note 17(a)) and derivative financial instruments at fair value at each reporting date. Fair value is the price that would be received to sell an asset or paid to transfer a liability in an orderly transaction between market participants at the measurement date. The fair value measurement is based on the presumption that the transaction to sell the asset or transfer the liability takes place either (a) in the principal market for the asset or liability, or (b) in the asset or liability; and the Fund has access to these markets at the measurement date.

The fair value of an asset or a liability is measured with those assumptions that market participants would use when pricing the asset or liability, assuming that market participants act in their best economic interest.

The Fund uses valuation techniques that are appropriate in the circumstances and for which sufficient data are available to measure fair value, maximising the use of relevant observable inputs and minimising the use of unobservable inputs. The Fund measures fair values using the following fair value hierarchy that reflects the significance of inputs used in making the measurements:

- Level 1 fair values are quoted prices (unadjusted) in active markets for identical assets or liabilities;
- Level 2 fair values are determined with inputs other than quoted prices included in Level 1 that are observable for the asset or liability, either directly (i.e. as prices) or indirectly (i.e. derived from prices); and
- Level 3 fair values of financial instruments are determined with inputs that are not based on observable market data (unobservable inputs).

For assets and liabilities that are recognised in the financial statements on a recurring basis, the Fund determines whether transfers between levels in the hierarchy should be reflected in the financial statements by re-assessing categorisation (based on the level of input that is most significant and relevant to the fair value measurement as a whole) at the reporting date.

(v) Derecognition

A financial asset is derecognised when the contractual rights to receive the cash flows from the financial asset expire, or where the financial asset together with substantially all the risks and rewards of ownership have been transferred.

A financial liability is derecognised when the obligation specified in the contract is discharged, cancelled or when it expires.

Realised gains and losses are recognised in the reserve fund on derecognition in accordance with Fund Rules 11(1)(a)(i) and 11(1)(b)(i).

(vi) Offsetting

Financial assets and financial liabilities are offset and the net amount is reported in the balance sheet where there is a legally enforceable right to offset the recognised amounts and there is an intention to settle on a net basis, or realise the assets and settle the liabilities simultaneously.

(vii) Impairment of financial assets

For financial assets measured at amortised cost, the Fund measures the expected credit losses to determine the loss allowance required to be recognised. Financial assets measured at fair value are not subject to the expected credit loss assessment.

Expected credit losses are a probability-weighted estimate of credit losses. They are based on the difference between the contractual cash flows due in accordance with the contract and the cash flows that the Fund expects to receive, discounted at the effective interest rate. They are measured on either of the following bases:

- 12-month expected credit losses (for financial instruments for which there has not been a significant increase in credit risk since initial recognition): these are losses that are expected to result from possible default events within the 12 months after the reporting date; and
- lifetime expected credit losses (for financial instruments for which there has been a significant increase in credit risk since initial recognition): these are losses that are expected to result from all possible default events over the expected life of the financial instruments.

In assessing whether the credit risk of a financial instrument has increased significantly since initial recognition, the Fund compares the risk of default occurring on the financial instrument assessed at the reporting date with that assessed at the date of initial recognition. In making this assessment, the Fund considers that a default event occurs when (i) the borrower is unlikely to pay its credit obligations to the Fund in full; or (ii) the financial asset is 90 days past due. The Fund considers both quantitative and qualitative information that is reasonable and supportable, including historical experience and forward-looking information that is available without undue cost or effort. A financial asset is written off when there is no reasonable expectation of recovering the contractual cash flows.

(e) Cash and cash equivalents

For the purpose of the statement of cash flows, cash and cash equivalents include cash at banks, deposits with banks and other financial institutions and short-term highly liquid investments that are readily convertible to known amounts of cash and subject to an insignificant risk of changes in value, having been within three months of maturity when placed or acquired.

(f) Contributions and donations

Contributions are received from contributors and donations are received from the Government and Direct Subsidy Scheme (DSS) schools. Contributions and donations are recognised on an accrual basis.

(g) Revenue recognition

(i) Interest income

Interest income is recognised in the income and expenditure account on an accrual basis, using the effective interest method.

(ii) Dividend income

Dividend income from equity securities is recognised in the income and expenditure account when the share price is quoted ex-dividend.

(h) Foreign currency translation

Foreign currency transactions during the year are translated into Hong Kong dollars using the spot exchange rates at the transaction dates. Monetary assets and liabilities denominated in foreign currencies are translated into Hong Kong dollars at the closing exchange rates at the reporting date. In accordance with Fund Rules 11(1)(a)(iv) and 11(1)(b)(iii), all foreign currency translation differences are recognised as revaluation gains or losses in the reserve fund in the period in which they arise.

3. DEPOSITS WITH BANKS AND OTHER FINANCIAL INSTITUTIONS

	2021	2020
Fixed deposits denominated in:		
 Hong Kong dollar 	840,410	552,410
- US dollar	69,452	182,516
Call deposits and balances with custodians denominated in currencies other than Hong Kong dollar:		25.464
– US dollar	44,266	35,464
 other currencies 	2,432	4,860
	956,560	775,250

4. SECURITIES

(a) Details

	2021	202
Financial assets measured at fair value		
Equity securities listed in Hong Kong	737,030	732,26
Equity securities listed outside Hong Kong	1,598,874	1,463,07
	2,335,904	2,195,33
Debt securities denominated in:		
 Hong Kong dollar 	474,194	419,90
- US dollar	322,840	337,46
 other currencies 	356,357	355,43
	1,153,391	1,112,80
Subtotal for financial assets measured at fair value	3,489,295	3,308,14
Debt securities measured at amortised cost		
Debt securities denominated in:		
— US dollar		46,21
	3,489,295	3,354,35

(b) Securities holdings exceeding 5% of the asset class as at 31 August

		2021		20	20
Issuer	Class	Fair value	% of class	Fair value	% of class
United States Treasury	Debt securities	160,517	13.92%	158,210	13.65%
Government of Japan	Debt securities	86,777	7.52%	87,022	7.51%
Government of the Hong Kong Special Administrative Region	Debt securities	64,674	5.61%	93.893	8.10%

5. DERIVATIVE FINANCIAL INSTRUMENTS

	2021		2	2020	
	Assets	Liabilities	Assets	Liabilities	
Forward currency					
contracts, at fair value	1,185	636	958	4,087	

All these forward currency contracts would mature within one year and had a total notional amount of HK\$1,655.7 million as at 31 August 2021 (2020: HK\$1,712.7 million). The notional amounts of these contracts indicate the volume of outstanding transactions and do not represent the amounts at risk.

6. RECEIVABLES AND OTHER ASSETS

	2021	2020
Proceeds receivable from investments sold	9,602	3,305
Interest and dividends receivable	10,939	16,290
	20,541	19,595

7. PAYABLES AND OTHER LIABILITIES

	2021	2020
Unsettled purchases of investments	17,129	15,328
Amount due to the Government of the Hong Kong Special Administrative Region	1,300	1,413
Fees for investment managers	1,322	1,225
Amount due to ex-contributors	519	
Fees for custodians	783	711
Other payables and accruals	2	
	21,055	18,677

All these liabilities are payable within one year.

8. CONTRIBUTORS' ACCOUNT

	2021			
	Contributions	Donations from the Government and DSS schools	Dividends	Total
Additions for the year	49,303	121,598	168,685	339,586
Net transfers from Subsidized Schools Provident Fund	2,719	6,147	6,485	15,351
Withdrawals by ex-contributors	(44,084)	(107,678)	(168,633)	(320,395)
Transfers to reserve fund in accordance with Fund Rule 11(1)(a)(ii) Net additions for the year	7,938	(357) 19,710	<u>(58)</u> 6,479	(415) 34,127
Balance brought forward from previous ye	ar <u>606,294</u>	1,338,245	1,425,507	3,370,046
Balance carried forward	614,232	1,357,955	1,431,986	3,404,173

	2020			
	Contributions	Donations from the Government and DSS schools	Dividends	Total
	Contributions	3010013	Dividendis	Total
Additions for the year	50,777	126,495	161,305	338,577
Net transfers from Subsidized Schools Provident Fund	607	929	825	2,361
Schools Provident Pund	007	929	825	2,301
Withdrawals by ex-contributors	(26,708)	(63,430)	(106,680)	(196,818)
Transfers to reserve fund in accordance				
with Fund Rule 11(1)(a)(ii)		(579)	(75)	(654)
Net additions for the year	24,676	63,415	55,375	143,466
Balance brought forward from previous yea	r <u>581,618</u>	1,274,830	1,370,132	3,226,580
Balance carried forward	606,294	1,338,245	1,425,507	3,370,046

Donations from DSS schools for the year amounted to HK\$32.2 million (2020: HK\$34.1 million).

An analysis of the withdrawals by ex-contributors is shown below:

	2021	2020
Retirement	214,719	117,783
Resignation	105,087	79,013
Death and ill health	_	_
Others (such as contract termination and schools ceasing to be grant schools or DSS schools)	589	22
	320,395	196,818

Vested contributors' benefits as at 31 August 2021 amounted to HK\$3,383.7 million (2020: HK\$3,353.1 million). This amount represents the sum which would be payable to contributors had all contributors left the Fund at that date.

9. **RESERVE FUND**

The reserve fund is maintained in accordance with Fund Rule 11.

10. PROVISION FOR GUARANTEED DIVIDEND

The amount represents the provision under Fund Rule 12 for the guaranteed dividend of 5% of the balance of the contributors' account which was open for the entire financial year ended 31 August 2021 and Fund Rule 14 for payment of pro rata dividends in respect of contributors' account which was not open for the entire financial year.

Fund Rule 12 provides that, where in any year the guaranteed dividend of 5% cannot be met by the Fund, the Financial Secretary may direct that an interest-free Government loan be paid to the Fund out of the general revenue to cover the balance of the guaranteed dividend which cannot be met. No such Government loan had been paid to the Fund for the year ended 31 August 2021 (2020: Nil) as the shortfall between the guaranteed dividend and the operating surplus was met by a transfer from the reserve fund (see note 15).

11. INTEREST INCOME

	2021	2020
Interest income from:		
Debt securities measured at fair value	18,482	20,667
Debt securities measured at amortised cost	244	1,939
Deposits denominated in:		
 Hong Kong dollar 	3,577	10,159
- US dollar	1,720	4,879
- other currencies		1
	5,297	15,039
	24,023	37,645

12. DIVIDEND INCOME

	2021	2020
Dividend income from equity securities listed:		
— in Hong Kong	16,597	16,188
 outside Hong Kong 	28,006	29,440
	44,603	45,628

13. SUPERVISION FEE

This represents the provision for the supervision fee for the year ended 31 August 2021 payable to the Government of the Hong Kong Special Administrative Region under Fund Rule 6(2) in respect of the costs incurred in administering the Fund.

14. DONATIONS AND DIVIDENDS TRANSFERRED FROM CONTRIBUTORS' ACCOUNT

Under Fund Rule 13, whenever a contributor with less than 10 years continuous contributory service ceases to be employed as a teacher in a grant school or DSS school (as the case may be), his account shall be closed and the payment due to him shall include a percentage of all Government donations and DSS school donations (if any) and all dividends that have been declared on such donations. Donations and dividends not payable to him are transferred to the reserve fund in accordance with Fund Rule 11(1)(a)(ii).

15. PROPOSED APPROPRIATION FROM RESERVE FUND / TO INCOME AND EXPENDITURE ACCOUNT

In accordance with Fund Rule 11(3) and subject to the approval of the Board of Control, it is proposed to transfer a sum of HK\$113.6 million (2020: HK\$95.2 million) from the reserve fund to the income and expenditure account. The transfer is to cover the shortfall of the operating surplus in meeting the provision of the 5% guaranteed dividend of HK\$170.8 million (2020: HK\$168.7 million).

16. ANALYSIS OF CASH AND CASH EQUIVALENTS

	2021	2020
Fixed deposits with original maturities within three months	221,970	_
Cash at banks and call deposits and balances with custodians	60,815	51,162
TOTAL	282,785	51,162
Reconciliation with the balance sheet:		
Amounts shown in the balance sheet		
Cash at banks	14,117	10,838
Deposits with banks and other financial institutions	956,560	775,250
	970,677	786,088
Less: Amounts with original maturities beyond three months	(687,892)	(734,926)
Cash and cash equivalents in the statement of cash flows	282,785	51,162

17. FINANCIAL RISK MANAGEMENT

(a) Investment management and control

The day-to-day management of the Fund is the responsibility of the Treasurer who is appointed by the Director of Accounting Services under Fund Rule 6(1). The investment functions are the responsibility of the Board of Control which formulates the investment strategies of the Fund within the investment framework approved by the Financial Secretary. All sums considered by the Board of Control to be surplus to the normal cash requirements of the Fund may at the direction of the Board of Control be invested by the Treasurer as well as external investment managers who are appointed by the Board of Control with the approval of the Financial Secretary.

The Fund's investment objective is to maximise the recurrent and capital returns on the Fund assets and at the same time observe the principle of prudence.

Each year the Board of Control approves an annual investment plan consistent with the Fund's investment objective. The investment performance of the Fund is then monitored through the Investment Sub-committee which meets on a quarterly basis to review investment reports prepared by the Treasurer and to interview the Fund's external investment managers.

The investment management and control of the Fund are set out in a documented risk management and investment strategy and reviewed on a regular basis by the Board of Control.

(b) Market risk

Market risk is the risk that changes in market variables such as equity prices, interest rates and currency exchange rates may affect the fair value or cash flows of a financial instrument.

(i) Equity price risk

Equity price risk is the risk of loss arising from changes in equity prices. The Fund's investments in equity securities are subject to the equity price risk inherent in all equity securities i.e. the value of holdings may fall as well as rise. As at 31 August 2021, the equity securities were included in securities as shown in note 4. The risk is primarily addressed through diversification of investment portfolio in accordance with a documented risk management and investment strategy, and the Fund monitors the risk on a continuous basis.

It was estimated that, as at 31 August 2021, a 10% increase/decrease in the market bid prices of the equity securities, with all other variables held constant, would increase/decrease the net realised and revaluation gains recognised in the reserve fund for the year by HK\$233.6 million (2020: HK\$219.5 million).

(ii) Interest rate risk

Interest rate risk refers to the risk of loss arising from changes in market interest rates. This can be further classified into fair value interest rate risk and cash flow interest rate risk.

Fair value interest rate risk is the risk that the fair value of a financial instrument will fluctuate because of changes in market interest rates. Since a substantial portion of the Fund's debt securities and all of its deposits with banks and other financial institutions bear interest at fixed rates, their fair values will fall when market interest rates increase. Investments in debt securities are made in accordance with a documented risk management and investment strategy, and the Fund monitors the fair value interest rate risk on a continuous basis.

It was estimated that, as at 31 August 2021 a 100 basis points increase/decrease in interest rates, with all other variables held constant, would decrease/increase the net realised and revaluation gains recognised in the reserve fund for the year by HK\$68.1 million (2020: HK\$64.4 million). As regards debt securities measured at amortised cost, and deposits with banks and other financial institutions, since they are all stated at amortised cost, their carrying amounts will not be affected by changes in market interest rates.

Cash flow interest rate risk is the risk that future cash flows of a financial instrument will fluctuate because of changes in market interest rates. The Fund does not have a significant exposure to cash flow interest rate risk because only a small portion of its debt securities bear interest at rates determined by reference to market interest rates.

(iii) Currency risk

Currency risk is the risk that the fair value or future cash flows of a financial instrument will fluctuate due to changes in currency exchange rates. The Fund's investments denominated in foreign currencies are exposed to currency risk. The Fund only makes investments denominated in Hong Kong dollar, US dollar and currencies of countries whose foreign currency long-term debt has a high credit rating. The Fund's exposure to currency risk is handled in accordance with a documented risk management and investment strategy, and the Fund monitors the risk on a continuous basis.

The net exposure to each currency at the reporting date arising from recognised assets and liabilities after taking into account the effect of forward currency contracts is shown below:

	2021	2020
Hong Kong dollar	2,412,748	2,067,873
US dollar	1,283,768	1,340,276
Euro	278,728	242,045
Japanese yen	185,149	204,839
Pound sterling	80,045	66,945
Others	219,569	216,254
	4,460,007	4,138,232

It was estimated that, as at 31 August 2021, with all other variables held constant:

- a 0.5% increase/decrease in the exchange rate of US dollar against Hong Kong dollar would increase/decrease the net realised and revaluation gains recognised in the reserve fund for the year by HK\$6.4 million (2020: HK\$6.7 million); and
- a 5% increase/decrease in the exchange rates of other currencies against Hong Kong dollar would increase/decrease the net realised and revaluation gains recognised in the reserve fund for the year by HK\$38.2 million (2020: HK\$36.5 million).

(c) Credit risk

Credit risk is the risk that an issuer or a counterparty will cause a financial loss to the Fund by failing to discharge an obligation. Cash at banks, deposits with banks and other financial institutions, debt securities, derivative financial instruments, and receivables and other assets are potentially subject to credit risk. The Fund selects issuer or counterparty with good credit standing, strong financial strength and sizeable capital. The Fund also limits the individual exposure, in accordance with a documented risk management and investment strategy, and monitors credit risk on a continuous basis. Hence, the Fund does not have significant exposures to or concentration of credit risk, and the credit risk of these financial assets is considered to be low.

While the financial assets measured at amortised cost are subject to the impairment requirements, the Fund has estimated that their expected credit losses are immaterial and considers that no loss allowance is required.

The maximum exposure to credit risk at the reporting date without taking account of collateral held or other credit enhancements, if any, is shown below:

	2021	2020
Cash at banks	14,117	10,838
Deposits with banks and other financial institutions	956,560	775,250
Debt securities	1,153,391	1,159,017
Derivative financial instruments	1,185	958
Receivables and other assets	20,541	19,595
	2,145,794	1,965,658

The credit quality of cash at banks, deposits with banks and other financial institutions and debt securities, analysed by the ratings designated by Moody's or their equivalents, at the reporting date is shown below:

Cash at banks and deposits with banks and other financial institutions, by credit rating	2021	2020
Aa1 to Aa3	267,191	147,998
A1 to A3	703,486	638,090
	970,677	786,088
Debt securities, by credit rating Aaa Aa1 to Aa3 A1 to A3 Baa1 to Baa3	306,573 320,772 474,615 51,431	274,905 342,707 487,222 54,183
	1,153,391	1,159,017

(d) Liquidity risk

Liquidity risk is the risk that the Fund will encounter difficulty in meeting obligations associated with financial liabilities. The Fund monitors the liquidity requirements on a continuous basis and maintains a level of short-term deposits and cash to pay withdrawals by ex-contributors as necessary. Hence the Fund does not have significant exposures to liquidity risk.

18. FAIR VALUES OF FINANCIAL INSTRUMENTS

The fair value of financial instruments classified under Level 1 is based on the quoted market prices of these financial instruments at the reporting date, without any deduction for estimated future selling costs.

In the absence of such quoted prices, the fair value of financial instruments classified under Level 2 is estimated using present value or other valuation techniques which maximise the use of observable data, using inputs based on market conditions existing at the reporting date.

(a) Financial instruments measured at fair value on a recurring basis

The carrying value of financial instruments measured at fair value at the reporting date according to the fair value hierarchy is shown below:

3,489,295 1,185 3,490,480 636
1,185 3,490,480
3,490,480
<u> </u>
636
636
Total
3,308,140
958
3,309,098
-

As at 31 August 2021

(b) Financial instruments not measured at fair value on a recurring basis

All other financial instruments are stated in the balance sheet at amounts equal to or not materially different from their fair values.

19. POSSIBLE IMPACT OF AMENDMENTS, NEW STANDARDS AND INTERPRETATIONS ISSUED BUT NOT YET EFFECTIVE FOR THE YEAR ENDED 31 AUGUST 2021

Up to the date of issue of the financial statements, the HKICPA has issued a number of amendments, new standards and interpretations which are not yet effective for the year ended 31 August 2021 and which have not been early adopted in the financial statements. The Fund is in the process of making an assessment of the expected impact of these amendments, new standards and interpretations in the period of initial application. So far, it has concluded that the adoption of them is unlikely to have a significant impact on the financial statements.